N. C. HOUSE OF REPRESENTATIVES APPROPRIATIONS COMMITTEE

REPORT ON THE CONTINUATION, EXPANSION AND CAPITAL BUDGETS

House Bill 200, Fourth Edition

THIS REPORT INCLUDES ALL AMENDMENTS ADOPTED THROUGH MAY 4, 2011.

May 4, 2011





Table of Contents

General Fund Availability Statement	1
Summary: General Fund Appropriations	2
Education	
Public Education	F 1
Community Colleges	F 7
UNC System	F 12
Education Special Funds	F 16
Health and Human Services	G 1
Natural and Economic Resources	
Agriculture and Consumer Services	H 1
Labor	H 6
Environment and Natural Resources	H 8
Clean Water Management Trust Fund	H 23
Commerce	H 24
Commerce – State Aid	H 29 H 32
NC Biotechnology Center	H 33
Rural Economic Development Center Wildlife Resources Commission	н 33 Н 34
Natural and Economic Resources Special Funds	H 35
Natural and Deonomic Resources Special Funds	11 33
Justice and Public Safety	
Judicial	I 1
Judicial – Indigent Defense	I 4
Justice Description of the state of the stat	I 5
Juvenile Justice and Delinquency Prevention	I 8
Correction Crima Control and Public Safety	I 12 I 19
Crime Control and Public Safety Justice and Public Safety Special Funds	I 23
sustice and ratific ballety opecial railias	123
General Government	
Administration	J 1
Auditor	J 8
Cultural Resources	J 10
Cultural Resources – Roanoke Island Commission	J 20
General Assembly	J 21
Governor Housing Finance Agency	J 23 J 25
Insurance Insurance	J 26
Insurance – Volunteer Safety Workers' Compensation Fund	J 28
Lieutenant Governor	J 29
Office of Administrative Hearings	J 30
Revenue	J 31
Secretary of State	J 35
State Board of Elections	J 38
State Budget and Management	J 40
State Budget and Management – Special Appropriations	J 42
State Controller	J 43
Treasurer	J 45
Treasurer – Retirement for Fire and Rescue Squad Workers	J 46
Transportation	
Highway Fund	K 1
Highway Trust Fund	K 10
Turnpike Authority	K 13

Reserves, Debt Service, and Adjustments	L 1
Capital	M 1
Information Technology Services	N 1


General Fund Availability Statement

	FY 2011-12	FY 2012-13
Unappropriated Balance Remaining		123,284,701
Ending Unreserved Fund Balance for FY 2009-10	236,902,394	0
Anticipated Reversions for FY 2010-11	537,740,799	0
Anticipated Overcollections from FY 2010-11	156,300,000	0
Repayment of Medicaid Receipts in FY 2010-11	(125,000,000)	0
Statutory Earmarks:	, , , ,	
Savings Reserve Account	(201,485,798)	0
Repairs and Renovations Reserve Account	(201,485,798)	0
Beginning Unreserved Fund Balance	402,971,597	123,284,701
Revenues Based on Existing Tax Structure	18,129,800,000	19,181,900,000
Non-tax Revenues		
Investment Income	59,400,000	76,700,000
Judicial Fees	217,800,000	217,800,000
Disproportionate Share	100,000,000	100,000,000
Insurance	71,400,000	73,500,000
Other Non-Tax Revenues	182,500,000	182,500,000
Highway Trust Fund/Use Tax Reimbursement Transfer	41,500,000	27,600,000
Highway Fund Transfer	20,230,000	24,080,000
Subtotal Non-tax Revenues	692,830,000	702,180,000
Total General Fund Availability	19,225,601,597	20,007,364,701
Adjustments to Availability: 2011 Session		
Loss of Estate Tax (nonrecurring)	(57,100,000)	(72,200,000)
Reserve for Finance Committee	(230,000,000)	(405,000,000)
Repeal Wildlife Resources Commission Sales Tax Earmark	22,970,000	23,920,000
Suspend Corporate Income Tax Earmark (Public School Construction)	72,110,000	74,750,000
Increase in Judicial Fees	57,319,466	57,319,466
Redirect Dispute Resolution Fee	(205,535)	(205,535)
Transfer from E-Commerce Reserve Fund	4,483,526	0
Divert Funds from Parks & Recreation Trust Fund	8,435,000	0
Divert Funds from Recreational/ Natural Heritage Trust Fund	8,000,000	0
Transfer from Commerce - Enterprise Fund	500,000	0
Transfer from Highway Fund for State Highway Patrol	193,527,300	190,394,000
Transfer from Mercury Prevention Pollution Fund	250,000	0
Divert Funds from Scrap Tire Disposal Account	2,268,989	0
Divert Funds from White Goods Management Account	1,951,465	0
Diversion of Golden LEAF Funds	67,563,760	67,563,760
Tobacco Master Settlement Agreement Funds	16,585,466	16,697,818
Department of Revenue - Accounts Receivable Program	15,000,000	15,000,000
Medicaid Disproportionate Share Receipts	15,000,000	15,000,000
Subtotal Adjustments to Availability: 2011 Session	198,659,437	(16,760,491)
Revised General Fund Availability	19,424,261,034	19,990,604,210
Less General Fund Appropriations	(19,300,976,333)	(19,505,292,343)
Unappropriated Balance Remaining	123,284,701	485,311,866



SUMMARY:

GENERAL FUND APPROPRIATIONS



2011 Legislative Session: Fiscal Year 2011-12

	Gov's Recommended		Legislative Adj	ustments		Revised
	Continuation	Recurring	Nonrecurring	Net	FTE	Appropriation
	Budget	Adjustments	Adjustments	Changes	Changes	2011-12
Education						
Community Colleges	1,102,475,214	(103,456,354)	(7,500,000)	(110,956,354)	(25.00)	991,518,860
Public Education	7,923,543,951	(622,587,068)	(136,464,826)	(759,051,894)	(85.00)	7,164,492,057
University System	2,887,492,464	(413,663,591)	(33,453,741)	(447,117,332)	309.80	2,440,375,132
Total Education	11,913,511,629	(1,139,707,013)	(177,418,567)	(1,317,125,580)	199.80	10,596,386,049
Health and Human Services						
Central Management and Support	70,229,335	(23,675,913)	5,599,390	(18,076,523)	(38.00)	52,152,812
Aging and Adult Services	37,419,667	(400,000)	0	(400,000)		37,019,667
Blind and Deaf / Hard of Hearing Services	8,389,110	(500,000)	0	(500,000)	(15.00)	7,889,110
Child Development	261,759,600	10,695,977	(6,352,644)	4,343,333		266,102,933
Health Service Regulation	17,925,590	0	(1,792,559)	(1,792,559)		16,133,031
Medical Assistance	3,314,539,538	(340,004,970)	(16,146,384)	(356,151,354)	(30.00)	2,958,388,184
Mental Health, Dev. Disabilities and Sub. Abuse	723,675,112	(13,332,315)	(45,000,000)	(58,332,315)	(7.00)	665,342,797
NC Health Choice	88,373,806	(8,921,489)	0	(8,921,489)		79,452,317
Public Health	161,930,589	(4,391,755)	0	(4,391,755)	(25.00)	157,538,834
Social Services	202,245,063	(17,167,995)	0	(17,167,995)	(2.00)	185,077,068
Vocational Rehabilitation	41,252,238	(2,058,522)	(2,067,928)	(4,126,450)	(5.00)	37,125,788
Total Health and Human Services	4,927,739,648	(399,756,982)	(65,760,125)	(465,517,107)	(122.00)	4,462,222,541
Justice and Public Safety						
Correction	1,421,644,768	(68,947,089)	(12,495,520)	(81,442,609)	(550.00)	1,340,202,159
Crime Control & Public Safety	34,175,427	188,453,584	0	188,453,584	2,236.75	222,629,011
Judicial Department	477,189,575	(40,665,028)	3,228,216	(37,436,812)	(289.00)	439,752,763
Judicial - Indigent Defense	122,770,246	(13,416,672)	0	(13,416,672)	(11.40)	109,353,574
Justice	89,670,944	(7,692,907)	(160,125)	(7,853,032)	(91.31)	81,817,912
Juvenile Justice & Delinquency Prevention	151,295,187	(19,294,208)	3,861,900	(15,432,308)	(275.60)	135,862,879
Total Justice and Public Safety	2,296,746,147	38,437,680	(5,565,529)	32,872,151	1,019.44	2,329,618,298

2011 Legislative Session: Fiscal Year 2011-12

	Gov's Recommended		Legislative Adju	istments		Revised
	Continuation	Recurring	Nonrecurring	Net	FTE	Appropriation
	Budget	Adjustments	Adjustments	Changes	Changes	2011-12
Natural and Economic Resources						
Agriculture and Consumer Services	61,754,014	(3,252,250)	3,684,183	431,933	(10.00)	62,185,947
Commerce	38,907,381	(6,996,370)	16,815,599	9,819,229	(20.00)	48,726,610
Commerce - State Aid	31,169,289	(9,814,556)	10,411,820	597,264		31,766,553
Environment and Natural Resources	188,972,401	(36,287,710)	10,756,188	(25,531,522)	(113.70)	163,440,879
Clean Water Mgmt. Trust Fund	100,000,000	(90,000,000)	0	(90,000,000)		10,000,000
Labor	16,842,679	(999,748)	0	(999,748)	(9.00)	15,842,931
NC Biotechnology Center	19,501,900	(1,950,190)	0	(1,950,190)		17,551,710
Rural Economic Development Center	22,640,814	(2,264,085)	0	(2,264,085)		20,376,729
Wildlife Resources Commission	0	17,721,179	778,821	18,500,000		18,500,000
Total Natural & Economic Resources	479,788,478	(133,843,730)	42,446,611	(91,397,119)	(153)	388,391,359
General Government						
Administration	69,700,026	(5,131,332)	0	(5,131,332)	(80.52)	64,568,694
Auditor	13,063,656	(1,978,076)	0	(1,978,076)	(23.00)	11,085,580
Cultural Resources	72,664,633	(8,882,105)	0	(8,882,105)	(97.26)	63,782,528
Cultural Resources - Roanoke Island Comm.	2,406,982	(1,203,491)	0	(1,203,491)		1,203,491
General Assembly	54,593,047	(9,314,399)	2,572,506	(6,741,893)	(14.00)	47,851,154
Governor	6,189,478	(946,146)	0	(946,146)	(13.00)	5,243,332
Housing Finance Agency	13,877,996	(4,204,945)	0	(4,204,945)		9,673,051
Insurance	33,458,756	2,935,165	0	2,935,165	(3.00)	36,393,921
Insurance - Worker's Compensation Fund	4,500,000	(706,000)	(1,500,000)	(2,206,000)		2,294,000
Lieutenant Governor	954,868	(387,135)	0	(387,135)	(6.00)	567,733
Office of Administrative Hearings	4,328,822	655,049	0	655,049	8.68	4,983,871
Revenue	88,370,399	(10,049,128)	0	(10,049,128)	(106.00)	78,321,271
Secretary of State	11,076,972	(1,857,376)	0	(1,857,376)	(30.00)	9,219,596
State Board of Elections	6,189,011	(2,101,821)	0	(2,101,821)	(26.00)	4,087,190
State Budget and Management (OSBM)	6,963,796	(1,115,133)	0	(1,115,133)	(6.00)	5,848,663
OSBM - Special Appropriations	5,934,311	(5,493,699)	1,500,000	(3,993,699)	(13.00)	1,940,612
State Controller	32,517,077	(4,139,584)	(608,536)	(4,748,120)	(18.50)	27,768,957
Treasurer - Operations	10,538,203	(3,881,172)	0	(3,881,172)	(36.00)	6,657,031
Treasurer - Fire/Rescue Retirement	17,812,114	0	0	0		17,812,114
Total General Government	455,140,147	(57,801,328)	1,963,970	(55,837,358)	(463.60)	399,302,789

2011 Legislative Session: Fiscal Year 2011-12

	2011 Legislative	Session: Fiscal 10	cai 2011-12			
	Gov's Recommended		Legislative Adju	istments		Revised
	Continuation	Recurring	Nonrecurring	Net	FTE	Appropriation
	Budget	Adjustments	Adjustments	Changes	Changes	2011-12
Debt Service and Statewide Reserves						
Debt Service						
Interest / Redemption	705,905,183	(16,947,995)	0	(16,947,995)	0.00	688,957,188
Federal Reimbursement	1,616,380	0	0	0	0.00	1,616,380
Subtotal Debt Service	707,521,563	(16,947,995)	0	(16,947,995)	0.00	690,573,568
Statewide Reserves						
Contingency and Emergency Fund	5,000,000	0	0	0		5,000,000
State Retirement System Contributions	0	297,400,000		297,400,000		297,400,000
Judicial Retirement System Contribution	0	7,900,000	0	7,900,000		7,900,000
Firemen & Rescue Squad Workers Pension Fund		5,800,000	0	5,800,000		5,800,000
National Guard Pension Fund		263,000	0	263,000		263,000
State Health Plan	0	11,725,587		11,725,587		11,725,587
Information Technology Fund	7,840,000	(1,537,574)	(1,844,284)	(3,381,858)		4,458,142
Job Development Investment Grants (JDIG)	27,400,000	0	(7,000,000)	(7,000,000)		20,400,000
Continuation Review Reserve						
Review of Compensation Plans			2,000,000	2,000,000		2,000,000
Severance Expenditure Reserve	0		75,000,000	75,000,000		75,000,000
Subtotal Statewide Reserves	40,240,000	321,551,013	68,155,716	389,706,729	0.00	429,946,729
Total Reserves and Debt Service	747,761,563	304,603,018	68,155,716	372,758,734	0.00	1,120,520,297
Total General Fund for Operations	20,820,687,612	(1,388,068,354)	(136,177,924)	(1,524,246,278)	481	19,296,441,334
Capital Improvements						
Water Resources Development Projects	0	0	4,535,000	4,535,000	0.00	4,535,000
Total Capital Improvements	0	0	4,535,000	4,535,000	0.00	4,535,000
Total General Fund Budget	20,820,687,612	(1,388,068,354)	(131,642,924)	(1,519,711,278)	480.94	19,300,976,334

2011 Legislative Session: Fiscal Year 2012-13

	Gov's Recommended		Legislative Adju	stments		Revised
	Continuation	Recurring	Nonrecurring	Net	FTE	Appropriation
	Budget	Adjustments	Adjustments	Changes	Changes	2012-13
Education Education						
Community Colleges	1,102,475,214	(110,956,354)	0	(110,956,354)	(25.00)	991,518,860
Public Education	7,923,543,951	(597,952,684)	(137,417,147)	(735,369,831)	(85.00)	7,188,174,120
University System	2,886,730,386	(402,987,328)	(44,011,882)	(446,999,210)	205.80	2,439,731,176
Total Education	11,912,749,551	(1,111,896,366)	(181,429,029)	(1,293,325,395)	95.80	10,619,424,156
Health and Human Services						
Central Management and Support	70,229,335	(23,675,913)	0	(23,675,913)	(38.00)	46,553,422
Aging and Adult Services	37,419,667	(400,000)	0	(400,000)		37,019,667
Blind and Deaf / Hard of Hearing Services	8,372,886	(500,000)	0	(500,000)	(15.00)	7,872,886
Child Development	261,759,600	10,695,977	(6,352,644)	4,343,333		266,102,933
Health Service Regulation	17,925,590	0	(1,792,559)	(1,792,559)		16,133,031
Medical Assistance	3,314,539,538	(382,523,695)	(24,739,541)	(407,263,236)	(40.00)	2,907,276,302
Mental Health, Dev. Disabilities and Sub. Abuse	723,675,112	(13,332,315)	0	(13,332,315)	(7.00)	710,342,797
NC Health Choice	88,373,806	(4,655,941)	0	(4,655,941)		83,717,865
Public Health	161,930,589	(4,391,755)	0	(4,391,755)	(25.00)	157,538,834
Social Services	202,245,063	(17,167,995)	0	(17,167,995)	(2.00)	185,077,068
Vocational Rehabilitation	41,654,578	(2,058,522)	(2,067,928)	(4,126,450)	(5.00)	37,528,128
Total Health and Human Services	4,928,125,764	(438,010,159)	(34,952,672)	(472,962,831)	(132.00)	4,455,162,933
Justice and Public Safety						
Correction	1,418,867,332	(57,090,420)	(11,153,612)	(68,244,032)	(490.00)	1,350,623,300
Crime Control & Public Safety	34,175,427	185,525,607	0	185,525,607	2,186.75	219,701,034
Judicial Department	477,189,575	(41,578,276)	(1,681,000)	(43,259,276)	(411.00)	433,930,299
Judicial - Indigent Defense	122,770,246	(13,927,670)	0	(13,927,670)	(11.40)	108,842,576
Justice	89,670,944	(7,692,907)	0	(7,692,907)	(91.31)	81,978,037
Juvenile Justice & Delinquency Prevention	151,295,187	(19,885,435)	0	(19,885,435)	(275.60)	131,409,752
Total Justice and Public Safety	2,293,968,711	45,350,899	(12,834,612)	32,516,287	907.44	2,326,484,998


2011 Legislative Session: Fiscal Year 2012-13

	Gov's Recommended		Legislative Adj			Revised
	Continuation	Recurring	Nonrecurring	Net	FTE	Appropriation
	Budget	Adjustments	Adjustments	Changes	Changes	2012-13
Natural and Economic Resources						
Agriculture and Consumer Services	61,754,014	(3,252,250)	0	(3,252,250)	(46.00)	58,501,764
Commerce	38,907,381	(7,122,058)	0	(7,122,058)	(22.00)	31,785,323
Commerce - State Aid	31,169,289	(9,441,575)	0	(9,441,575)		21,727,714
Environment and Natural Resources	188,972,401	(34,885,577)	(6,000,000)	(40,885,577)	(721.58)	148,086,824
Clean Water Mgmt. Trust Fund	100,000,000	(90,000,000)	0	(90,000,000)		10,000,000
Labor	16,842,679	(999,748)	0	(999,748)	(9.00)	15,842,931
NC Biotechnology Center	19,501,900	(1,950,190)	0	(1,950,190)		17,551,710
Rural Economic Development Center	22,640,814	(2,264,085)	0	(2,264,085)		20,376,729
Wildlife Resources Commission	0	17,721,179	0	17,721,179		17,721,179
Total Natural and Economic Resources	479,788,478	(132,194,304)	(6,000,000)	(138,194,304)	(799)	341,594,174
General Government						
Administration	69,700,026	(3,227,202)	0	(3,227,202)	(80.52)	66,472,824
Auditor	13,063,656	(3,159,615)	0	(3,159,615)	(36.00)	9,904,041
Cultural Resources	72,664,633	(9,525,383)	0	(9,525,383)	(117.76)	63,139,250
Cultural Resources - Roanoke Island Comm.	2,406,982	(2,406,982)	0	(2,406,982)	(117.70)	05,155,250
General Assembly	54,593,047	(8,030,380)	0	(8,030,380)	(52.75)	46,562,667
Governor	6,189,478	(946,146)	0	(946,146)	(13.00)	5,243,332
Housing Finance Agency	13,877,996	(4,204,945)	0	(4,204,945)	, ,	9,673,051
Insurance	33,458,756	2,935,165	0	2,935,165	(3.00)	36,393,921
Insurance - Worker's Compensation Fund	4,500,000	(1,876,346)	0	(1,876,346)	, ,	2,623,654
Lieutenant Governor	954,868	(387,135)	0	(387,135)	(6.00)	567,733
Office of Administrative Hearings	4,328,822	655,049	0	655,049	8.68	4,983,871
Revenue	88,370,399	(10,049,128)	0	(10,049,128)	(106.00)	78,321,271
Secretary of State	11,076,972	(1,857,376)	0	(1,857,376)	(30.00)	9,219,596
State Board of Elections	6,189,011	(2,161,821)	0	(2,161,821)	(26.00)	4,027,190
State Budget and Management (OSBM)	6,963,796	(1,115,133)	0	(1,115,133)	(6.00)	5,848,663
OSBM - Special Appropriations	5,934,311	(5,493,699)	0	(5,493,699)	(13.00)	440,612
State Controller	32,517,077	(4,139,584)	(608,536)	(4,748,120)	(18.50)	27,768,957
Treasurer - Operations	10,538,203	(3,916,453)	0	(3,916,453)	(36.00)	6,621,750
Treasurer - Fire/Rescue Retirement	17,812,114	0	0	0		17,812,114
Total General Government	455,140,147	(58,907,114)	(608,536)	(59,515,650)	(535.85)	395,624,497

2011 Legislative Session: Fiscal Year 2012-13

	Gov's Recommended		Legislative Adj	uetmonte		Revised
	Continuation	Recurring	Nonrecurring	Net	FTE	Appropriation
	Budget	Adjustments	Adjustments	Changes	Changes	2012-13
Debt Service and Statewide Reserves	C	U	U	Ü	Ü	
Debt Service:						
Interest / Redemption	705,905,183	54,079,791	0	54,079,791	0.00	759,984,974
Federal Reimbursement	1,616,380	0	0	0	0.00	1,616,380
Subtotal Debt Service	707,521,563	54,079,791	0	54,079,791	0.00	761,601,354
Statewide Reserves:						
Contingency and Emergency Fund	5,000,000	0	0	0		5,000,000
State Retirement System Contributions	0	404,200,000		404,200,000		404,200,000
Judicial Retirement System Contribution	0	9,000,000	0	9,000,000		9,000,000
Firemen & Rescue Squad Workers Pension Fund		6,900,000	0	6,900,000		6,900,000
National Guard Pension Fund		523,000	0	523,000		523,000
State Health Plan	0	109,480,158		109,480,158		109,480,158
Information Technology Fund	7,840,000	162,426	(1,844,284)	(1,681,858)		6,158,142
Job Development Investment Grants (JDIG)	27,400,000	0	0	0		27,400,000
Continuation Review Reserve			36,738,931	36,738,931		36,738,931
Severance Expenditure Reserve	0		0	0		0
Subtotal Statewide Reserves	40,240,000	530,265,584	34,894,647	565,160,231	0.00	605,400,231
Total Reserves and Debt Service	747,761,563	584,345,375	34,894,647	619,240,022	0.00	1,367,001,585
Total General Fund for Operations	20,817,534,214	(1,111,311,668)	(200,930,202)	(1,312,241,870)	(463.19)	19,505,292,344
Capital Improvements						
Water Resources Development Projects	0	0	0	0	0.00	0
Total Capital Improvements	0	0	0	0	0.00	0
Total General Fund Budget	20,817,534,214	(1,111,311,668)	(200,930,202)	(1,312,241,870)	(463.19)	19,505,292,344

EDUCATION Section F



Public Education

GENERAL FUND

Recommended Budget	FY 11-12 \$7,923,543,951		FY 12-13 \$7,923,543,951]
Legislative Changes				
A. Technical Adjustments				
1 ADM Adjustment Fully funds both years of average daily membership (ADM) growth for public schools, providing \$55.8 million in FY 2011- 12 and \$143.1 million in FY 2012-13. This adjustment, which accounts for changes in multiple allotments, has traditionally been included in the continuation budget.	\$55,882,651	R	\$143,087,414	R
2 Average Salary Adjustment Adjusts several budget lines to account for the decrease in average salaries between FY 2009-10 and FY 2010-11. This adjustment has traditionally been included in the continuation budget.	(\$21,838,817)	R	(\$22,040,287)	R
3 Children With Disabilities Headcount Adjustment Reduces the Children With Disabilities allotment by \$7.0 million in anticipation of the April headcount being less than the budgeted headcount. This adjustment is intended to reflect actual student headcount and not reduce funding per student. This adjustment will leave \$687.9 million in FY 2011-12 and \$689.0 million in FY 2012-13.	(\$7,000,000)	R	(\$7,000,000)	R
3. Other Public School Funding Adjustments				
4 LEA Adjustment Increases the LEA Adjustment reduction by \$42.1 million in FY 2011-12 and by \$105.7 million in FY 2012-13. The State Board of Education will distribute this reduction to all LEAs and charter schools on the basis of ADM. LEAs and charters will then be responsible for identifying budget reductions in order to meet their share of the LEA Adjustment. LEAs are expected to utilize federal EduJobs availability to minimize reducing position allotments. The total LEA Adjustment will be \$346.9 million in FY 2011-12 and \$410.4 million in FY 2012-13.	(\$42,123,478)	R	(\$105,696,322)	R
5 Teacher Assistants Funds teacher assistants on the basis of ADM in grades K-1 only and adjusts the per student funding amount. Previously, teacher assistants were funded on the basis of ADM in grades K-3. LEAs will still have the discretion to place teacher assistants in classrooms serving grades K-3. \$272.6 million will be available in FY 2011-12 and \$293.7 million will be available in FY 2012-13 to fund teacher assistants.	(\$255,197,482)	R	(\$250,743,602)	R

House Subcommittee on Education	FY 11-12		FY 12-13	
6 Education Reform Studies Provides \$1.0 million of nonrecurring funding for various studies of educational polices across all levels of education. Funding will be available to hire an outside consultant to examine various topics. Additional detail on the topics of study can be found in Section 7.1.	\$1,000,000	NR		
7 Testing Eliminates funding for four End of Course tests eliminated by S.L. 2011-8 and not required by federal law. Those tests are United States History, Civics and Economics, Algebra II, and Physical Science. The remaining testing funds are then reduced a further 10%, leaving \$8.8 million available for testing in each year of the biennium.	(\$2,725,029)	R	(\$2,729,677)	R
8 Dropout Prevention Grants Eliminates funding for the Dropout Prevention Grant program.	(\$13,290,683)	R	(\$13,290,683)	R
9 Student Diagnostics Eliminates funding for the Student Diagnostics pilot program.	(\$10,000,000)	R	(\$10,000,000)	R
10 Learn & Earn Virtual Schools Eliminates funding provided to four schools to provide online access to Learn & Earn. Students in affected schools will retain access to Learn & Earn Online courses provided through the Community College system.	(\$1,000,000)	R	(\$1,000,000)	R
11 Learn & Earn Online Eliminates funding for Learn & Earn Online courses provided through the UNC system. Funding remains within the Community College budget to provide Learn & Earn Online courses provided through the Community College system.	(\$4,875,000)	R	(\$4,875,000)	R
12 At-Risk Student Services Reduces the At-Risk Student Services allotment by 12% in each year of the biennium. The At-Risk Student Services will be funded at \$220.8 million in FY 2011-12 and at \$222.0 million in FY 2012-13.	(\$30,215,891)	R	(\$30,374,711)	R
13 Noninstructional Support Personnel Reduces this allotment, which supports clerical, janitorial, substitute teaching, and other personnel, by 15% in both years of the biennium. \$337.1 million will remain in this allotment in FY 2011-12 and \$340.3 million will remain in FY 2012-13.	(\$59,497,471)	R	(\$60,054,792)	R
14 Textbooks Reduces funding for textbooks. A related provision prohibits the State Board of Education from adopting any new textbooks throughout the biennium. \$23.0 million will remain in this allotment in FY 2011-12 and \$24.7 million will remain available in FY 2012-13.	(\$13,000,000) (\$79,621,968)	R NR	(\$13,000,000) (\$79,000,000)	R NR

House Subcommittee on Education	FY 11-12		FY 12-13	
15 Instructional Supplies Reduces funding for this allotment by approximately 46%. \$49.3 million will remain in this allotment in FY 2011-12 and \$50.2 million will remain available in FY 2012-13.	(\$3,450,000) (\$38,520,358)	R NR	(\$3,450,000) (\$38,417,147)	R NR
16 Academically or Intellectually Gifted Reduces funding for this allotment by approximately 9%. \$64.2 million will remain in this allotment in FY 2011-12 and \$64.8 million will remain in FY 2012-13.	(\$6,480,111)	R	(\$6,559,558)	R
17 Central Office Administration Reduces the allotment to LEAs for the salaries and benefits of central office staff by 10%. This staff includes, but is not limited to, superintendents, associate and assistant superintendents, finance officers, athletic trainers, and transportation directors. \$96.8 million will remain to support these local staff in FY 2011-12 and \$97.0 million will remain available in FY 2012-13.	(\$10,757,059)	R	(\$10,784,059)	R
18 School Building Administration Reduces the funding for assistant principal months of employment by approximately 16.6%. This reduction does not reduce any guaranteed principal positions. \$307.0 million will remain in this allotment in FY 2011-12 and \$309.2 million will remain available in FY 2012-13.	(\$19,580,256)	R	(\$19,813,016)	R
19 Instructional Support Reduces this allotment, which supports guidance counselors, social workers, media specialists, and other miscellaneous personnel, by approximately 4%. \$440.6 million will remain in this allotment in FY 2011-12 and \$444.4 million will remain available in FY 2012-13.	(\$18,126,313)	R	(\$18,591,725)	R
20 Limited English Proficiency Reduces funding for the program by 10% in both years of the biennium. \$67.5 million will remain in this allotment in FY 2011-12 and \$73.0 million will remain in FY 2012-13.	(\$7,505,512)	R	(\$8,114,226)	R
21 Transportation Reduces funding for the allotment, which supports the salaries of transportation personnel as well as the maintenance of yellow buses by 5%. \$392.9 million will remain in this allotment in FY 2011-12 and \$396.8 million will remain available in FY 2012-13.	(\$20,680,229)	R	(\$20,884,532)	R
22 School Bus Replacement Reduces funding for State replacement of school buses in excess of 20 years old or 200,000 miles of service. The \$36.8 million that will remain is sufficient to support all financing payments due for previously purchased buses and to purchase approximately 700 of the 1,587 buses slated for replacement.	(\$20,000,000)	NR	(\$20,000,000)	NR

House Subcommittee on Education	FY 11-12		FY 12-13	
23 Mentoring Eliminates funding for this allotment. School districts may use State and other funding sources to provide mentoring services for beginning teachers.	(\$9,214,190)	R	(\$9,214,190)	R
24 School Technology Fund Eliminates General Fund support for this purpose. An additional \$18.0 million for the Fund will remain available from the proceeds of the Civil Penalty and Forfeiture Fund.	(\$10,000,000)	R	(\$10,000,000)	R
25 Staff Development Eliminates funding for this allotment. School districts may use State and other funding sources to support professional development.	(\$12,565,063)	R	(\$12,626,995)	R
26 Uniform Education Reporting System Reduces funding for the Uniform Education Reporting System (UERS) and the related NC WISE system as it moves into an operations and maintenance phase. This adjustment will leave \$10.0 million in annual appropriations available for UERS operations.	(\$2,336,859)	R	(\$2,336,859)	R
27 More at Four Funding Reduction Reduces More at Four General Fund support by \$16 million, or approximately 20%.	(\$16,000,000)	R	(\$16,000,000)	R
28 More at Four Transfer Transfers the remaining \$65 million in General Fund appropriations to the Department of Health and Human Service's Division of Child Development (DCD) to provide a dedicated high-quality pre-K program within its Child Care Subsidy program. In addition, Section 5.4 of the budget bill redirects \$63 million in Lottery funding for the program to DCD. A related provision in Section 10.7 of the bill details the particulars of the transfer.	(\$65,011,651)	R	(\$65,011,651)	R
29 Liability Insurance for Public School Personnel Establishes a single State-funded liability insurance policy for all North Carolina public schools employees. The State Board of Education shall use funding provided to establish this policy with the North Carolina Department of Public Instruction serving as the master policy holder.	\$3,700,000	R	\$3,700,000	R
30 JOBS Commission Schools Eliminates planning funding for these two schools which will open in the 2011-12 school year.	(\$200,000)	R	(\$200,000)	R
31 Learn and Earn Early College High Schools Transfers planning funding for the two schools recommended by the JOBS Commission. These schools shall be eligible for Learn and Earn Early College allotment funding.	\$200,000	R	\$200,000	R

House Subcommittee on Education	FY 11-12		FY 12-13	
C. Pass-through Funds				
32 Teacher Cadet Reduces State support for this program by 10%.	(\$34,000)	R	(\$34,000)	R
33 Science Olympiad Provides an additional year of nonrecurring funds for North Carolina Science Olympiad, a nonprofit organization, to sponsor tournaments and continue to support the number of schools participating in the program. It is the intent of the General Assembly that NC Science Olympiad will replace State funding with other forms of support in FY 2012-13.	(\$127,500) \$127,500	R NR	(\$127,500)	R
34 Kids Voting Eliminates State support for this program.	(\$50,000)	R	(\$50,000)	R
35 NC Science, Math and Technical Education Center Eliminates State support for the North Carolina Science, Mathematics and Technology Education Center, Inc.	(\$100,000)	R	(\$100,000)	R
36 Tarheel ChalleNGe Reduces program funding by 10%, providing \$690,947 in State support that is used to match federal funds. The program is a quasi-military program for high school dropouts or expellees.	(\$76,772)	R	(\$76,772)	R
37 Tarheel ChalleNGe Academy Provides funds for the phase one construction of the National Guard Tarheel ChalleNGe Academy site in Badin, NC.	\$250,000	NR		
38 PTA Parent Involvement Provides funds for the North Carolina Congress of Parents and Teachers, Incorporated, a nonprofit organization, to continue the North Carolina PTA Parent Involvement Initiative.	\$300,000	NR		
39 Teaching Fellows Fund Reduces the General Fund appropriation for the Teaching Fellows Fund. This reduction reflects a decrease in funds available for administrative costs associated with the Teaching Fellows Program. There shall be no decrease in funds available for scholarships.	(\$210,000)	R	(\$210,000)	R
D. Department of Public Instruction				
40 DPI Management Flexibility Reduction Enables the Department to identify staffing and operating efficiencies.	(\$6,403,751)	R	(\$6,403,751)	R
41 Learn and Earn Administration Eliminates the State-funded position at DPI supporting Learn & Earn Online.	(\$139,050)	R	(\$139,050)	R

House Subcommittee on Education	FY 11-12		FY 12-13	
42 Governor's Education Cabinet Eliminates funding for the 2.0 positions that DPI provides to support the NC Education Cabinet housed in the Office of the Governor.	(\$206,063) -2.00	R	(\$206,063) -2.00	R
43 Teacher Academy Eliminates State funding for the Teacher Academy, a provider of professional development services for teachers.	(\$4,762,874)	R	(\$4,762,874)	R
44 North Carolina Center for the Advancement of Teaching (NCCAT) Reduces State funding for NCCAT, a provider of professional	(\$5,102,495)	R	(\$5,102,495)	R
development services for teachers.	-67.00 (\$70.4.675)		-67.00	ь.
45 Connectivity Eliminates the \$350,000 annual transfer from Connectivity to support the e-Learning Portal. Eliminates the \$300,000 annual transfer from Connectivity to support the evaluation of the Connectivity initiative. An additional \$144,675 is reduced from other Connectivity funding. \$19.5 million will remain to support the Connectivity initiative.	(\$794,675)	R	(\$794,675)	R
46 Residential Schools for the Deaf and Blind Reduces funding for the residential schools for the deaf and blind by 5%. Approximately \$32.1 million will remain available to support the three residential campuses in Morganton, Raleigh, and Wilson.	(\$1,554,181)	R	(\$1,554,181)	R
47 Governor's Schools Eliminates State funding for the Governor's Schools. A related provision in Section 7.9 provides the State Board with the discretion to make the program receipt-supported beginning with the summer 2012 program. Funding remains available to provide the program in summer 2011.			(\$849,588)	R
48 Eliminate Superintendent of Residential Schools for the Deaf and Blind	(\$137,264)	R	(\$137,264)	R
Eliminates State funding for the superintendent of residential schools position within DPI. A related provision in Section 7.25 uses these funds to designate one school director as the superintendent of residential schools and supplement the salary of that position and remaining funds to offset other cuts.	-1.00		-1.00	
Total Legislative Changes	(\$622,587,068)	R	(\$597,952,684)	R
	(\$136,464,826)	NR	(\$137,417,147)	NR
Total Position Changes	-85.00		-85.00	
Revised Budget	\$7,164,492,057		\$7,188,174,120)

Community Colleges

GENERAL FUND

FY 11-12

FY 12-13

Recommended Budget

\$1,102,475,214

\$34,140,158

(\$264,833)

(\$44,095,124)

\$1,102,475,214

\$47,699,747

Legislative Changes

A. Technical Adjustments

49 Enrollment Growth

Provides funds to fully fund enrollment growth, including enrollment growth for equipment funding, in both years of the biennium.

According to the FY 2010-11 spring enrollment census, enrollment has increased by 3.3% (8,081 full-time-equivalent students or FTE) above the FY 2010-11 budgeted enrollment of 243,854. Curriculum enrollment has increased by 6,928 FTE (3.6%), continuing education enrollment has increased by 1,396 FTE (4.9%), and basic skills enrollment has decreased by 243 FTE (-1.1%). Total equipment funding for FY 2011-12 is \$5,643,030, which maintains the amount per equipment FTE at the FY 2009-10 level. Total requirements for the enrollment growth increase are \$45,058,958, of which \$10,918,800 is funded from receipts.

Estimated enrollment growth during the FY 2011-12 year is also fully funded with an additional appropriation of \$13,559,589, \$584,775 of which is for equipment. This adjustment is based on estimated enrollment growth of 1.5% (3,672 FTE). Total requirements for the enrollment growth are \$18,478,365, of which \$4,918,776 is funded from receipts.

50 Hickory Metro Higher Education Center

Transfers categorical funding for the Hickory Metro Higher Education Center at Catawba Valley Community College to the UNC System budget.

B. State Aid Adjustments

51 Management Flexibility Reduction

Reduces funds in the State Aid budget. As directed in Section 8.11, the State Board of Community Colleges shall distribute the flexibility reduction, accounting for the unique needs of each college. Each college reduced shall have the flexibility to adjust its budget to implement this reduction, but shall not impact those activities directly involved in retraining displaced workers. Including the \$29.0 million management flexibility reduction in the base budget, the total reduction is \$73.1 million in FY 2011-12 and \$80.8 million in FY 2012-13.

(\$264,833)

(\$51,761,305)

R

R

House Subcommittee on Education

FY 11-12

R

(\$47,664,650)

FY 12-13

R

R

(\$60,393,549)

52 Curriculum Tuition

Increases curriculum tuition by \$10 per credit hour in FY 2011-12 and an additional \$2.50 per credit hour in FY 2012-13, and makes a corresponding General Fund reduction in anticipation of increased tuition receipts.

For FY 2011-12, resident tuition will increase from \$56.50 to \$66.50 for residents and from \$248.50 to \$258.50 for nonresidents. Tuition for full-time resident students will increase by a maximum of \$320 per year, from \$1,808 to \$2,128.

For FY 2012-13, resident tuition will increase from \$66.50 to \$69 for residents and from \$258.50 to \$261 for nonresidents. Tuition for full-time resident students will increase by a maximum of an additional \$80 per year, from \$2,128 to \$2,208.

53 Continuing Education Fee

Increases continuing education fees by \$5 per course, beginning in FY 2012-13, and takes a corresponding General Fund reduction in anticipation of increased tuition receipts. The new fees will be as follows:

Classes 1-24 hours - \$70, Classes 25-50 hours - \$125, Classes 51+ hours - \$180.

54 Funding Formula

Eliminates categorical funding for Health Sciences (\$16,842,300), Technical Education (\$5,500,000), and Special High Cost Programs allotment for Heavy Equipment (\$328,336), and restructures the curriculum and continuing education funding formulas to provide weighted funding based on the type of instruction, as directed in Section 8.3.

Curriculum courses in high-cost areas such as healthcare, technical education, and lab-based science courses shall be weighted more heavily than other curriculum courses.

Continuing education courses that lead to a third-party credential or certification and courses providing an industry-designed curriculum shall be weighted more heavily than other continuing education courses.

55 Basic Skills

Reduces funding for basic skills education by 12.4%. Total funding remaining for the program will be \$86,246,787, with \$70,483,463 in State funding and \$15,763,628 in federal funding.

56 Institutional and Academic Support

Eliminates funding for one of the 5.5 general institutional positions in the institutional and academic support enrollment allotment funding formula for community colleges. Total funding remaining in this allotment will be \$452.5 million.

(\$664,509)

(\$22,670,636) R (\$22,670,636)

(\$10,000,000) R (\$10,000,000)

(\$8,548,090) R (\$8,548,090) R

R

House Subcommittee on Education	FY 11-12		FY 12-13	
57 Customized Training Reduces the Customized Training budget on a one-time basis. Total recurring funding for the program is \$12,457,121; however, per G.S. 115D-5.1(f2), unexpended funds for the program do not revert and are instead carried forward to the next year. After this reduction, the total amount available for expenditure in the biennium is expected to be \$31,710,340, or \$15,855,170 per year.	(\$7,600,000)	NR		
Of these funds, up to \$75,000 may be used to support curriculum development, materials, and training for Small Business Centers.				
58 BioNetwork Reduces funds for BioNetwork grants and centers by 6.6%. \$205,582 will be reduced from BioNetwork centers (5% reduction) and \$84,646 from grants to colleges (30% reduction). Total funding remaining for the program will be \$4,106,056.	(\$290,228)	R	(\$290,228)	R
59 Minority Male Mentoring Reduces funding for the Minority Male Mentoring program by 10%. Total funding remaining for the program will be \$810,000.	(\$90,000)	R	(\$90,000)	R
60 NC Military Business Center Reduces the categorical allotment to the NC Military Business Center at Fayetteville Technical Community College by 10%. Total funding remaining for the program will be \$1,125,000.	(\$125,000)	R	(\$125,000)	R
61 Textile Technology Center Reduces the categorical allotment to the Textile Technology Center at Gaston College by 10%. Total funding remaining for this program will be \$821,258.	(\$91,251)	R	(\$91,251)	R
62 Manufacturing Solutions Center Reduces the categorical allotment for the Manufacturing Solutions Center at Catawba Valley Community College by 10%. Total funding remaining for this program will be \$514,904.	(\$57,212)	R	(\$57,212)	R
63 Haywood Regional High Technology Center Eliminates the categorical allotment for the Regional High Technology Center at Haywood Community College. The college will continue to receive regular FTE formula funding for the enrollment at the Center.	(\$582,383)	R	(\$582,383)	R

House Subcommittee on Education	FY 11-12		FY 12-13	
64 Botanical Laboratory Eliminates the recurring categorical allotment for the botanical laboratory at Fayetteville Technical Community College in both years, but provides \$100,000 NR in FY 2011-12. It is expected that the operating cost of the laboratory will be funded from a combination of regular FTE formula funding, receipts from the gardens, and private funding by FY 2012-13.	(\$264,000) \$100,000	R NR	(\$264,000)	R
Should the Board of Trustees and the President of Fayetteville Technical Community College determine that additional funding is necessary to sustain laboratory operations, they may allot additional college funding for this purpose.				
65 NC REAL Eliminates pass-through funding for NC Rural Entrepreneurship through Action Learning (NC REAL).	(\$250,000)	R	(\$250,000)	R
C. Student Aid Adjustments				
66 NC Community College Grant Program Reverts the existing fund balance of \$5.7 million to the Escheats Fund and increases annual appropriations by \$2.5 million for a total budget of \$16.5 million per year.				
The funds for this item are shown in the Community College System - Trust - General Fund (Budget Code: 66801) section of this report.				
67 Tuition Waivers Eliminates tuition waivers for community college faculty and staff, NC Civil Air Patrol, and individuals engaged in civil preparedness activities. Colleges are permitted to use State and local funds to pay for tuition and registration fees for one course per semester for full-time faculty and staff.	(\$444,000)	R	(\$444,000)	R
D. Community Colleges System Office Adjustments				
68 System Office Positions	(\$1,265,975)	R	(\$1,265,975)	R
Eliminates 19 positions in the Community Colleges System Office, including 9 vacant, 2 expected-to-be-vacant, and 8 filled positions. The positions are as follows:	-19.00		-19.00	
Executive Division - 3 vacant and 2 filled positions;				
IT & Workforce Development Division - 3 vacant, 2 expected-to- be-vacant, and 4 filled positions;				
Business and Finance Division - 1 vacant and 1 filled position; and				
Academic and Student Services Division - 2 vacant and 1 filled positions.				

House Subcommittee on Education	FY 11-12		FY 12-13	
69 System Office Operating Funds Reduces operating funds for travel, training, information technology, and other expenses.	(\$265,417)	R	(\$265,417)	R
70 2+2 E-learning Initiative Reduces the budget of the 2+2 E-learning initiative by 13%. Total funding remaining for the program will be \$653,000.	(\$97,000)	R	(\$97,000)	R
71 Receipt-supported Positions	(\$322,180)	R	(\$322,180)	R
Shifts 3.5 positions from General Fund appropriations to receipts. Positions and receipt source are as follows:	-3.50		-3.50	
Accountant (2 positions) - indirect cost receipts; Education Program Director (1 position) - Proprietary School receipts; Education Consultant II (.25 position) and Education Program Director II (.25 position) - federal receipts.				
72 GED Program	(\$208,533)	R	(\$208,533)	R
Shifts the General Education Development (GED) program entirely to receipt support. Section 31.2 permits the State Board of Community Colleges to increase the fee assessed to individuals taking the GED exam. The current fee is \$7.50.	-2.50		-2.50	
The fees will be used to support the costs of administering the tests, including scoring the tests and printing the GED certificates. A total of 2.5 positions will be shifted from appropriation to receipt support, including 2 GED & Adult High School Tech positions, and one-half of the Education Program Director position.				
Total Lavialativa Champas	(\$103,456,354)	R	(\$110,956,354)	R
Total Legislative Changes	(\$7,500,000)	NR		
Total Position Changes	-25.00		-25.00	
Revised Budget	\$991,518,860		\$991,518,860	

UNC System

GENERAL FUND

Recommended Budget	FY 11-12 \$2,887,492,464		FY 12-13 \$2,886,730,386	
Legislative Changes				
A. Technical Adjustments				
73 Enrollment Growth Fully funds projected enrollment growth for FY 2011-12 at the University of North Carolina. The projected enrollment increase of 1.2% equates to an additional 2,337 full-time-equivalent (FTE) students. Total requirements will increase by \$56,474,924, of which \$10,656,801 will be funded by increased tuition receipts, for a net State appropriation of \$46,818,123.	\$46,818,123	R	\$46,818,123	R
74 Hickory Metro Higher Education Center Transfers funds for the Hickory Metro Higher Education Center from the North Carolina Community College System budget to the budget for Appalachian State University.	\$264,833	R	\$264,833	R
B. Base Budget Adjustments				
75 Management Flexibility Reduction Mandates a management flexibility reduction for the UNC operating budget. As directed in Section 9.6, the UNC Board of Governors shall not allocate this reduction on an acrossthe-board basis to constituent institutions.	(\$478,083,473)	R	(\$479,609,147)	R
76 UNC Hospitals Subsidy Eliminates for the biennium the State subsidy to UNC Hospitals.	(\$44,011,882)	NR	(\$44,011,882)	NR
77 Coastal Wave Energy Research Eliminates State funds for a consortium of constituent institutions to research, design, and construct devices to capture the energy of ocean waves.	(\$2,000,000)	R	(\$2,000,000)	R
78 Center for Public Television Continuation Review Eliminates recurring funding for the Center for Public Television and provides nonrecurring funds with a twelve percent reduction for FY 2011-12. Restoration of recurring funding is subject to the findings of a legislative continuation review.	(\$11,997,888) \$10,558,141	R NR	(\$11,997,888) -116.00	R

UNC System Page F 12

House Subcommittee on Education	FY 11-12	[FY 12-13	Ī
79 East Carolina School of Dentistry Operations Provides funds to the East Carolina School of Dentistry for new faculty and staff and operating costs to prepare for its first class of students, which will enroll in fall 2011, and to establish dental service learning centers throughout the State where faculty and students will serve patients.	\$3,500,000 27.00	R	\$5,000,000 39.00	R
Of the new funds appropriated, approximately \$3.4 million in FY 2011-12 and approximately \$4.5 million in FY 2012-13 will be used for salaries, wages, and benefits. Total State appropriations will be \$15 million in FY 2011-12 and \$16.5 million in FY 2012-13.				
80 Building Reserves Provides funds to operate new or renovated UNC buildings completed in FY 2011-12. Specifically, funds are for the housekeeping, maintenance, and security requirements for the added building square footage. The FY 2011-12 amount provides funding for a partial year; the FY 2012-13 appropriation represents the full-year cost.	\$18,531,614 282.80	R	\$29,233,551 282.80	R
C. Student Aid Adjustments				
81 UNC Need-based Financial Aid Program Shifts program funding to a higher proportion from the General Fund, due to diminishing Escheat Fund principal. In FY 2011-12, total funds available for the UNC Need-based Financial Aid program from all sources will be \$301,446 lower than the FY 2011-12 base budget. In FY 2012-13, total funds available will be \$4,956,358 lower, and students will be limited in the length of time they can receive the grant (Section 9.11). An additional \$89 million in forward-funding is provided in FY 2011-12, to increase program stability (Section 9.9).	\$35,279,237	R	\$36,856,237	R
Total funding includes:				
FY 2011-12 General Fund - \$46,279,237 Escheat Fund - \$127,354,154 Lottery Fund - \$42,497,363				
FY 2012-13 General Fund - \$47,856,237 Escheat Fund - \$32,122,242 Lottery Fund - \$42,497,363				
Note: Sections 5.4 and 9.8 appropriate funds from the Lottery Fund and Escheat Fund, respectively.				
82 Student Incentive Grant	(\$800,827)	R	(\$800,827)	R

UNC System Page F 13

Eliminates funding for the Student Incentive Grant, as federal matching funds have been eliminated. In addition to the funds shown here, \$3,613,601 in Escheat Fund program funding is also reduced, for a total reduction of \$4,414,428.

House Subcommittee on Education	FY 11-12		FY 12-13]
83 Nonresident Graduate Student Tuition Remissions Reduces funding for nonresident graduate student tuition remissions by 20%. Total funding remaining for the program will be \$34,560,178.	(\$8,640,045)	R	(\$8,640,045)	R
84 Nonresident Tuition Waivers Eliminates certain tuition waivers for nonresident students.	(\$7,947,640)	R	(\$7,947,640)	R
These waivers include: - Nonresident students with full academic scholarships (\$6,055,000); - Special Talent undergraduate tuition waivers (\$529,967); - Nonresident teachers (\$984,443); and - Nonresident Prospective Teacher Scholars program (\$378,230).				
85 Academic Common Market Phases out funding for the Academic Common Market program, beginning in FY 2012-13. Based on tuition waived in FY 2009- 10, it is estimated that \$726,494 will remain in program funding in FY 2012-13.			(\$1,215,000)	R
86 Legislative Tuition Grant Reduces funds for the Legislative Tuition Grant (LTG) by 10%. LTG provides aid to North Carolina residents attending private colleges. The total funding remaining for this program is \$52,442,713.	(\$5,826,968)	R	(\$5,826,968)	R
87 State Contractual Scholarship Fund Reduces funds for the State Contractual Scholarship Fund (SCSF) by 10%. SCSF provides aid to needy NC students attending private colleges. Total funding remaining for this program will be \$41,307,267.	(\$4,589,696)	R	(\$4,589,696)	R
88 Other Private School Aid Reduces funding for grants to North Carolina resident students attending Mid Atlantic Christian University and the College at Southeastern by 10%. Total funding remaining for this program will be \$288,900.	(\$32,100)	R	(\$32,100)	R
89 Private Medical School Aid Eliminates funding for the Private Medical School aid program. Students funded under this program are eligible to apply for the Board of Governors Medical School Loan program.	(\$1,279,000)	R	(\$1,279,000)	R
90 Principal Fellows Reduces program slots by 10% beginning in FY 2012-13. Total funding remaining for the program in FY 2012-13 will be \$3,258,000.			(\$362,000)	R
91 Future Teachers Scholarship-loan Eliminates the remaining budget of the Future Teachers Scholarship-loan, which was abolished in 2009.	(\$455,000)	R	(\$455,000)	R

UNC System Page F 14

House Subcommittee on Education	FY 11-12		FY 12-13	Ī
92 Health, Science, and Mathematics Scholarship-loan Shifts the portion of program funding previously provided from the Escheat Fund to General Fund support. Total program funding will remain at \$1,922,779.	\$1,100,000	R	\$1,100,000	R
93 Board of Governors Medical Scholarship-loan Shifts the portion of program funding previously provided from the Escheat Fund to General Fund support. Total program funding will remain at \$1,869,180.	\$645,000	R	\$645,000	R
94 Board of Governors Dental Scholarship-loan Shifts the portion of program funding previously provided from the Escheat Fund to General Fund support. Total program funding will remain at \$939,160.	\$450,239	R	\$450,239	R
95 Nurse Education Scholarship-loan Shifts the portion of program funding previously provided from the Escheat Fund to General Fund support. Total program funding will remain at \$867,756.	\$800,000	R	\$800,000	R
96 Teacher Assistant Scholarship Fund Shifts the portion of program funding previously provided from the Escheat Fund to General Fund support. Total program funding will remain at \$814,714.	\$600,000	R	\$600,000	R
otal Legislative Changes	(\$413,663,591)	R	(\$402,987,328)	R
	(\$33,453,741)	NR	(\$44,011,882)	NR
otal Position Changes	309.80 209		205.80	
Revised Budget	\$2,440,375,132 \$2,439,73		\$2,439,731,176	

UNC System Page F 15


NC Community College System – T	rust – Ger	ust – General Budget Code:		66801
	FY 2011-12		FY 2012-13	
Beginning Unreserved Fund Balance	\$5,919,657		\$187,745	
Recommended Budget				
Requirements	\$26,282,132		\$26,282,132	
Receipts	\$26,282,132		\$26,282,132	
Positions	0.00		0.00	
Legislative Changes				
Requirements:				
NC Community College Grant Program	\$2,518,798	R	\$2,518,798	R
Increases the annual appropriation from the Escheats Fund by \$2.5 million, for a total	\$0	NR	\$0	NR
program budget of \$16.5 million per year.	0.00		0.00	
Community College Grant Program Fund Balance	\$0	R	\$0	R
Appropriates the program's fund balance, which will be transferred to the Escheats Fund.	\$5,731,912	NR	\$0	NR
	0.00		0.00	
Correction to Base Budget	(\$11,648,356)	R	(\$11,648,356)	R
Corrects an error in the Governor's recommended budget for the total requirements	\$0	NR	\$0	NR
in Budget Code 66801, Fund 6102.	0.00		0.00	
Subtotal Legislative Changes	(\$9,129,558)	R	(\$9,129,558)	R
	\$5,731,912	NR	\$0	NR
	0.00		0.00	
Receipts:	¢2 510 700	D	¢2 510 700	D
NC Community College Grant Program Increases receipts from the Escheats Fund by \$2.5 million. Total program receipts will be \$16.5 million per year.	\$2,518,798 \$0	R NR	\$2,518,798 \$0	R NR

House Subcommittee on Education


	FY 2011-12		FY 2012-13	
Correction to Base Budget	(\$11,648,356)	R	(\$11,648,356)	R
Corrects an error in the Governor's recommended budget for the fund balance receipts in Budget Code 66801, Fund 6102.	\$0	NR	\$0	NR
Subtotal Legislative Changes	(\$9,129,558)	R	(\$9,129,558)	R
	\$0	NR	\$0	NR
Revised Total Requirements	\$22,884,486		\$17,152,574	
Revised Total Receipts	\$17,152,574		\$17,152,574	
Change in Fund Balance	(\$5,731,912)		\$0	
Total Positions	0.00		0.00	
Unappropriated Balance Remaining	\$187,745		\$187,745	

Community Colleges

Page F 17



HEALTH & WAR HUMAN SERVICES Section G



Health and Human Services

GEN	١E	RAL	. Fl	JND
-----	----	-----	------	-----

	FY 11-12		FY 12-13	
Recommended Budget	\$4,927,739,648		\$4,928,125,764	
Legislative Changes				
(1.0) Division of Child Development				
1 Pre-kindergarten Funds Transfer Transfers \$65,011,651 from the Department of Public Instruction to Department of Health and Human Services to operate a pre-kindergarten program within the Division of Child Development. Additionally, lottery funds will be allocated in the amount of \$63,135,709 for the continued payment of a high quality pre-kindergarten program. Sec. 10.7	\$65,011,651	R	\$65,011,651	R
2 TANF Funding Replaces State funds for child care subsidy with one time TANF funds. This reduction does not result in loss of services.	(\$6,352,644)	NR	(\$6,352,644)	NR
3 Smart Start Reduces the Smart Start budget by 20%, leaving \$150M available to support activities. Sec. 10.5	(\$37,600,000)	R	(\$37,600,000)	R
4 TEACH Program Swaps federal Child Care Development Fund Block Grant with state funds for the program. Sec. 10.60 (a)	(\$3,800,000)	R	(\$3,800,000)	R
5 Social Services Administrative Support Reduces the allowance for County Departments of Social Services administrative allowance from 5% to 4%. This leaves \$16.4M County Departments of Social Services may use to support administrative costs. Sec. 10.60 (a)	(\$3,195,581)	R	(\$3,195,581)	R
6 Post-Secondary Education Reduces child care subsidy funding available for post- secondary education. This reduction will change the existing policy from allowing individuals to receive subsidy for 24 months to 20 months. The combination of changing various policies (items 6-9) will result in a net reduction of \$9.7M, leaving approximately \$54M. Sec. 10.1 (c)(5)	(\$7,052,797)	R	(\$7,052,797)	R

House Subcommittee on Health and Human Services	FY 11-12		FY 12-13]
7 More At Four Match Discontinues payment for the instructional day of More At Four students by child care subsidy funds. The combination of changing various policies (items 6-9) will result in a net reduction of \$9.7M, leaving approximately \$54M.	(\$1,305,008)	R	(\$1,305,008)	R
8 Facility Registration Fees Discontinues payment for child care centers' registration fees by child care subsidy funds. The combination of changing various policies (items 6-9) will result in a net reduction of \$9.7M, leaving approximately \$54M. Sec. 10.1 (c)(4)	(\$360,570)	R	(\$360,570)	R
9 Transportation Services Discontinues payment for transportation services with subsidy funds. The combination of changing various policies (items 6-9) will result in a net reduction of \$9.7M, leaving approximately \$54M. Sec. 10.1 (c)(4)	(\$1,001,718)	R	(\$1,001,718)	R
(2.0) Division of Mental Health, Developmental Disabilities, and Substance Abuse Services				
10 Management Funding Reduction Reduces community service funds by 2%; this reduction continues a non-recurring reduction made in FY2010-11. These funds have not been used to pay for services. There is currently \$350M in state funding to pay for services managed through Local Management Entities.	(\$7,180,807)	R	(\$7,180,807)	R
11 Advocacy Positions	(\$158,045)	R	(\$158,045)	R
Eliminates seven vacant advocacy positions located throughout facilities and/or community settings. There are 56 positions remaining after this reduction; this is an 11% reduction in number of positions for advocacy.	-7.00		-7.00	
12 Community Services Funds Reduces Community Services funds by \$20M for FY2011-12. This reduction combined with the Management Funding Reduction leaves \$323M of state funds available for purchase of services through Local Management Entities. This reduction is an 8% reduction in this budget. Sec. 10.11(a)	(\$20,000,000)	NR		
13 Child and Family Support Teams Eliminates funding for coordinator positions located in 15 Local Management Entities. These positions have supported the Child and Family Team Pilot Program. Funds within Division of Social Services for this pilot is also being eliminated within this budget.	(\$523,638)	R	(\$523,638)	R
14 North Carolina High School Athletic Association Eliminates the grant-in-aid for the North Carolina High School Athletic Association.	(\$369,435)	R	(\$369,435)	R

House Subcommittee on Health and Human Services	FY 11-12	FY 12-13		
15 Community Services Funds - Swap Replaces Community Services Funds with Local Management Entities' Fund Balance for FY2011-12. There was approximately \$210M in fund balances among 17 Local Management Entities, of which \$65M was defined as undesignated and unreserved. This reduction is to come from the undesignated/unreserved funding and not further reduce community services. Sec. 10.11 (d)	(\$25,000,000)	NR		
16 Information Technology Reserve Eliminates the funding for the information technology account that is used to fund the facilities' information technology systems upgrade.	(\$5,100,390)	R	(\$5,100,390)	R
(3.0) Division of Central Management and Support				
17 Division of Information Resource Management - Contracts Eliminates recurring funding for the DIRM Contracts. Funding for FY2012-13 is pending the findings and recommendations of a Continuation Review.	(\$5,599,390) \$5,599,390	R NR	(\$5,599,390)	R
18 Community Health Centers Reduces funding available for grants to community health centers. Grants are awarded on a multi-year basis; this reduction represents the new grants to be awarded in FY2011-12. There will be \$5M remaining for grants.	(\$1,452,527)	R	(\$1,452,527)	R
19 Loan Repayment Program - Federal Receipts Replaces state funds with increased federal funds available for the loan repayment program. The total program has approximately \$1.4M in funds.	(\$458,395)	R	(\$458,395)	R
20 Information Resource Management - Operating Budget Reduces excess operating funds within the Division of Resource Management.	(\$550,556)	R	(\$550,556)	R
21 Position Eliminations - Office of the Controller	(\$76,215)	R	(\$76,215)	R
Eliminates two positions, one due to transfer of the Residential Schools to Department of Public Instruction and one within Purchase of Medical Care Section.	-2.00		-2.00	
22 Department Wide Administrative Efficiencies	(\$1,000,000)	R	(\$1,000,000)	R
Reduces funds and positions available within the Department of Health and Human Services.	-25.00		-25.00	
23 Non-profit Reductions Reduces grants-in-aid and contract funding for non-profits by \$5M. There is currently \$75M in state funds for non-profits and this reduction represents 6.6% of state funding.	(\$5,000,000)	R	(\$5,000,000)	R
24 Migrant Fee for Service Program Reduces the program funds for the Migrant Purchase of Medical Care Program; the federal funds will continue. There remains approximately \$2.8M in this program.	(\$736,145)	R	(\$736,145)	R

House Subcommittee on Health and Human Services	FY 11-12		FY 12-13]
25 NC Care Line Eliminates funding and positions for the NC Care Line.	(\$380,478) -11.00	R	(\$380,478) -11.00	R
26 Information Resource Management - Conversion of Contracts to Employees Reduces the contractual services line item within Division of Resource Management. This reduction represents cost-savings realized from converting 78 Information Technology Contractors to state employees.	(\$1,360,982)	R	(\$1,360,982)	R
27 Vacant Positions Eliminates vacant positions and reduces divisions' budgets throughout the Department of Health and Human Services for a savings of \$6.5M. There are over 1,600 positions vacant.	(\$6,500,000)	R	(\$6,500,000)	R
28 Budgeting Receipts - Information Resource Management Replaces state appropriations within Division of Resource Management (\$410,225) and throughout Central Management and Support (\$151,000) with over-realized receipts.	(\$561,225)	R	(\$561,225)	R
(4.0) Division of Public Health				
29 Division of Environmental Health Transfer Transfers \$13,485,365 from the Department of Environment and Natural Resources to the Department of Health and Human Services to operate various programs and activities that comprised the Division of Environmental Health. In effecting this transfer, the following activities are being eliminated: 1) Public Health Pest Management Section, and 2) the Private Well Program, WaDE Program, and Quality Assurance of the On-Site Water Protection Section.				
30 Early Intervention	(\$3,118,046)	R	(\$3,118,046)	R
Requires the Division of Public Health to implement several administrative efficiencies, including: 1) elimination of 10 vacant positions; 2) reducing the contract to the Charlotte-Child Development Service Agency (a reduction that can be made up by its implementing Medicaid cost-settlement); and 3) other administrative efficiencies. The program will continue to be funded at nearly \$80 million annually, with a combination of federal and state funds.	-11.00		-11.00	
31 Office of Minority Health Reduces the administrative staff within the Office of Minority Health with little or no impact on the Division's ability to direct this program or provide technical assistance to Local Health Departments in striving to eliminate health disparities.	(\$302,262)	R	(\$302,262) -4.00	R
·				

House Subcommittee on Health and Human Services	FY 11-12		FY 12-13	<u></u>
32 Consolidate Healthy Carolinians and Health Education Integrates the activities of the Office of Healthy Carolinians and Health Education into the duties of other personnel in the Division of Public Health. The Division will continue to provide technical assistance to local communities in support of the Governor's Task Force on Healthy Carolinians.	(\$571,447) -10.00	R	(\$571,447) -10.00	R
33 Local Health Department Accreditation Continues funding for the Accreditation program at a level comparable to FY 2010-11 (\$375,000). This allows the program to be funded at a maintenance level.	(\$400,000)	R	(\$400,000)	R
(5.0) NC Health Choice				
34 Modify Health Choice Services Modifies and ensures the clinical appropriateness of several Health Choice Services, including: 1) Elimination of long-term care, hearing services, and non-emergency transportation; 2) Reduction of dental benefits; and 3) Assurance of evidence-based treatment.	(\$650,000)	R	(\$900,000)	R
35 Benchmark Health Choice to Medicaid Benchmarks Health Choice services to Medicaid including the amounts, types, and reimbursement rates. The exception is that Health Choice will not be benchmarked to Medicaid's Early Periodic Screening, Diagnosis, and Treatment Program.	(\$125,000)	R	(\$350,000)	R
36 Targeted Rate Adjustments Adjusts Medicaid provider reimbursement rates. The Division of Medical Assistance will adjust provider reimbursement rates that are above regional rates, or where analysis indicates an adjustment is warranted and appropriate.	(\$225,000)	R	(\$250,000)	R
37 Strengthen and Restructure Program Integrity Budgets savings to be realized by the Division of Medical Assistance as a result of restructuring and modernizing its program integrity and fraud and abuse operations to enhance recoveries and avoid overpayments. Complementary savings are expected in the Health Choice program.	(\$500,000)	R	(\$666,667)	R
Reduces State costs in the Division of Medical Assistance by re-establishing the care and utilization management services of the Community Care of North Carolina program-both Networks and Physician of Health Choice recipients. A per member per month payment will be made to physicians and networks. The cost will be offset by better management of services and improved clinical outcomes which lead to reduced state costs.	(\$4,255,235)	R	(\$4,489,274)	R

House Subcommittee on Health and Human Services	FY 11-12		FY 12-13	
39 Health Choice Adjustment Adjusts funding for Health Choice to reflect the changes in the consumption and mix of services, and payment to costsettled health care providers. The policy of open enrollment will continue in FY 2011-12 and is projected to increase enrollment to approximately 148, 203 children. Open enrollment will continue in FY 2012-13, but at a moderated rate.	(\$3,166,254)	R	\$2,000,000	R
(6.0) Division of Medical Assistance				
40 Medicaid Provider Assessments Levies an assessment of up to 5.5%, consistent with Federal Regulations, on willing Medicaid healthcare providers. Currently, the list of providers includes: Hospitals, Critical Access Behavioral Health Agencies (CABHA), and Community Alternative Programs for Mentally Retarded (CAP/MR). A portion of the assessment will be retained by the State. The current 5.5% assessment on Nursing Homes is not affected.	(\$60,183,120)	R	(\$62,798,614)	R
41 Adjust Assessment on Nursing Facilities to 6% Adjusts the assessment rate on Nursing Facilities upward to 6.0%, as allowed by Federal regulations, effective October 1, 2011, by adjusting the appropriate totals accordingly.	(\$7,926,122)	R	(\$10,568,163)	R
42 Implement Pregnancy Home Model Budgets savings to be achieved from the March 2011 implementation of a collaborative effort between Community Care of North Carolina Networks and Local Health Departments to improve the quality of perinatal care and ensure that high- risk pregnant women receive the care and case management required. The improved birth outcomes, especially the prevention premature births will reduce state expenditures incurred by the Division of Medical Assistance.	(\$528,960)	R	(\$3,457,596)	R
43 Health Homes for Chronically III Budgets revenue from the increased federal matching rate for the Health Homes for Chronically III Program. The Division of Medical Assistance is taking advantage of the two-year Federal program to enhance comprehensive care management for Medicaid recipients with co-occurring illnesses, including a chronic health condition and severe and persistent mental health condition. The Federal matching rate for this program, during the two-years, is 90%, versus the current rate of approximately 65%.	(\$16,146,384)	NR	(\$24,739,541)	NR
44 Strengthen and Restructure Program Integrity Budgets anticipated savings from the Division of Medical Assistance efforts to reduce, if not eliminate, fraud and abuse in the Medicaid program by restructuring and modernizing current policies and efforts. Through policy and staffing changes and technology improvements state administrative costs will be reduced, while avoiding over payments and improving the recovery of funds.	(\$16,000,000) -30.00	R	(\$23,000,000) -40.00	R

House Subcommittee on Health and Human Services	FY 11-12		FY 12-13]
45 Generic Substitution for Off-Patent Drugs Budgets anticipated savings in FY 2012-13. In the next 12 months several brand-name drugs are scheduled to go off patent, leading to generic drug substitution savings in FY 2012-13.			(\$7,000,000)	R
46 Modify Pharmacy Services Budgets savings to be realized by the Division of Medical Assistance through several actions, including: 1) Better management of drug rebates, 2) Ensuring Medicare Part D correctly reimburses Medicaid, 3) Elimination of automatic refills, and 4) For flexibility to modify dispensing fees.	(\$10,845,441)	R	(\$14,436,600)	R
47 Modify Generic Prescription Dispensing Rates Revises generic drug dispensing rates to increase the rate of generic drugs within the Medicaid Program.	(\$18,200,000)	R	(\$29,000,000)	R
48 Behavioral Health Medicaid 1915 b/c Waiver Expands the capitated behavioral health program to additional Local Management Entities (LMEs).	(\$10,537,931)	R	(\$52,551,082)	R
49 DHHS Savings Through Community Care of North Carolina (CCNC) Budgets savings to be achieved by DHHS, in conjunction with CCNC Networks and North Carolina Community Care, Inc., through the cooperation of Medicaid health care providers. To the extent these savings are not achieved, DHHS is to undertake whatever actions necessary to affect the savings, including: 1) Reducing provider rates, and 2) Eliminating or reducing the level or duration of optional Medicaid services.	(\$90,000,000)	R	(\$90,000,000)	R
50 Modify Optional and Mandatory Services Budgets savings to be achieved by the Division of Medical Assistance through adjustments to mandatory and optional Medicaid services. These changes include the following services: Optical, Durable Medical Equipment, Specialized Therapies, Home Health, Dental, and a variety of other services. In the event, these savings are not fully achieved, the elimination of optional service requirements may be required.	(\$16,508,903)	R	(\$22,072,343)	R
51 Eliminate Inflationary Increases Eliminates automatic inflation increases for Medicaid providers. The Division of Medical Assistance is not to authorize any inflationary increases to Medicaid provider rates during the 2011-13 biennium, except as provided for in Section 10.43.	(\$62,853,775)	R	(\$130,874,505)	R
52 Adjust Provider Rates Reduces Medicaid provider reimbursement rates. The Division of Medical Assistance is to reduce Medicaid provider rates by 2%, except as provided for in Section 10.46.	(\$46,420,718)	R	(\$46,458,260)	R


FY 11-12		FY 12-13	
		\$109,693,468	R
\$1,792,559)	NR	(\$1,792,559)	NR
(\$420,804)	R	(\$420,804)	R
\$5,040,000)	R	(\$5,040,000)	R
(\$103,997)	R	(\$103,997)	R
-2.00		-2.00	
\$5,473,985)	R	(\$5,473,985)	R
	\$1,792,559) (\$420,804) \$5,040,000) (\$103,997) -2.00	\$1,792,559) NR (\$420,804) R \$5,040,000) R (\$103,997) R -2.00	\$1,792,559) NR (\$1,792,559) (\$420,804) R (\$420,804) \$5,040,000) R (\$5,040,000) (\$103,997) R (\$103,997) -2.00 -2.00

Continues the reduction in general funds to county departments of social services from the previous biennium. This action eliminates the State general fund contribution to county social services departments to offset the cost of administering public assistance programs. The administrative cost of these programs is shared evenly by the federal and county governments.

House Subcommittee on Health and Human Services	FY 11-12	Ī	FY 12-13	
Frioritize Adult Day Care Funding for Ages 18 to 59 Reduces the State Adult Day Care Fund. Revises the policy regarding the age of persons eligible to receive Fundsupported day care services, with priority given to adults ages 18 - 59. Services will remain available to individuals 60 and older through the Home and Community Block Care Block Grant.	(\$1,106,000)	R	(\$1,106,000)	R
60 Use Social Services Block Grant (SSBG) to Support Adult Protective Services Replaces State funds with federal funds by requiring all counties to use federal SSBG funds to provide adult protective services. This will require 52 counties to begin using their SSBG allocations to provide this mandated service. Sec. 10.60 (a)	(\$2,000,000)	R	(\$2,000,000)	R
61 Eliminate State Abortion Fund Eliminates funding for the State Abortion Fund.	(\$50,000)	R	(\$50,000)	R
Sec. 10.53				
62 Reduce NC Reach Scholarship Funds Reduces the budget for the NC Reach post-secondary education program by 50%, \$1,584,125, maintaining the program at the FY 2010-11 funding level. Sec. 10.54 (a)	(\$1,584,125)	R	(\$1,584,125)	R
63 Replace Division Admin Funds with Federal Block Grant Replaces State funding for the Division of Social Services administrative costs with federal TANF Block Grant funds. Sec. 10.60 (a)	(\$1,389,084)	R	(\$1,389,084)	R
(9.0) Division of Aging and Adult Services				
64 Replace Funding for Long-Term Care Constituent Advocate Program Replaces State funds with federal Civil Monetary Penalty proceeds to support the Long-Term Care Ombudsman Program, which advocates for the elderly.	(\$200,000)	R	(\$200,000)	R
65 Eliminate Volunteer Program Development Eliminates funds for the Volunteer Development Program, one of 18 services funded through the Home and Community Care Block Grant. Currently, only 11 counties elect to provide this service.	(\$200,000)	R	(\$200,000)	R

Revised Budget	\$4,462,222,541		\$4,455,162,933	}
Total Position Changes	-122.00		-132.00	
Total Legislative Changes	(\$399,756,982) (\$65,760,125)	R NR	(\$438,010,159) (\$34,952,672)	R NR
69 Reduce Basic Support Program Replaces a portion of the State funds for the Basic Support Program with unspent federal funds.	(\$2,067,928)	NR	(\$2,067,928)	NR
68 Reduce Independent Living Program Reduces State funding for independent living services by 13%. Services will continue to be prioritized so as to avoid institutional care.	(\$1,774,021)	R	(\$1,774,021)	R
67 Eliminate Recreational Therapists Services Eliminates recreational therapist services available in only five cities across the state. Four of the five positions to be eliminated are vacant.	(\$284,501)	R	(\$284,501)	R
(11.0) Division of Vocational Rehabilitation	(0001 70)	_	(0001 =0.1)	_
Hard of Hearing 66 Division Consolidation Consolidates the Divisions of Services for the Blind, Services for the Deaf and Hard of Hearing, and Vocational Rehabilitation Services to create the Division of Blind, Deaf/Hard of Hearing, and Rehabilitation Services, effective January 1, 2012. Savings will be achieved through reductions in staff, leased space, and other administrative/overhead costs associated with the three divisions. Sec. 10.57	(\$500,000) -15.00	R	(\$500,000) -15.00	R
(10.0) Divisions of Services for the Blind and Services for the Deaf and	,	_	•	
House Subcommittee on Health and Human Services	FY 11-12		FY 12-13	

NATURAL & ECONOMIC RESOURCES Section H



Agriculture and Consumer Services

GE	NF	RA	VI.	FU	IN	Г
\sim		1 1/-	ν∟		A D	_

Recommended Budget		FY 11-12 \$61,754,014		FY 12-13 \$61,754,014]
Legislative Changes					
Department-wide					
1 Cell Phones Reduces General Fund appropriation for ce Department by 10%. The Department is to number of phones by this percentage as we	reduce the actual	(\$16,722)	R	(\$16,722)	R
2 Longevity Reduces General Fund appropriation for longevity		(\$25,000)	R	(\$25,000)	R
3 Motor Fleet Management Reduces General Fund appropriation for Mc expenditures across the Department by 10% to reduce the actual number of Motor Fleet vehicles by 10% as well.	7. The Department is	(\$127,726)	R	(\$127,726)	R
4 Vacant Positions and Salary Reserve Eliminates 12 vacant positions and fund s Of the eliminated positions, 11 were prop Department and one had been vacant for mo of March 2011. The reduction includes sa for these positions and salary reserve. F include:	posed by the ore than one year as alaries and benefits	(\$824,249) -13.00	R	(\$824,249) -13.00	R
60011803 Research Tech 60011834 Technology Support Analyst 60011858 Lithographic Press Operator III 60011880 Food Compliance Officer I 60011976 Food Inspector 60012083 Veterinarian 60012226 Veterinary Laboratory Asst I 60012592 Research Spec 60012527 Processing Assistant IV 60012095 Veterinarian 60012094 Livestock Compliance Officer 60011911 Chemist Salary Reserve	\$34,923 \$77,114 \$58,413 \$50,736 \$47,631 \$126,818 \$32,834 \$49,593 \$40,649 \$106,463 \$67,706 \$42,294				
Fund shifts one position to the Pesticide Fund:	e Environmental Trust				
60011834 Technology Support Analyst 60011858 Lithographic Press Operator III 60011880 Food Compliance Officer I 60011976 Food Inspector 60012083 Veterinarian 60012226 Veterinary Laboratory Asst I 60012592 Research Spec 60012527 Processing Assistant IV 60012095 Veterinarian 60012094 Livestock Compliance Officer 60011911 Chemist Salary Reserve Fund shifts one position to the Pesticide	\$77,114 \$58,413 \$50,736 \$47,631 \$126,818 \$32,834 \$49,593 \$40,649 \$106,463 \$67,706 \$42,294				

House Subcommittee on Natural and Economic Resources	FY 11-12		FY 12-13	
5 Forest Resources Transfers the Division of Forest Resources from the Department of Environment and Natural Resources to the Department of Agriculture and Consumer Services.				
Reserves & Transfers				
6 State Fair Funds Provides \$1.7 million in General Fund to the Department's State Fair Enterprise Fund. The Governor is expected to use \$2.4 million of this fund's cash balance to meet the requirements of S.L. 2011-15.	\$1,700,000	NR		
Administration				
7 Ag. Development and Farmland Preservation Trust Fund Reduces funding for the Agricultural Development and Farmland Preservation Trust Fund by 15%. This leaves \$1.7 million to be appropriated to the Trust Fund.	(\$300,000)	R	(\$300,000)	R
8 Cooperative Grading Service Charge Reduces General Fund support for the General Administration Division, replacing these funds with \$20,000 paid by the Cooperative Grading Program for budgeting, accounting, and HR services provided by the Division.	(\$20,000)	R	(\$20,000)	R
9 Ag in the Classroom Transfers the appropriation for Ag in the Classroom to Commerce State-Aid. All nonprofits funded by the Natural and Economic Resources Subcommittee will now be funded out of Commerce State-Aid.	(\$22,077)	R	(\$22,077)	R
10 FFA Foundation Transfers the appropriation for the FFA Foundation to Commerce State-Aid. A 15% reduction will be taken when the funds are added into the Commerce State-Aid section, leaving \$37,531. All nonprofits funded by the Natural and Economic Resources Subcommittee will now be funded out of Commerce State-Aid.	(\$44,154)	R	(\$44,154)	R
Agronomics				
11 Soil Testing Fees Implements two fees related to soil testing: (1) A fee for soil tests on samples sent to the Department from outside of North Carolina and (2) a fee for expedited soil testing. The fee for out-of-state soil tests shall not be less than \$5. The expedited service will be for bulk samples and the fee shall not be less than \$100.	(\$50,000)	R	(\$50,000)	R
Food & Drug				
12 Antifreeze Registration Increases the fee for antifreeze registration from \$250 to \$500 for each brand of antifreeze. This fee has not been increased since 1979	(\$75,000)	R	(\$75,000)	R

increased since 1979.

House Subcommittee on Natural and Economic Resources	FY 11-12		FY 12-13]
13 Grade "A" Milk Transfers the Grade "A" Milk program from the Division of Environmental Health within the Department of Environment and Natural Resources to the Division of Food & Drug Protection within the Department of Agriculture and Consumer Services.	\$811,175 7.00	R	\$811,175 7.00	R
Food Distribution				
14 Administrative Position Eliminates one administrative position within the Food Distribution Division. The reduction includes salaries and benefits for this position.	(\$43,235) -1.00	R	(\$43,235) -1.00	R
60012718 Office Assistant III \$43,235				
15 Position to Federal Receipts Transfers funding for one Storeroom Manager from General Fund support to federal receipts. The reduction includes salaries and benefits for this position.	(\$48,608) -1.00	R	(\$48,608) -1.00	R
60012736 Storeroom Manager \$48,608				
Markets				
16 Piedmont Farmers Market Eliminates General Fund support for the Piedmont Farmers Market. This market will now operate as a self-supporting enterprise budgeted in an Enterprise Fund like the Raleigh Farmers Market.	(\$22,000)	R	(\$22,000)	R
17 Lumberton Ag Center and Farmers Market Eliminates recurring funding for the Lumberton Agricultural Center and Farmers Market and makes the funding nonrecurring for FY 2011-12. The Fiscal Research Division will perform a Justification Review of this program.	(\$362,230) \$362,230	R NR	(\$362,230) -6.00	R
Plant Industry				
18 Lime Tonnage Fee Increases the lime tonnage fee from \$0.10 per ton to \$0.50 per ton. This fee has not been increased since 1979.	(\$250,000)	R	(\$250,000)	R
19 Over-realized License Revenue Directs the Plant Industry Division to budget over-realized receipts from business licenses in the Seed and Fertilizer Section.	(\$50,000)	R	(\$50,000)	R
20 Plant Conservation Eliminates General Fund support for the Plant Conservation program and transfers the program to receipts provided by the Natural Heritage Trust Fund. This transfer fund shifts the salary and benefits of one position:	(\$68,481) -1.00	R	(\$68,481) -1.00	R
60012489 Plant Ecologist \$68,481				

House Subcommittee on Natural and Economic Resources	FY 11-12		FY 12-13	
Research Stations				
21 Research Grant Funds Reduces General Fund support for the research stations by \$50,000 and directs the Division to increase receipts from University research grants accordingly. Currently few researchers provide funding to the research stations for the services they provide. Researchers are encouraged to include operating support for the research stations in grant proposals and to compensate the research stations for the services they provide.	(\$50,000)	R	(\$50,000)	R
22 Research Station Continuation Review Eliminates recurring funding for four research stations and makes the funding nonrecurring for FY 2011-12. These research stations - Caswell Research Farm (Kinston, NC), Oxford Tobacco Research Station (Oxford, NC), Umstead Research Farm (Butner, NC), and Border Belt Tobacco Research Station (Whiteville, NC) - are subject to continuation review.	(\$1,621,953) \$1,621,953	R NR	(\$1,621,953) -30.00	R
23 Operating Reduction Reduces operating funds for the Research Stations by approximately 1%.	(\$100,000)	R	(\$100,000)	R
Structural Pest & Pesticide				
24 Sleep Products Transfers the Sleep Products Section of the Division of Environmental Health within the Department of Environment and Natural Resources to the Structural Pest and Pesticide Division within the Department of Agriculture and Consumer Services. The Sleep Products Section has eight FTE; the \$630,337 budget is entirely supported by receipts.				
Vet Services				
25 Administrative Position Eliminates one administrative position from the Division of Veterinary Services. The Division is to determine which position to eliminate. The reduction reflects the average salary and benefits of an administrative position within the Division.	(\$51,990) -1.00	R	(\$51,990) -1.00	R
26 License Fees Increases the license fee for pet shops, public auctions, boarding kennels, and dealers as defined in G.S. 19A-23 from \$50 to \$75. This fee was last increased in 1989.	(\$10,000)	R	(\$10,000)	R
27 Animal Welfare Services Provides funds for the Animal Welfare Services program to support operations.	\$120,000	R	\$120,000	R

House Subcommittee on Natural and Economic Resources	FY 11-12	FY 12-13
Total Legislative Changes	(\$3,252,250) R	(\$3,252,250) R
	\$3,684,183 NR	
Total Position Changes	-10.00	-46.00
Revised Budget	\$62,185,947	\$58,501,764

\sim	h	\sim	-
~	l)	()	ı

Labor

\sim c.		
	\square \bowtie Δ	I
	IERA	L FUNC

Recommended Budget	FY 11-12 \$16,842,679		FY 12-13 \$16,842,679	
Legislative Changes				
Department-Wide				
28 Cell Phones Reduces General Fund appropriation for cell phones across the Department by 10%. The Department is to reduce the actual number of phones by this percentage as well.	(\$4,030)	R	(\$4,030)	R
29 Motor Fleet Management Reduces General Fund appropriation for Motor Fleet Management expenditures across the Department by 10%. The Department is to reduce the actual number of Motor Fleet Management vehicles by this percentage as well.	(\$22,635)	R	(\$22,635)	R
Administration				
30 Operating Budget Reduces the operating budget for the Administration Division.	(\$81,241)	R	(\$81,241)	R
31 IT Operating Budget Reduces the IT operating budget for the Administration Division.	(\$255,000)	R	(\$255,000)	R
32 Vacant Position	(\$48,414)	R	(\$48,414)	R
Eliminates the salary and benefits of 1.0 vacant position:	-1.00		-1.00	
60012904 Labor Library Assistant \$48,414				
Occupational Safety and Health				
33 Agricultural Safety & Health Vacant Position and Salary Reserve	(\$79,339)	R	(\$79,339)	R
Eliminates the salary and benefits of 1.0 vacant Agricultural Safety & Health position and department-wide salary reserve:	-1.00		-1.00	
60013261 Processing Assistant IV (\$53,579) Department-wide salary reserve (\$25,760)				
Standards and Inspections				
34 Mine & Quarry Vacant Position and Salary Reserve Eliminates salary and benefits of 1.0 vacant position in the Mine & Quarry Bureau and department-wide salary reserve:	(\$81,560) -1.00	R	(\$81,560) -1.00	R
60012967 Mine Safety & Health Representative (\$69,900) Department-wide salary reserve (\$11,660)				

Page H 6

Revised Budget		\$15,842,931		\$15,842,931	
otal Position Changes		-9.00		-9.00	
otal Legislative Changes		(\$999,748)	R	(\$999,748)	ı
Department-wide Salary Reserve	\$21,148				
60012982 Deputy Commissioner Standards & Insp.	\$114,402				
60012899 Accounting Technician	\$52,688				
60012897 Administrative Assistant I	\$53,488				
60013001 Executive Assistant I 60012894 Accounting Technician	\$56,190 \$45,991				
support:		-5.00		-5.00	
Shifts the salary and benefits of 5.0 positions	to receipt				
Salary Reserve		,		,	
36 Positions to Receipts and Reduction to Depar	tment-wide	(\$343,907)	R	(\$343,907)	
Operating costs	(\$5,525)				
60013056 Employment Discrimination Investigator Salary reserve	(\$70,116) (\$7,981)				
Eliminates the salary, benefits, salary reserve, operating costs associated with 1.0 vacant posit		-1.00		-1.00	
• •	35 Employment Discrimination Bureau Vacant Position		R	(\$83,622)	
louse Subcommittee on Natural and Economic Resourc	es	FY 11-12		FY 12-13	

Labor Page H 7

Environment & Natural Resources

GENERAL FUND

	FY 11-12	1	FY 12-13	
Recommended Budget	\$188,972,401	_	\$188,972,401	
Legislative Changes				
(1.0) Department-wide				
37 Cell Phones Reduces General Fund appropriation for cell phones across the Department by 15%. The Department is to reduce the actual number of phones by this percentage as well.	(\$67,350)	R	(\$67,350)	R
38 Longevity Reduces General Fund appropriation for longevity across the Department to reflect expected longevity needs.	(\$100,000)	R	(\$100,000)	R
39 Motor Fleet Management Reduces General Fund appropriation for Motor Fleet Management expenditures across the Department by 15%. The Department is to reduce the actual number of Motor Fleet Management vehicles by 15% as well.	(\$265,029)	R	(\$265,029)	R
40 Provide Funding for H.B. 242 (Nat. Gas./Bonds/Fees/Studies) Contingent upon the adoption of H.B. 242, "Nat. Gas./Bonds/Fees/Studies," provides \$100,000 to the Department in order to fulfill the study requirements of the bill. These funds shall come from funds appropriated to Commerce State-aid for the Institute for Regenerative Medicine.				
(1.0) Reserves & Transfers				
41 Drinking Water State Revolving Fund Provides funding to meet the 20% State match requirement for drawing down the maximum available federal funds for the Drinking Water State Revolving Fund for FY 2011-12.	\$7,118,600	NR		
42 Nature Research Center Operating Reserve Provides funds for the operations of the Nature Research Center building. The Center is scheduled to open in the spring of 2012. These funds are to be transferred to the Department of Administration for utilities, custodial services, maintenance, pest control, etc.	\$417,498	R	\$1,253,590	R
43 Nature Research Center Program Operating Reserve Provides the operating funds and staff required to open the Nature Research Center in the spring of 2012.	\$1,465,460 22.00	R	\$2,269,798 22.00	R

House Subcommittee on Natural and Economic Resources	FY 11-12		FY 12-13	
44 Green Square Operating Reserve Provides funds for the operations of the Green Square office building, which DENR plans to move into during the summer of 2011. These funds are to be transferred to the Department of Administration for utilities, custodial services, maintenance, pest control, etc. If H.B. 609 becomes law, \$83,000 for FY 2012-13 of these funds shall be used to implement the bill.	\$956,408	R	\$1,056,408	R
45 Plains Barn Operating Reserve Provides the operating funds and staff needed to operate the plains barn and paddock at the North Carolina Zoo.	\$128,409 1.50	R	\$128,409 1.50	R
		D		D
46 State Park System Operating Reserve Provides the operating funds and staff for a new boat ramp at Kerr Lake State Recreation Area and new facilities and trails at Grandfather Mountain, Gorges, and Deep River State Parks. Since the projects for Kerr Lake State Recreation Area and Gorges State Park will not be complete until later in 2011, positions included for these locations shall have an effective date of April 1, 2012.	\$143,030 5.00	R	\$364,812 5.00	R
47 Grassroots Science Museums Collaborative Transfers the appropriation for the Grassroots Science Museums Collaborative to Commerce State-Aid. A 15% reduction will be taken when the funds are added into the Commerce State-Aid section, leaving \$2,899,885. All nonprofits funded by the Natural and Economic Resources Subcommittee will now be funded out of Commerce State-Aid.	(\$3,411,713)	R	(\$3,411,713)	R
48 Partnership for the Sounds Transfers the appropriation for the Partnership for the Sounds to Commerce State-Aid. A 15% reduction will be taken when the funds are added into the Commerce State-Aid section, leaving \$409,326 recurring. All nonprofits funded by the Natural and Economic Resources Subcommittee will now be funded out of Commerce State-Aid.	(\$481,560)	R	(\$481,560)	R
(1.0) Administration				
49 Vacant Positions	(\$159,051)	R	(\$159,051)	R
Eliminates two positions within the administrative area of the Department. These two positions had been vacant for more than a year as of March 2011. The reduction includes salaries and benefits for these positions.	-2.00		-2.00	

60036049 Departmental Purchasing Agent II \$63,832 60036070 Networking Specialist \$95,219

House Subcommittee on Natural and Economic Resources	FY 11-12		FY 12-13	
50 Office of Environmental Education and Public Affairs Reduces the environmental education responsibilities of the Office of Environmental Education and Public Affairs, with two positions to remain to administer the environmental teacher certification program and serve as a liaison with the Department of Public Instruction.	(\$221,134) -3.00	R	(\$221,134) -3.00	R
60036088 Edu. Dev. Consultant \$65,772 60036090 Edu. Dev. Consultant \$75,019 60036091 Edu. Dev. Consultant \$63,925				
(1.0) Aquariums				
51 Gate Admissions Reduces General Fund support for the aquariums and budgets \$2 million in gate admissions collected by the three aquariums. Currently, all gate admissions are budgeted in a special fund and are used for capital projects, repairs, maintenance, exhibits, etc. Over \$7.5 million from the General Fund will continue to be used to support the aquariums.	(\$2,000,000)	R	(\$2,250,000)	R
(1.0) Conservation Planning & Comm. Affairs				
52 Working Lands Program Eliminates the Working Lands Program and the position associated with this program.	(\$78,195) -1.00	R	(\$78,195) -1.00	R
60036193 Program Development Coordinator \$78,195				
53 Program Staff Eliminates all remaining General Fund support for the Office	(\$279,271)	R	(\$279,271)	R
of Conservation Planning & Community Affairs and replaces these funds with receipts from the Natural Heritage Trust Fund. All operating expenses and the salaries and benefits associated with three positions are transferred to receipts.	-3.00		-3.00	
60036191 Program Dev Coordinator \$80,859 60036192 Program Dev Coordinator \$84,110 60036213 Edu Dev Consultant \$79,213				

\$79,213

60036213 Edu. Dev. Consultant

House Subcommittee on Natural and Economic Resources	FY 11-12		FY 12-13	Ī
(1.0) Forest Resources				
54 Positions to Receipt Support	(\$485,148)	R	(\$485,148)	R
Reduces General Fund support for 13 positions, replacing these funds with receipts. Several of the positions shifted are partial positions; in total, 8.8 FTE are transferred to receipts. Positions and the amount shifted to receipts are listed below:	-8.80		-8.80	
60031721 Office Assistant III \$16,635 (0.4 FTE) 60031762 Office Assistant III \$14,260 (0.4 FTE) 60031781 Office Assistant III \$16,918 (0.4 FTE) 60031786 Office Assistant III \$16,584 (0.4 FTE) 60031808 Office Assistant III \$16,182 (0.4 FTE) 60031919 Office Assistant III \$16,182 (0.4 FTE) 60031944 Office Assistant III \$15,085 (0.4 FTE) 60031995 Forester III \$80,712 (1.0 FTE) 60032202 Extension Educ & Training Spec. \$64,914 (1.0 FTE) 60032214 Forester III \$73,953 (1.0 FTE) 60032220 Forestry Technician \$55,449 (1.0 FTE) 60032221 Forestry Technician \$50,847 (1.0 FTE) 60032224 Accounting Clerk V \$49,336 (1.0 FTE)				
55 Operating Reduction Reduces operating expenses of the Division.	(\$2,648,094)	R	(\$2,748,094)	R
56 Vacant Position Eliminates one vacant position in the Division that had been vacant for more than one year as of March 2011.	(\$31,504) -1.00	R	(\$31,504) -1.00	R
60031683 Cook \$31,504				
57 Turnbull Educational State Forest	(\$87,317)	R	(\$87,317)	R
Replaces General Fund appropriation for the Turnbull Educational State Forest with receipts generated by the Turnbull forest.	-1.00		-1.00	
58 Aviation Base System Directs the Division to transition to a three base system for aircraft. Currently the Division operates nine bases across the State. The Conklin & de Decker report issued in late 2010 recommended the three base system.	(\$40,000)	R	(\$40,000)	R
59 Fund Shift to Receipts Reduces General Fund support for operations by budgeting \$50,000 in expected receipts from DuPont State Forest.	(\$50,000)	R	(\$50,000)	R
(1.0) Marine Fisheries				
60 Operating Expenses Reduces operating expenses across the Division.	(\$168,910)	R	(\$168,910)	R

House Subcommittee on Natural and Economic Resources	FY 11-12		FY 12-13	
61 Operating Expenses to Receipt Support Transfers operating expenses within the Division to commercial fishing receipts.	(\$200,000)	R	(\$200,000)	R
62 Position Changes Eliminates three permanent positions within the Division: one vacant, two filled, and one temporary position.	(\$202,937) -3.00	R	(\$202,937) -3.00	R
Filled 60032651 M.F. Biologist II \$67,900 60032556 M.F. Biologist II \$56,225				
Vacant 60032552 Processing Asst IV \$38,761				
Temporary Position \$40,051				
63 Positions to Receipt Support	(\$297,116)	R	(\$297,116)	R
Transfers the salaries and benefits of six positions to federal grant funds.	-6.00		-6.00	
60032644 Marine Fisheries Biologist II \$52,330 60032649 Marine Fisheries Technician II \$38,586 60032560 Marine Fisheries Biologist II \$62,495 60032650 Marine Fisheries Technician III \$52,789 60032645 Marine Fisheries Technician II \$38,586 60032642 Marine Fisheries Biologist II \$52,330				
64 Columbia Office Closes the Columbia Office of the Division of Marine Fisheries. This reduction includes rent and operating expenses associated with the office.	(\$55,902)	R	(\$55,902)	R
65 River Herring Program Reduces funding for river herring research. This reduction leaves approximately \$65,000 and one position to continue to monitor river herring.	(\$85,000)	R	(\$85,000)	R
66 Oyster Sanctuary Program Eliminates funding for the Oyster Sanctuary Program.	(\$1,451,778)	R	(\$1,451,778)	R
67 Shellfish Rehabilitation Program Reduces funding for the Shellfish Rehabilitation program, leaving \$315,000 to support the Oyster Shell Recycling program and oyster sanctuary construction projects. This reduction reduces operating funds.	(\$260,000)	R	(\$260,000)	R
68 Fishery Resource Grant Program Reduces the Fishery Resource Grant Program. This program is funded by the Division of Marine Fisheries but is operated by the SeaGrant program at North Carolina State University.	(\$200,000)	R	(\$200,000)	R

House Subcommittee on Natural and Economic Resources	FY 11-12		FY 12-13	
69 Shellfish Mapping Program Eliminates the Shellfish Mapping Program and the nine positions associated with the program. This reduction eliminates all operating funds as well as all salaries and benefits for these positions.	(\$562,335) -9.00	R	(\$562,335) R	ł
60032700 M.F. Biologist II \$55,582 60032711 M.F. Technician III \$54,305 60032712 M.F. Technician II \$40,200 60032713 M.F. Technician II \$39,328 60032714 M.F. Technician II \$38,896 60032771 M.F. Technician II \$40,200 60032772 M.F. Technician II \$43,584 60032774 M.F. Technician II \$38,586 60032773 M.F. Technician II \$38,896				
70 Shellfish Sanitation and Recreational Water Quality	\$1,772,789	R	\$1,772,789 R	ł
Moves the Shellfish Sanitation and Recreational Water Quality program from the Division of Environmental Health to the Division of Marine Fisheries.	23.00		23.00	
(1.0) Museum of Natural Sciences				
71 Position Changes	(\$504,469)	R	(\$504,469) R	?
Eliminates nine positions within the Division, eight filled and one vacant. This reduction includes the salaries and benefits of these positions.	-9.00		-9.00	
Filled 60035038 Natural Science Curator I \$47,502 60035013 Art Exhibit Design Technician \$48,617 60034968 Art Exhibit Design Technician \$46,310 60034981 Natural Science Research Curator II \$78,225 60034980 Natural Science Research Curator II \$62,733 60034979 Natural Science Curator III \$98,834 60034966 Maintenance Mechanic II \$40,018 60035016 Administrative Assistant I \$39,936				
Vacant				
60035050 Natural Science Curator I \$42,294				
72 Temporary Wages Reduces temporary wages in the Division.	(\$289,732)	R	(\$189,732) R	ł
73 Prairie Ridge Eco-Station	(\$286,918)	R	(\$286,918) R	₹
Eliminates recurring funding for the Prairie Ridge Eco- Station and makes the funding nonrecurring for FY 2011-12. This program is subject to continuation review.	\$286,918	NR	-4.00	
(1.0) North Carolina Zoo				
74 Operating Expenses Reduces General Fund operating expenses at the NC Zoo by approximately 6.5%. The NC Zoo may offset this reduction by increasing fees for gate admissions by \$2.	(\$806,396)	R	(\$806,396) R	ł

House Subcommittee on Natural and Economic Resources	FY 11-12		FY 12-13	
75 Operations to Receipt Support Budgets \$493,604 in receipts generated by the NC Zoo from revenue sources such as gate admissions, carousel rides, and stroller rentals. These receipts are over-realized and are currently deposited into the Special Zoo Fund.	(\$493,604)	R	(\$493,604)	R
76 Gift Shops	(\$603,198)	R	(\$603,198)	R
Outsources at least three gift shops operated by the North Carolina Zoo. Outsourcing the NC Zoo's gift shops will eliminate six filled positions and one vacant position.	-7.00		-7.00	
60033433 Sales Manager I \$33,260 60033304 Sales Manager I \$32,505 60033404 Sales Manager I \$34,235 60033403 Sales Manager II \$35,133 60033402 Sales Manager II \$36,506 60033459 Stock Clerk I \$34,203 60033405 Sales Manager I \$32,505				
77 Vacant Positions	(\$68,846)	R	(\$68,846)	R
Eliminates two positions in the Division that had been vacant for more than one year as of March 2011. This reduction includes the salaries and benefits for these positions.	-2.00		-2.00	
60033308 Grounds Worker \$32,505 60033295 Vehicle Operator II \$36,341				
(1.0) Parks & Recreation				
78 Operating Expenses Transfers \$6 million in Parks and Recreation Trust Fund receipts to the Division of Parks and Recreation to support park operations for the biennium.	(\$6,000,000)	NR	(\$6,000,000)	NR
79 Operation Reduction Reduces operating expenses for the Division of Parks and Recreation.	(\$1,012,500)	R	(\$1,012,500)	R
(1.0) Soil & Water Conservation				
80 Operating Reduction Reduces operating expenses in the Division.	(\$28,719)	R	(\$28,719)	R
81 Filled Positions	(\$105,990)	R	(\$105,990)	R
Eliminates the salary and benefits of two filled positions in the Division.	-2.00		-2.00	
60032335 Environmental Specialist \$53,355 60032377 Info & Communication Spec. I \$52,635				

House Subcommittee on Natural and Economic Resources	FY 11-12		FY 12-13	
82 Soil & Water Conservation Districts Reduces funding for soil and water conservation districts by \$708 per district. This reduction cuts local matching funds by 10%, or \$400 per district. The remainder of the reduction is from funds provided for subsistence expenses for local Supervisors. This reduction means that lunch will no longer be reimbursed on days when the local district boards meet.	(\$68,000)	R	(\$68,000)	R
83 Ag Cost Share Program Reduces funding for the financial assistance portion of the Ag Cost Share program by nearly 27%, leaving \$3.2 million in recurring funds.	(\$1,197,834)	R	(\$1,197,834)	R
84 Routine Animal Operating Inspections	(\$472,725)	R	(\$472,725)	R
Ends the routine operating inspections of animal operations performed by the Division. Both the Division of Soil & Water Conservation and the Division of Water Quality inspect these operations. This reduction eliminates seven positions, their salaries and benefits, and associated operating costs. Two positions remain to provide technical assistance, conduct voluntary inspections, and respond to critical emergencies.	-7.00		-7.00	
60032353 Env. Specialist \$60,358 60032354 Env. Specialist \$51,649 60032355 Env. Program Supervisor II \$83,575 60032358 Engineer \$61,444 60032359 Env. Specialist \$51,649 60032366 Env. Specialist \$53,698 60032356 Env. Specialist \$56,222				
85 Cooperative Soil Survey Program	(\$105,352)	R	(\$105,352)	R
Reduces operating funds and positions that support the Cooperative Soil Survey Program. This program conducts soil surveys that show the nature and distribution of various kids of soil within a county and are used on a technical basis for land use decisions. This activity will now be carried out by local governments and the USDA Natural Resource Conservation Service. One position remains to provide technical assistance to local governments.	-2.00		-2.00	
60032322 Soil Specialist \$52,676 60032324 Soil Specialist \$52,676				
86 Animal Waste Pilot Program	(\$51,880)	R	(\$51,880)	R
Ends the Animal Waste Pilot Program extended in S.L.2009-84. The pilot program currently operates in four counties (Pender, Jones, Columbus, and Brunswick) and is scheduled to sunset in September of 2011. There is one position associated with this program. This reduction includes salary and benefits for this position.	-1.00		-1.00	

60032357 Environmental Specialist \$51,880

House Subcommittee on Natural and Economic Resources	FY 11-12		FY 12-13	
(2.0) Coastal Management				
87 Positions to Receipt Support	(\$314,075)	R	(\$314,075)	R
Shifts the salary and benefits of 5.0 positions to receipt support:	-5.00		-5.00	
60031539 Office Assistant IV \$47,372 60031553 District Planner \$61,397 60031533 Asst Major Permit Coordinator \$63,651 60031546 Rule Making & Policy Analyst \$68,840 60031601 Compliance & Enforcement Field Rep. \$72,815				
88 Raleigh Office	(\$109,523)	R	(\$109,523)	R
Closes the Raleigh Office of the Division of Coastal Management and eliminates 1.0 filled receipt-supported position. The Department shall fund shift other positions and operating costs within the Division to be supported by these federal receipts.	-1.00		-1.00	
60031545 Asst Dir For Policy & Planning \$109,523				
(2.0) Environmental Assistance and Outreach				
89 Filled Position	(\$113,994)	R	(\$113,994)	R
Eliminates the salary and benefits of 1.0 filled position: 60035066 Environmental Program Manager \$113,994	-1.00		-1.00	
(2.0) Environmental Health				
90 Positions Eliminated and Shifted to Receipt Support	(\$389,938)	R	(\$389,938)	R
Eliminates the salary and benefits of 3.0 positions:	,			
Filled: 60034261 Administrative Assistant I \$49,013 60034543 Administrative Assistant I \$41,867	-6.50		-6.50	
Vacant: 60034466 Extension Educ & Training Spec III \$56,780				
and fund shifts 3.50 positions to receipt support:				
60034300 Nurse Consultant (1.0 FTE) \$74,315 60034293 Enviro. Health Regional Spec. (1.0 FTE) \$65,844 60034495 Enviro. Program Supervisor (0.25 FTE) \$19,821 60034298 Technology Support Analyst (1.0 FTE) \$61,118 60034255 Environmental Program Supv I (0.25 FTE) \$21,180				

House Subcommittee on Natural and Economic Resources	FY 11-12		FY 12-13]
91 Public Water Supply Positions Eliminates the salary and benefits of 2.0 vacant positions in the Public Water Supply Section:	(\$202,628) -3.00	R	(\$202,628) -3.00	R
60034405 Environmental Senior Specialist \$59,750 60034392 Engineer \$98,022				
and 1.0 filled position in the Division Finance Office: 60034413 Accounting Technician \$44,856				
92 Public Water Supply Program Transfers the Public Water Supply Program to the Division of	(\$767,918)	R	(\$767,918)	R
Water Resources.	-8.80		-8.80	
93 On-Site Quality Assurance Program	(\$69,792)	R	(\$69,792)	R
Eliminates funding for the On-Site Quality Assurance Program and its 1.0 position:	-1.00		-1.00	
60034368 Environmental Health Regional Specialist \$69,792				
94 Wastewater Discharge Elimination Program	(\$160,594)	R	(\$160,594)	R
Eliminates operating funding for the Wastewater Discharge Elimination Program and its 2.0 filled positions:	-2.00		-2.00	
60034370 Environmental Senior Specialist \$55,541 60034306 Environmental Program Supervisor I \$75,547				
95 Tick Control Program	(\$139,499)	R	(\$139,499)	R
Eliminates operating funding for the Tick Control Program and its 1.0 filled position:	-1.00		-1.00	
65001605 Environmental Senior Specialist \$58,072				
96 Vector Control Program Eliminates operating funding for the Vector Control Program	(\$391,311)	R	(\$391,311)	R
and its 4.5 filled positions:	-4.50		-4.50	
60034360Enviro. Senior Specialist(1.0 FTE) \$72,64460034361Enviro. Senior Specialist(1.0 FTE) \$59,79860034359Enviro. Program Consultant(1.0 FTE) \$84,63760034363Enviro. Program Consultant(1.0 FTE) \$88,21460034358Pub. Health Pest Mgmt Sec. Chief (0.5 FTE) \$23,949				
97 Private Well Program	(\$278,129)	R	(\$278,129)	R
Eliminates operating funding for the Private Well Program and 4.0 filled positions:	-4.00		-4.00	
60034257 Environmental Program Supervisor II \$73,531 60034539 Environmental Health Regional Specialist \$63,332 60034541 Environmental Health Regional Specialist \$58,246 60034305 Processing Assistant IV \$38,180				

House Subcommittee on Natural and Economic Resources	FY 11-12		FY 12-13	Ī
98 Sleep Products Program Transfers the Sleep Products Program to the Department of Agriculture and Consumer Services. This program's expenditures of \$630,337 and 8.0 positions are fully supported by receipts.				
99 Grade "A" Milk Sanitation Branch Transfers the Grade "A" Milk Sanitation Branch to the Department of Agriculture and Consumer Services. The Department shall transfer the full General Fund amount shown and fund shift other divisional expenses to receipts as necessary.	(\$811,175) -7.00	R	(\$811,175) -7.00	R
100 Shellfish Sanitation and Recreational Water Quality Transfers the Shellfish Sanitation and Recreational Water Quality Program to the Division of Marine Fisheries.	(\$1,772,789) -23.00	R	(\$1,772,789) -23.00	R
101 Transfer to DHHS - Division of Public Health Eliminates salary and benefits of 2.0 filled positions that will be eliminated as part of the transfer of the Division of Environmental Health to the Division of Public Health in the Department of Health and Human Services:	(\$173,397) -2.00	R	(\$173,397) -2.00	R
60034382 Division Deputy Director \$116,617 60034417 Information & Communications Spec. I \$56,780				
(2.0) Land Resources				
102 Vacant Positions Eliminates salary and benefits of 1.0 position that has been vacant for over a year as of March 2011:	(\$37,488)	R	(\$37,488) -1.00	R
60032427 Program Assistant V \$37,488				
(2.0) Regional Offices				
103 Vacant Positions Eliminates the salary and benefits of vacant positions in the amount of \$310,079 in FY 2012-13. The Department has the flexibility to select these vacant positions from across the Department.			(\$310,079)	R
104 Regional Offices Justification Review Eliminates recurring funding for the Regional Offices and makes the funding nonrecurring for FY 2011-12. The Fiscal Research Division will perform a Justification Review of this program.	(\$9,914,897) \$9,914,897	R NR	(\$9,914,897) -603.88	R
105 Filled Positions Eliminates the salary and benefits of 3.0 filled positions: 60036122 Office Assistant \$37,614	(\$111,424) -3.00	R	(\$111,424)	R
60036157 Office Assistant \$37,455 60036154 Office Assistant \$36,355				

House Subcommittee on Natural and Economic Resources	FY 11-12	[FY 12-13]
106 Mooresville Regional Office Eliminates General Fund support for the Mooresville Regional Office. The Department has the flexibility to determine whether to eliminate vacant or filled match or non-match positions and/or operating funds in order to meet the total reduction amount for this Regional Office.	(\$535,029)	R	(\$535,029)	R
107 Asheville Regional Office Eliminates General Fund support for the Asheville Regional Office. The Department has the flexibility to determine whether to eliminate vacant or filled match or non-match positions and/or operating funds in order to meet the total reduction amount for this Regional Office.	(\$1,286,874)	R	(\$1,286,874)	R
108 Fayetteville Regional Office Eliminates General Fund support for the Fayetteville Regional Office. The Department has the flexibility to determine whether to eliminate vacant or filled match or non-match positions and/or operating funds in order to meet the total reduction amount for this Regional Office.	(\$271,343)	R	(\$271,343)	R
109 Raleigh Regional Office Eliminates General Fund support for the Raleigh Regional Office. The Department has the flexibility to determine whether to eliminate vacant or filled match or non-match positions and/or operating funds in order to meet the total reduction amount for this Regional Office.	(\$257,480)	R	(\$257,480)	R
110 Winston-Salem Regional Office Eliminates General Fund support for the Winston-Salem Regional Office. The Department has the flexibility to determine whether to eliminate vacant or filled match or non- match positions and/or operating funds in order to meet the total reduction amount for this Regional Office.	(\$588,391)	R	(\$588,391)	R
111 Wilmington Regional Office Eliminates General Fund support for the Wilmington Regional Office. The Department has the flexibility to determine whether to eliminate vacant or filled match or non-match positions and/or operating funds in order to meet the total reduction amount for this Regional Office.	(\$512,393)	R	(\$512,393)	R
112 Washington Regional Office Eliminates General Fund support for the Washington Regional Office. The Department has the flexibility to determine whether to eliminate vacant or filled match or non-match positions and/or operating funds in order to meet the total reduction amount for this Regional Office.	(\$428,039)	R	(\$428,039)	R
(2.0) Waste Management				
113 Operating Budget Reduces the operating budget of the Division of Waste Management.	(\$23,819)	R	(\$23,819)	R

House Subcommittee on Natural and Economic Resources	FY 11-12		FY 12-13
114 Positions Eliminated and Shifted to Receipt Support	(\$482,878)	R	(\$482,878) R
Eliminate the salary and benefits of 3.0 vacant and 1.0 filled positions:	-6.90		-6.90
Vacant			
60034588 Hydrogeologist (1.0 FTE) \$72,226			
60095583 Engineer (1.0 FTE) \$83,171			
60034613 Environmental Sr Specialist (1.0 FTE) \$59,273			
Filled			
60034616 Hydrogeologist (1.0 FTE) \$65,806			
and fund shifts 2.9 positions to receipt support:			
60034617 Engineer (0.5 FTE) \$43,137			
60034596 Environmental Sr Specialist (0.2 FTE) \$13,644			
60034589 Environmental Sr Specialist (0.2 FTE) \$14,245			
60034607 Environmental Sr Specialist (1.0 FTE) \$65,101			
60034595 Environmental Sr Specialist (0.25 FTE) \$15,438			
60034602 Environmental Supervisor III (0.25 FTE) \$21,475			
60034608 Environmental Sr Specialist (0.25 FTE) \$14,681			
60034594 Environmental Sr Specialist (0.25 FTE) \$14,681			
115 Vacant Position	(\$63,764)	R	(\$63,764) R
Eliminates the salary and benefits of 1.0 position that has			
been vacant for over a year as of March 2011:	-1.00		-1.00
60034774 Hydrogeologist \$63,764			
(2.0) Water Quality			
116 Operating Budget	(\$442,880)	R	(\$442,880) R
Reduces General Fund support of the operating budget of the Division of Water Quality by 15%.			

Environment & Natural Resources

House Subcommittee on Natural and Economic Resources	FY 11-12		FY 12-13
117 Positions Eliminated and Shifted to Receipt Support Eliminates the salary and benefits of 6.0 vacant and 2.0	(\$1,217,921)	R	(\$1,217,921) R
filled positions: 60035140 Processing Assistant IV (1.0 FTE) \$40,481 (60035166 Chemist III (1.0 FTE) \$74,824 (60035160 Chemistry Technician III (1.0 FTE) \$47,705 (60035164 Chemistry Technician III (1.0 FTE) \$46,684 (60035161 Chemistry Technician III (0.5 FTE) \$24,752 (60035186 Processing Assistant IV (1.0 FTE) \$40,400 (60035139 Enviro. Prog. Supv. IV (0.5 FTE) \$50,193 (60035141 Chemistry Technician I (1.0 FTE) \$46,684 (60035489 Environmental Senior Tech. (1.0 FTE) \$48,425	-22.50		-22.50
and shifts 14.5 positions to receipt support:			
60035424 Environmental Engineer (1.0 FTE) \$70,530 60035104 Accounting Clerk IV (1.0 FTE) \$38,672 60035398 Environmental Specialist (1.0 FTE) \$66,022 60035170 Chemistry Technician III (1.0 FTE) \$50,432 60035099 Processing Assistant IV (1.0 FTE) \$38,043 60035414 Environmental Engineer (1.0 FTE) \$66,250 60035381 Environmental Senior Tech. (1.0 FTE) \$45,181 60035466 Environmental Specialist (1.0 FTE) \$58,201 60035229 Environmental Technician (1.0 FTE) \$45,887 60035270 Enviro. Prog. Supv. III (0.5 FTE) \$42,999 60035490 Environmental Specialist (1.0 FTE) \$58,350 60035231 Environmental Specialist (1.0 FTE) \$55,793 60035467 Environmental Senior Tech. (1.0 FTE) \$49,798 60035472 Environmental Engineer (1.0 FTE) \$63,021 60035347 Environmental Senior Tech. (1.0 FTE) \$48,594			
118 Vacant Positions Eliminates the salary and benefits of 2.0 positions vacant for over one year:	(\$84,333)	R	(\$84,333) R
60035518 Environmental Senior Specialist \$39,110 60035240 Environmental Senior Technician \$45,223	2.00		2.00
(2.0) Water Resources			
119 Public Water Supply Section from Environmental Health Transfers the Public Water Supply Section from the Division of Environmental Health to the Division of Water Resources.	\$767,918 8.80	R	\$767,918 R
120 Transfer from Capital Improvement Funds Transfers \$564,227 from Division of Water Resources Capital Improvement funds to Division of Water Resources on a nonrecurring basis for FY 2011-12 and reduces the General Fund operating budget in a like amount.	(\$564,227)	NR	3.33
121 Funds for H.B. 609 "Promote Water Supply Development" Provides \$83,000 from Water Resources project funding, contingent upon passage of H.B. 609, to the Department in order to fulfill the requirements of H.B. 609.			

House Subcommittee on Natural and Economic Resources	FY 11-12	FY 12-13
Total Legislative Changes	(\$36,287,710) R	(\$34,885,577) R
	\$10,756,188 NR	(\$6,000,000) NR
Total Position Changes	-113.70	-721.58
Revised Budget	\$163,440,879	\$148,086,824

Recommended Budget

Department-wide

Total Legislative Changes

Total Position Changes

Revised Budget

DENR-Clean Water Management

DENR-Clean Water Management Trust Fund	GENERAL FUND				
ecommended Budget	FY 11-12 \$100,000,000		FY 12-13 \$100,000,000		
Legislative Changes					
epartment-wide					
122 Operating Reduction Provides \$10 million to the Clean Water Management Trust Fund. In addition, the bill repeals G.S. 113A-253.1, which set the Trust Fund's annual appropriation at \$100 million.	(\$90,000,000)	R	(\$90,000,000)	R	
otal Legislative Changes	(\$90,000,000)	R	(\$90,000,000)	R	

\$10,000,000

\$10,000,000

\sim	_				
1 1	\smallfrown	m	m		rce
	u			ᄃ	ᆫ

Commerce	GENERAL FUND			
Recommended Budget	FY 11-12 \$38,907,381		FY 12-13 \$38,907,381	
Legislative Changes				
Department-wide				
123 Employment Security Commission Merger Reduces expenditures due to the merger of the Employment Security Commission with the Department of Commerce. This reduction assumes an effective date of November 1, 2011 for the transfer.	(\$251,376)	R	(\$377,064)	R
124 Governor's Office Transfer Eliminates funding from various account codes (1x-5x) across the Department which have been used to transfer funds to the Governor's Office to pay for salary and benefits for one position. The Department shall not transfer funds to the Governor's Office for this purpose.	(\$192,354)	R	(\$192,354)	R
125 Salary and Operating Reductions to Align Budget Reduces various accounts (1x-5x) across the Department such that the Department may properly budget contracts with the Attorney General's Office, rather than using lapsed salary and operating line items for this purpose.	(\$235,558)	R	(\$235,558)	R
126 Cell Phones Reduces cell phones expenditures across the Department by 30%. The Department is to reduce the actual number of cell phones by this percentage as well.	(\$7,000)	R	(\$7,000)	R
127 Motor Fleet Management Reduces Motor Fleet Management expenses by 10%. The Department is to reduce the actual number of Motor Fleet Management vehicles by 10% as well.	(\$27,647)	R	(\$27,647)	R
Department-wide Reserves & Transfers				
128 Rural Electrification Authority Appropriates \$100,000 to be transferred to the Rural Electrification Authority (budget code 54600 5241). In section 2.2(g) of S.L. 2009-451, \$210,240 was transferred from this fund to General Fund availability.	\$100,000	NR		
Administration				
129 Administrative Assistant Eliminates the salary and benefits for one filled administrative assistant position (60077162).	(\$54,640) -1.00	R	(\$54,640) -1.00	R

Commerce

House Subcommittee on Natural and Economic Resources	FY 11-12]	FY 12-13	_
130 Attorney General Contracts Directs the Department to properly budget its Attorney General contracts as a separate 2x account line.	\$235,558	R	\$235,558	R
131 Assistant Secretary for Community Development	(\$125,101)	R	(\$125,101)	R
Transfers the salary and benefits for the Assistant Secretary for Community Development position (60077156) from the Administration fund code (1111) to the Division of Community Assistance fund code (1620) so that the funding can be properly aligned in the correct division. The Department shall physically locate the Assistant Secretary in the same building as the majority of the division's employees.	-1.00		-1.00	
132 Assistant Secretary for Policy, Research, and Strategic Planning (PRSP)	(\$125,720)	R	(\$125,720)	R
Transfers the Assistant Secretary position (60077183) from the Administration fund code (1111) to the PRSP fund code (1130) so that the funding can be properly aligned in the correct division.	-1.00		-1.00	
133 Director of Rural Development Programs	(\$99,308)	R	(\$99,308)	R
Eliminates the salary and benefits for the position of Director of Rural Development Programs (60077188). This position oversees the 21st Centuries Communities Program, which is eliminated, and administers Community Development Block Grant (CDBG) programs which can be handled by existing CDBG staff. The Certified Retirement Communities Program shall be transferred to the Division of Tourism, Film, and Sports Development and administered by existing staff.	-1.00		-1.00	
134 Public Affairs Staff Reduction	(\$42,289)	R	(\$42,289)	R
Eliminates the salary and benefits for one filled position (60077186) in the Secretary's Office, Public Affairs section.	-1.00		-1.00	
BLNC - Business Link North Carolina				
135 Director Position	(\$131,110)	R	(\$131,110)	R
Eliminates the salary and benefits for the director position (60080987) for BLNC. Employees in this division will report to the Director of Business and Industry.	-1.00		-1.00	
Business and Industry				
136 Transfer to Biotechnology Center Eliminates the transfer to the Biotechnology Center. The Department and the Biotechnology Center are encouraged to continue the Memorandum of Understanding but without the use of Commerce funds to pay for Biotechnology Center expenses.	(\$64,125)	R	(\$64,125)	R
137 Trade Shows Reduces funding for trade shows.	(\$50,000)	R	(\$50,000)	R

Commerce Page H 25

House Subcommittee on Natural and Economic Resources	FY 11-12		FY 12-13	
138 Vacant Positions Eliminates the salaries and benefits for two positions which have been vacant for more than one year as of March 2011:	(\$141,727) -2.00	R	(\$141,727) -2.00	R
60080967 Econ Development Rep \$58,413 60080979 Client Development Manager \$83,314				
Commerce Finance Center				
139 Industrial Development Fund Eliminates the General Fund appropriation for the Industrial Development Fund. Funding will remain available from loan repayments and in the fund balance to fulfill existing obligations.	(\$320,107)	R	(\$320,107)	R
140 Jobs Maintenance and Capital Development Fund (JMAC) Appropriates \$6,000,000 for Bridgestone/Firestone and Goodyear agreements for the 2010 grant year.	\$6,000,000	NR		
141 One North Carolina Fund Provides additional funding for the One North Carolina Fund.	\$10,000,000	NR		
Community Assistance				
142 Assistant Secretary Position	\$125,101	R	\$125,101	R
Transfers the salary and benefits for the Assistant Secretary for Community Development position (60077156) from the Administration fund code (1111) into the Division of Community Assistance fund code (1620) so that the funding can be properly aligned in the correct division. The Department shall physically locate the Assistant Secretary in the same building as the majority of the division's employees.	1.00		1.00	
143 Senior Advisor/Director Position	(\$117,624)	R	(\$117,624)	R
Eliminates the salary and benefits for the position of director (60081167). This division also has an Assistant Secretary, and thus the director position is eliminated to more properly align span of control.	-1.00		-1.00	
144 Vacant Position	(\$71,536)	R	(\$71,536)	R
Eliminates the salary and benefits for one Planner position (60081202) vacant for more than one year as of March 2011.	-1.00		-1.00	
145 21st Century Communities	(\$244,699)	R	(\$244,699)	R
Eliminates operating funding for the 21st Century Communities program and the salaries and benefits for three filled positions. This program was designed to certify counties to be ready for the 21st Century and is no longer needed.	-3.00		-3.00	
60081236 Planner \$58,074 60081237 Planner \$55,541 60081238 Planner \$63,013				

Commerce Page H 26

House Subcommittee on Natural and Economic Resources	FY 11-12		FY 12-13	
146 Filled Positions Eliminates the salaries and benefits for five filled positions within the Division. Funding will still be sufficient to meet Community Development Block Grant (CDBG) match requirements.	(\$296,177) -5.00	R	(\$296,177) -5.00	R
60081176 Main Street Designer \$81,459 60081178 Office Assistant IV \$31,634 60081205 Office Assistant IV \$34,305 60081235 Planner \$74,644 60089504 Comm Dev Planner I \$74,135				
Energy				
147 Operating Reduction Reduces operating expenses (2x-5x) in the division by \$21,120, leaving \$154,716 for these purposes.	(\$21,120)	R	(\$21,120)	R
148 Filled Position	(\$78,880)	R	(\$78,880)	R
Eliminates the salary and benefits for one filled Engineer position (60014891) who currently is assigned to the Utility Savings Initiative program.	-1.00		-1.00	
149 Pass-through Funding to Universities Eliminates pass-through funding to the Energy Centers at North Carolina State University, North Carolina A&T State University, and Appalachian State University.	(\$2,555,500)	R	(\$2,555,500)	R
Industrial Commission				
150 Over-realized Receipts Directs the Industrial Commission to budget over-realized receipts.	(\$736,861)	R	(\$736,861)	R
International Trade				
151 Trade Shows Reduces funding for trade shows.	(\$50,000)	R	(\$50,000)	R
Management Information Systems				
152 Division Director	(\$153,218)	R	(\$153,218)	R
Eliminates the salary and benefits for the director position (60080825) for the Management Information Systems division.	-1.00		-1.00	
153 Operating Funds Reduces operating expenses (2x-5x) in the division by \$18,552, leaving \$163,790 for these purposes.	(\$18,552)	R	(\$18,552)	R
Office of Science and Technology				
154 Continuation Review Eliminates recurring funding for the Office of Science and Technology and makes the funding nonrecurring for FY 2011-12. This program is subject to continuation review.	(\$215,599) \$215,599	R NR	(\$215,599) -2.00	R

Commerce

Page H 27

House Subcommittee on Natural and Economic Resources	FY 11-12		FY 12-13	
Policy, Research, and Strategic Planning				
155 Assistant Secretary Position	\$125,720	R	\$125,720	R
Transfers the Assistant Secretary position (60077183) from the Administration fund code (1111) into the Policy, Research, and Strategic Planning fund code (1130) so that the funding can be properly aligned in the correct division.	1.00		1.00	
156 Operating Expenses Reduces operating expenses (2x-5x) in the division by \$10,000, leaving \$200,753 for these purposes.	(\$10,000)	R	(\$10,000)	R
Tourism, Film, and Sports Development				
157 Welcome Centers Position	(\$39,102)	R	(\$39,102)	R
Eliminates the salary and benefits for an Office Assistant IV position (60080870) which has been vacant for more than a year as of March 2011.	-1.00		-1.00	
158 Wine and Grape Grower's Council	(\$732,380)	R	(\$732,380)	R
Eliminates funding for the Wine and Grape Grower's Council, including the salary and benefits for one filled position (60080945).	-1.00		-1.00	
159 NC Wineries & Tourism Provides \$500,000 NR for North Carolina wineries and tourism. \$250,000 shall be allocated the Vinifera Group and \$250,000 to the Muscadines Group for the purpose of promoting North Carolina wineries and tourism related to the wineries. The funds shall be used for advertising and State winery maps.	\$500,000	NR		
Wanchese Seafood Industrial Park				
160 Capital and Operating Funds Eliminates funding most recently used for capital projects and operating expenses.	(\$248,327)	R	(\$248,327)	R
161 Operating Reduction Reduces the budget for Wanchese by 15%.	(\$25,112)	R	(\$25,112)	R
Total Legislative Changes	(\$6,996,370)	R	(\$7,122,058)	R
-	\$16,815,599	NR		
Total Position Changes	-20.00		-22.00	
Revised Budget	\$48,726,610)	\$31,785,323	

Commerce Page H 28

Commerce - State Aid

GENERAL FUND

L			
FY 11-12 \$31,169,289		FY 12-13 \$31,169,289	
\$22,077	R	\$22,077	R
(\$196,137)	R	(\$147,103)	R
(\$500,000)	R	(\$500,000)	R
(\$936,548)	R	(\$702,411)	R
(\$60,563)	R	(\$160,563)	R
\$700,000	NR		
(\$66,305)	R	(\$66,305)	R
\$37,531	R	\$37,531	R
	\$31,169,289 \$22,077 (\$196,137) (\$500,000) (\$936,548) (\$60,563) \$700,000 (\$66,305)	\$31,169,289 \$22,077 R (\$196,137) R (\$500,000) R (\$936,548) R (\$60,563) R \$700,000 NR (\$66,305) R	\$31,169,289 \$31,169,289 \$22,077 R \$22,077 (\$196,137) R (\$147,103) (\$500,000) R (\$500,000) (\$936,548) R (\$702,411) (\$60,563) R (\$160,563) \$700,000 NR (\$66,305) R (\$66,305)

House Subcommittee on Natural and Economic Resources	FY 11-12		FY 12-13	
170 Grassroots Science Museums Transfers the appropriation for the Grassroots Science Museums Collaborative from DENR to Commerce State-Aid. A 15% reduction is taken, leaving \$2,899,885 recurring. All nonprofits funded by the Natural and Economic Resources Subcommittee will now be funded out of Commerce State-Aid.	\$2,899,885	R	\$2,899,885	R
171 High Point Furniture Market Reduces the recurring pass-through appropriation for the High Point Furniture Market by 15%, leaving \$685,507 recurring.	(\$120,972)	R	(\$120,972)	R
172 Indian Economic Development Initiative Provides recurring funding to the Indian Economic Development Initiative.	\$90,000	R	\$90,000	R
173 Institute for Regenerative Medicine Eliminates the \$10 million recurring pass-through appropriation for the Institute for Regenerative Medicine at Wake Forest University and provides \$7,039,798 nonrecurring for FY 2011-12. If H.B. 242 becomes law, Commerce State-Aid will transfer \$100,000 of this appropriation to DENR for issues related to oil and gas exploration.	(\$10,000,000) \$7,039,798	R NR	(\$10,000,000)	R
174 Institute of Minority Economic Development Reduces the recurring pass-through appropriation for the Institute of Minority Economic Development by 15%, leaving \$2,139,793 recurring.	(\$377,612)	R	(\$377,612)	R
175 Johnson & Wales Appropriates \$500,000 to Johnson & Wales University for FY 2011-12.	\$500,000	NR		
176 Land Loss Prevention Project Reduces the recurring pass-through appropriation for the Land Loss Prevention Project by 20% for FY 2011-12 and by 15% for FY 2012-13.	(\$139,492)	R	(\$106,119)	R
177 Minority Support Center Reduces the recurring pass-through appropriation for the Minority Support Center by 20% for FY 2011-12 and by 15% for FY 2012-13.	(\$625,746)	R	(\$469,309)	R
178 Partnership for the Sounds Transfers the appropriation for the Partnership for the Sounds from DENR to Commerce State-Aid. A 15% reduction is taken, leaving \$409,326 recurring. All nonprofits funded by the Natural and Economic Resources Subcommittee will now be funded out of Commerce State-Aid.	\$409,326	R	\$409,326	R
179 Regional Economic Development Commissions Reduces the recurring pass-through appropriation for the Regional Economic Development Commissions by 10%, leaving \$2,250,000 recurring and provides \$2,172,022 in non-recurring funds for FY 2011-12.	(\$250,000) \$2,172,022	R NR	(\$250,000)	R

Commerce - State Aid

House Subcommittee on Natural and Economic Resources	FY 11-12	FY 12-13
Total Legislative Changes	(\$9,814,556) R \$10,411,820 NR	(\$9,441,575) R
Total Position Changes		
Revised Budget	\$31,766,553	\$21,727,714

Commerce - State Aid Page H 31

N.C. Biotechnology Center	GEN	ERAL	FUND	
Recommended Budget	FY 11-12 \$19,501,900		FY 12-13 \$19,501,900	
Legislative Changes				
180 Operating Funds Reduces the recurring pass-through appropriation for the Biotechnology Center by 10%, leaving \$17,551,710 recurring.	(\$1,950,190)	R	(\$1,950,190)	R
Total Legislative Changes	(\$1,950,190)	R	(\$1,950,190)	R
Total Position Changes				
Revised Budget	\$17,551,710		\$17,551,710	

R

Rural Economic Development Center	GEN	NERAL	FUND	
Recommended Budget	FY 11-12 \$22,640,814		FY 12-13 \$22,640,814]
Legislative Changes				
181 Operating Reductions Reduces the recurring pass-through appropriation for the Rural Center by 10%, leaving \$20,376,729 in recurring funding.	(\$2,264,085)	R	(\$2,264,085)	R
Total Legislative Changes	(\$2,264,085)	R	(\$2,264,085)	R
Total Position Changes				
Revised Budget	\$20,376,729		\$20,376,729	

Wildlife Resources Commission	GENERAL FUND				
Recommended Budget	FY 11-12 \$0		FY 12-13 \$0]	
Legislative Changes					
Department-wide					
182 Operating Funds Transfers the Wildlife Resource Commission to General Fund support. The expected sales tax transfer of \$22.97 million is changed to an \$18.5 million General Fund appropriation. This appropriation will be transferred to the Commission's Wildlife Resources Fund, a non-reverting special fund. Of the \$18.5 million appropriated to the Commission, \$250,000 shall be used to supplement the Beaver Management Assistance Program. These funds shall be in addition to the \$349,000 of Commission funds currently obligated for the program.	\$18,500,000	R	\$18,500,000	R	
Conservation Education					
183 Conservation Education Eliminates recurring funding for the Conservation Education Division and makes the funding nonrecurring for FY 2011-12. This program is subject to Continuation Review.	(\$778,821) \$778,821	R NR	(\$778,821)	R	
Total Legislative Changes	\$17,721,179 \$778,821	R NR	\$17,721,179	R	

\$18,500,000

\$17,721,179

Total Position Changes

Revised Budget

Commerce – Enterprise			Budget Code:	54600
	FY 2011-12		FY 2012-13	
Beginning Unreserved Fund Balance	\$9,069,749		\$8,190,899	
Recommended Budget				
Requirements	\$4,479,458		\$4,479,458	
Receipts	\$4,100,608		\$4,100,608	
Positions	46.00		46.00	
Legislative Changes				
Requirements:				
Transfer to General Fund	\$0	R	\$0	R
Directs the ABC Commission to transfer \$500,000 in cash balance to the General Fund	\$500,000	NR	\$0	NR
for general availability.	0.00		0.00	
Subtotal Legislative Changes	\$0	R	\$0	R
	\$500,000	NR	\$0	NR
	0.00		0.00	
Receipts:				
ABC Commission	\$0	R	\$0	R
	\$0	NR	\$0	NR
Subtotal Legislative Changes	\$0	R	\$0	R
	\$0	NR	\$0	NR

	FY 2011-12	FY 2012-13
Revised Total Requirements	\$4,979,458	\$4,479,458
Revised Total Receipts	\$4,100,608	\$4,100,608
Change in Fund Balance	(\$878,850)	(\$378,850)
Total Positions	46.00	46.00
Unappropriated Balance Remaining	\$8,190,899	\$7,812,049

DENR - Special			Budget Code:	24300
	FY 2011-12		FY 2012-13	
Beginning Unreserved Fund Balance	\$2,291,385		\$2,041,385	
Recommended Budget				
Requirements	\$1,029,288		\$1,029,288	
Receipts	\$1,029,288		\$1,029,288	
Positions	0.00		0.00	
Legislative Changes				
Requirements:				
Mercury Pollution Prevention Fund	\$0	R	\$0	R
Transfers \$250,000 from the cash balance of the Mercury Pollution Prevention Fund to the	\$250,000	NR		NR
General Fund for general availability.	0.00		0.00	
Subtotal Legislative Changes	\$0	R	\$0	R
	\$250,000	NR		NR
	0.00		0.00	
Receipts:				
Mercury Prevention Transfer to General Fund	\$0	R	\$0	R
	\$0	NR	\$0	NR
Subtotal Legislative Changes	\$0	R	\$0	R
	\$0	NR	\$0	NR

	FY 2011-12	FY 2012-13
Revised Total Requirements	\$1,279,288	
Revised Total Receipts	\$1,029,288	\$1,029,288
Change in Fund Balance	(\$250,000)	
Total Positions	0.00	0.00
Unappropriated Balance Remaining	\$2,041,385	

DENR - PART F			Budget Code:	24309
	FY 2011-12		FY 2012-13	
Beginning Unreserved Fund Balance	\$13,599,484		(\$4,015,647)	
Recommended Budget				
Requirements	\$45,793,981		\$45,793,981	
Receipts	\$36,613,850		\$36,613,850	
Positions	0.00		0.00	
Legislative Changes				
Requirements:				
Transfer to General Fund	\$0	R	\$0	R
Diverts \$8.435 million in Deed Stamp tax revenue to the General Fund for general	\$8,435,000	NR	\$0	NR
availability.	0.00		0.00	
Subtotal Legislative Changes	\$0	R	\$0	R
	\$8,435,000	NR	\$0	NR
	0.00		0.00	
Receipts:				
Transfer to General Fund	\$0	R	\$0	R
	\$0	NR	\$0	NR
Subtotal Legislative Changes	\$0	R	\$0	R
	\$0	NR	\$0	NR

	FY 2011-12	FY 2012-13	
Revised Total Requirements	\$54,228,981	\$45,793,981	
Revised Total Receipts	\$36,613,850	\$36,613,850	
Change in Fund Balance	(\$17,615,131)	(\$9,180,131)	
Total Positions	0.00	0.00	
Unappropriated Balance Remaining	(\$4,015,647)	(\$13,195,778)	

DENR - Recreational/ Natural Heri	Budget Code:	64302	
	FY 2011-12	FY 2012-13	
Beginning Unreserved Fund Balance	(\$4,355,915)	(\$23,956,577)	
Recommended Budget			
Requirements	\$31,750,487	\$31,750,487	
Receipts	\$20,149,825	\$20,149,825	
Positions	0.00	0.00	
Legislative Changes			
Requirements:			
Transfer to General Fund	\$0 R	\$0	R
Diverts \$8 million in Deed Stamp tax revenue to the General Fund for general availability.	\$8,000,000 NR	\$0	NR
,	0.00	0.00	
Subtotal Legislative Changes	\$0 R	\$0	R
	\$8,000,000 NR	\$0	NR
	0.00	0.00	
Receipts:			
Transfer to General Fund	\$0 R	\$0	R
	\$0 NR	\$0	NR
Subtotal Legislative Changes	\$0 R	\$0	R
	\$0 NR	\$0	NR

	FY 2011-12	FY 2012-13	
Revised Total Requirements	\$39,750,487	\$31,750,487	
Revised Total Receipts	\$20,149,825	\$20,149,825	
Change in Fund Balance	(\$19,600,662)	(\$11,600,662)	
Total Positions	0.00	0.00	
Unappropriated Balance Remaining	(\$23,956,577)	(\$35,557,239)	

Solid Waste Management Trust Fund

	FY 2011-12		FY 2012-13	
Beginning Unreserved Fund Balance	\$6,399,207		\$2,156,753	
Recommended Budget				
Requirements	\$3,836,277		\$3,836,277	
Receipts	\$3,814,277		\$3,814,277	
Positions	1.00		1.00	
Legislative Changes				
Requirements:				
White Goods Transfer to General Fund	\$0	R	\$0	R
Diverts White Goods tax revenue to the General Fund for general availability.	\$1,951,465	NR	\$0	NR
J /	0.00		0.00	
Scrap Tire Transfer to General Fund Diverts Scrap Tire tax revenue to the General Fund for general availability.	\$0	R	\$0	R
	\$2,268,989	NR	\$0	NR
,	0.00		0.00	
Subtotal Legislative Changes	\$0	R	\$0	R
	\$4,220,454	NR	\$0	NR
	0.00		0.00	
Receipts:				
White Goods Transfer to General Fund	\$0	R	\$0	R
	\$0	NR	\$0	NR
Scrap Tire Transfer to General Fund	\$0	R	\$0	R
	\$0	NR	\$0	NR
Subtotal Legislative Changes	\$0	R	\$0	R
	\$0	NR	\$0	NR

Budget Code: 64303

	FY 2011-12	FY 2012-13	
Revised Total Requirements	\$8,056,731	\$3,836,277	
Revised Total Receipts	\$3,814,277	\$3,814,277	
Change in Fund Balance	(\$4,242,454)	(\$22,000)	
Total Positions	1.00	1.00	
Unappropriated Balance Remaining	\$2,156,753	\$2,134,753	


Wildlife Receipts - Non-Interest Earning		Budget Code: 24353		
	FY 2011-12		FY 2012-13	
Beginning Unreserved Fund Balance	\$5,375,000		\$5,375,000	
Recommended Budget				
Requirements	\$21,500,000		\$21,500,000	
Receipts	\$21,500,000		\$21,500,000	
Positions	0.00		0.00	
Legislative Changes				
Requirements:				
Sales Tax Transfer	(\$21,500,000)	R	(\$21,500,000)	R
Eliminates the sales tax transfer to the Wildlife Resources Commission. The Commission	\$0	NR	\$0	NR
will now be funded through the General Fund.	0.00		0.00	
Subtotal Legislative Changes	(\$21,500,000)	R	(\$21,500,000)	R
	\$0	NR	\$0	NR
	0.00		0.00	
Receipts:				
Sales Tax Transfer	(\$21,500,000)	R	(\$21,500,000)	R
Eliminates the sales tax transfer to the Wildlife Resources Commission. The Commission will now be funded through the General Fund.	\$0	NR	\$0	NR
Subtotal Legislative Changes	(\$21,500,000)	R	(\$21,500,000)	R

\$0 NR

\$0 NR

	FY 2011-12	FY 2012-13	
Revised Total Requirements	\$0	\$0	
Revised Total Receipts	\$0	\$0	
Change in Fund Balance	\$0	\$0	
Total Positions	0.00	0.00	
Unappropriated Balance Remaining	\$5,375,000	\$5,375,000	

JUSTICE & & PUBLIC SAFETY Section I



		- 1			ı
		\sim		ia	ı
u	u	IL J	IL.	ıa	ı

Judicial	GE	NERA	L FUND	
Recommended Budget	FY 11-12 \$477,189,575		FY 12-13 \$477,189,575	
Legislative Changes				
1 Eliminate VRIF Positions Eliminates 195.5 full-time equivalent positions within the Judicial Branch. These positions became vacant effective March 1, 2011, through a voluntary reduction in force implemented by the Administrative Office of the Courts.	(\$13,044,011) -195.50	R	(\$13,044,011) -195.50	R
2 Freeze Statutory Pay Plans Eliminates a recurring reserve in the continuation budget for statutory pay plans for Deputy Clerks and Magistrates. These pay increases will be frozen for the 2011-13 fiscal biennium.	(\$6,390,013)	R	(\$6,390,013)	R
3 Reduce Continuation Budget Increases Reduces restored funds in the Administrative Office of the Courts' continuation budget. The AOC budget included a non-recurring reduction in FY 2010-11; the AOC eliminated positions to comply with this reduction, so the restorations to Personal Services line items can be eliminated as the positions they were associated with no longer exist.	(\$5,282,000)	R	(\$5,282,000)	R
4 Freeze Field Vacancies for Two Years Implements a hiring freeze on 35 vacant positions for the 2011-13 fiscal biennium. The freeze includes the following positions:	(\$1,681,000)	NR	(\$1,681,000)	NR
18 Deputy Clerks 3 Assistant District Attorneys 7 Superior Court Judicial Assistants 4 District Court Judicial Assistants 3 Court Reporters				
5 Administrative Efficiencies Reduces administrative positions based on the following ratios:	(\$483,786) -8.50	R	(\$483,786) -8.50	R
Human Resources: 1 position for every 150 full-time equivalent (FTE) employees. Fiscal/Budgeting: 1 position for every \$8 million of total budget requirements. Purchasing: 1 position for every \$11 million of goods or services purchased.				

of goods or services purchased.

Judicial

House Subcommittee on Justice and Public Safety	FY 11-12		FY 12-13	
6 Eliminate Dispute Resolution Eliminates all State funding for the non-profit mediation centers. The State appropriation accounts for 19% of the combined budgets for mediation centers on average. Because these centers are not-for-profit, non-State entities, they are able to charge a fee for any service provided to cover their costs.	(\$1,139,513)	R	(\$1,139,513)	R
7 Eliminate Court Staff in Non-Statewide Programs Eliminates 9 Trial Court Administrator positions, one of which is vacant, and the two juvenile court coordinator positions in the State, one of which is vacant.	(\$983,572) -11.00	R	(\$983,572) -11.00	R
8 Reduce Access to Civil Justice Pass-Through Reduces the direct appropriation to the State Bar for Access to Civil Justice by \$112,500, leaving \$600,000 in the pass- through.	(\$112,500)	R	(\$112,500)	R
Office-District Attorney				
9 Reduce District Attorney Support Staff	(\$2,576,145)	R	(\$2,576,145)	R
Reduces the number of support staff in District Attorneys' offices. There are currently 599 Assistant District Attorney positions statewide and 550 support staff positions - a ratio of 1:1.08.	-55.00		-55.00	
Technology Services				
10 Reduce AOC Technology Services Reduces the budget for technology within the Judicial Branch. It is the intent of the General Assembly that new application development projects should be funded on a caseby-case basis by the legislature with clear timetables and budget projections.	(\$4,918,000)	R	(\$4,918,000)	R
Trial Courts				
11 Eliminate Vacant Magistrate Positions Eliminates vacant magistrate positions based on workload.	(\$826,272)	R	(\$1,739,520)	R
The Administrative Office of the Courts' workload formula for magistrates indicates that there are over 60 more magistrates than necessary for the workload. Eliminates 19 positions currently vacant and an additional 42 vacancies occurring on January 1, 2013.	-19.00		-61.00	
12 Continuation Review of Drug Treatment Court Eliminates recurring funding for Drug Treatment Court pending the outcome of a Continuation Review.	(\$2,043,523) \$2,043,523	R NR	(\$2,043,523) -33.00	R
13 Continuation Review of Family Court	(\$2,865,693)	R	(\$2,865,693)	R
Eliminates recurring funding for the Family Court Program pending the outcome of a Continuation Review.	\$2,865,693	NR	-47.00	

Judicial Page I 2

House Subcommittee on Justice and Public Safety	FY 11-12	FY 12-13
Total Legislative Changes	(\$40,665,028) R	(\$41,578,276) R
Total Legislative Changes	\$3,228,216 NR	(\$1,681,000) NR
Total Position Changes	-289.00	-411.00
Revised Budget	\$439,752,763	\$433,930,299

Judicial

14 Reduce Private Assigned Counsel Funds

Judicial - Indigent Defense

Legislative Changes

Recommended Budget

Total Position Changes

FY 11-12 \$122,770,246		FY 12-13 \$122,770,246]
(\$11,293,041)	R	(\$11,804,039)	R

GENERAL FUND

Reduces funding to the Private Assigned Counsel fund. The
Office of Indigent Defense Services is directed to use its
statutory authorization to set reimbursement rates based on
projected utilization to minimize potential shortfalls in the

fund, including setting differential rates for District and Superior Court work and setting fixed costs for high-volume, standard case types. The Office is also authorized to create regional public defender offices, which is expected to contain costs further.

15 Eliminate Sentencing Services

Eliminates all State funding for the Sentencing Services Program. Pre-sentencing assessment and referral services may be provided by probation officers and by the Treatment Accountability for Safer Communities (TASC) program in the Division of Mental Health, Developmental Disabilities, and Substance Abuse Services at the request of the court.

(\$2,123,631) R (\$2,123,631)

-11.40

-11.40 -11.40

Total Legislative Changes	(\$13,416,672)	R	(\$13,927,670)	R

Revised Budget \$109,353,574 \$108,842,576

-11.40

			•		
- 1	11	St	П	\sim	Δ
J	u	IJι	ш	U	ᆫ

Justice	GENERAL FUND			
Recommended Budget	FY 11-12 \$89,670,944		FY 12-13 \$89,670,944	
Legislative Changes				
A. Department-wide				
16 Vacant Position Reduction Eliminates vacant positions throughout the Department.	(\$2,527,438)	R	(\$2,527,438) -40.31	R
17 Miscellaneous Operating Reductions Makes recurring operating reductions that were taken on a non- recurring basis in FY 2010-11.	(\$1,325,000)	R	(\$1,325,000)	R
B. Administration				
18 Finance Staff Receipts Shifts two finance staff positions to receipt support.	(\$100,681)	R	(\$100,681)	R
19 Postage Budget Reduces the postage budget for the Department.	(\$93,000)	R	(\$93,000)	R
20 Information Technology Administration Reorganizes the information technology section administration by eliminating two IT director positions (60011101 and 60011154).	(\$250,347) -2.00	R	(\$250,347) -2.00	R
21 Administrative Efficiencies Reduces administrative positions based on the following ratios:	(\$654,404) -10.00	R	(\$654,404) -10.00	R
Human Resources: 1 position for every 150 full-time equivalent (FTE) employees. Fiscal/Budgeting: 1 position for every \$8 million of total budget requirements. Purchasing: 1 position for every \$11 million of goods or services purchased.				
C. Legal Services				
22 Consumer Protection Receipts Shifts nine consumer protection staff to receipt support.	(\$482,105) -9.00	R	(\$482,105) -9.00	R
23 NC LEAF Eliminates the pass-through appropriation for the NC Legal Education Assistance Foundation.	(\$356,250)	R	(\$356,250)	R

Justice

House Subcommittee on Justice and Public Safety	FY 11-12		FY 12-13	<u></u>
24 Legal Services Division Eliminates the following Legal Division positions: Position Number Title Position Cost 60010185 Asst. Attorney General 60010191 Asst. Attorney General 60010189 Administrative Assistant \$48,240	(\$259,019)	R	(\$259,019)	R
D. State Bureau of Investigation				
25 Criminal Background Check Receipts Shifts eight Criminal Background staff to receipt support.	(\$396,189) -8.00	R	(\$396,189)	R
26 SBI Personal Services Reduces the personal services line in the SBI budget to more accurately reflect actual expenditures.	(\$141,797) (\$160,125)	R NR	(\$141,797)	R
27 SBI Workload Reduction Reduces State Bureau of Investigation staff based on actual workloads.	(\$561,906) -9.00	R	(\$561,906) -9.00	R
28 Sale of Aircraft Requires the SBI to sell one of its three aircraft in accordance with the Program Evaluation Division's recommendation in Report #2010-04, and reduces the SBI's operating budget to eliminate funding for insurance and maintenance costs for that aircraft.	(\$16,835)	R	(\$16,835)	R
E. Training and Standards				
29 Academy Bookstore Receipts Shifts three bookstore staff positions to receipt support.	(\$137,487)	R	(\$137,487)	R
30 Academy Staff Efficiencies	(\$390,449)	R	(\$390,449)	R
Consolidates administration of the two training academies and increases receipts for the use of facilities by non-law enforcement agencies. The following positions are eliminated:	-5.00		-5.00	
Position Total Number Title FTE Position Cost 60011295 CJ Training Coord I 1.0 \$62,010 60011353 CJ Training Coord I 0.5 \$46,471 60011397 CJ Training Coord I 1.0 \$71,173 60011369 Housekeeping Team Ldr 1.0 \$37,204 The following positions are shifted to receipt support: Position Number Title FTE Position Cost 60011372 Housekeeper 0.5 \$35,459 60011377 Security Guard 1.0 \$38,132				

Justice Page I 6

House Subcommittee on Justice and Public Safety	blic Safety FY 11-12	
Total Legislative Changes	(\$7,692,907) R (\$160,125) NR	(\$7,692,907) R
Total Position Changes	-91.31	-91.31
Revised Budget	\$81,817,912	\$81,978,037

Justice

Juvenile Justice & Delinquency Prevention

GENERAL FUND

Recommended Budget	FY 11-12 \$151,295,187		FY 12-13 \$151,295,187	
Legislative Changes				
A. Department-wide				
31 Longevity Makes a reduction to the budgeted amount for longevity to more accurately reflect actual expenditures.	(\$138,777)	R	(\$138,777)	R
32 Equipment Makes a reduction to the budgeted amount for equipment to more accurately reflect actual expenditures.	(\$197,563)	R	(\$197,563)	R
33 Computer Services Reduces the budget for computer services throughout the Department.	(\$472,649)	R	(\$472,649)	R
34 Art, Artifacts, and Literature Reduces the budget for art, artifacts, and literature to more accurately reflect actual expenditures.	(\$100,000)	R	(\$100,000)	R
35 Utilities Reduces the budget for utilities to more accurately reflect actual expenditures.	(\$114,701)	R	(\$114,701)	R
36 Repair Services Reduces the budget for repair services to more accurately reflect actual expenditures.	(\$154,671)	R	(\$154,671)	R
37 Facility and Hardware Supplies Reduces the budget for facility and hardware supplies.	(\$25,367)	R	(\$25,367)	R
38 Vacant Positions Eliminates the following vacant positions:	(\$222,448)	R	(\$222,448)	R
Position Total Number Title Position Cost 60001018 Business Services Coord. \$ 52,194 60089025 Administrative Officer I \$ 65,489 60000894 Quality Assurance Specialist \$104,765	-3.00		-3.00	

House Subcommittee on Justice and Public Safety	FY 11-12]	FY 12-13	Ī
B. Administration				
39 Administrative Efficiencies Reduces administrative positions based on the following ratios:	(\$1,281,235) -20.00	R	(\$1,281,235) -20.00	R
Human Resources: 1 position for every 150 full-time equivalent (FTE) employees. Fiscal/Budgeting: 1 position for every \$8 million of total budget requirements. Purchasing: 1 position for every \$11 million of goods or services purchased.				
40 Consolidation Reduction	(\$591,228)	R	(\$1,182,455)	R
Eliminates executive level positions as a result of consolidation of the Departments of Juvenile Justice and Delinquency Prevention, Crime Control and Public Safety, and Correction. Position eliminations are effective December 31, 2011. The following positions are eliminated in DJJDP:	-11.00		-11.00	
Position Total Number Title Position Cost 60000889 Secretary \$146,310 60000900 Chief Operating Officer \$141,425 60000890 Deputy Secretary \$131,110 60000968 Controller \$117,886 60000964 Dir. of Budget Operations \$ 96,241 60000893 Communications Director \$ 79,945 60000896 Human Resources Director \$125,296 60000916 Technical Services Manager \$125,651 60001485 Legislative Liaison \$ 97,686 60001049 Asst. to Human Resources Dir. \$ 68,473 60000892 Executive Assistant \$ 70,582				
41 Staff Development Eliminates 5 staff development positions. The Department can work with the Training Academies in the Department of Justice	(\$300,338)	R	(\$300,338)	R
or the NC Community College System to provide this service.	(\$17 2.200)	R	(\$472.200 <u>)</u>	R
42 IT Help Desk Eliminates two IT help desk positions. These positions are a duplication of services provided through the State's Office of Information Technology Services.	(\$172,390)	K	(\$172,390)	K
C. Detention Center Services				
43 Detention Centers Reduces the Detention Centers by closing one wing (12 beds) at Perquimans Detention Center and one wing (9 beds) of Alexander Detention Center. Eliminates four Staff Psychologists at Wake, Richmond, New Hanover, and Cumberland Detention Centers. Eliminates 14 Youth Counselor Technicians from Perquimans, Pitt, Alexander, Cumberland, Richmond, Gaston, and Wake Detention Centers; eliminates three Housing Unit Supervisors from Pitt, Alexander, and Cumberland; and reduces transportation funds at Buncombe Detention Center.	(\$1,143,137) -21.00	R	(\$1,143,137) -21.00	R

House Subcommittee on Justice and Public Safety	FY 11-12		FY 12-13	
44 Detention Center Receipts Eliminates the continuation budget increase for Detention Center receipts. G.S. 143B-530 requires that any county placing a juvenile in a detention facility in another county shall pay fifty percent of the total cost of caring for the juvenile to the Department.	(\$2,000,000)	R	(\$2,000,000)	R
D. Youth Development Centers				
45 Swannanoa Youth Development Center Eliminates funding and positions at Swannanoa Youth Development Center. The Department closed Swannanoa effective March 1, 2011.	(\$5,000,703) -87.00	R	(\$5,000,703) -87.00	R
46 DHHS Security Contract Eliminates funding for a contract with the Department of Health and Human Services (DHHS) for security services at Swannanoa Youth Development Center.	(\$137,989)	R	(\$137,989)	R
47 Samarkand Youth Development Center	(\$3,164,764)	R	(\$3,164,764)	R
Eliminates funding and positions at the Samarkand Youth Development Center (YDC). Bed capacity at the remaining seven YDCs is sufficient to house the juveniles currently committed to Samarkand. The Department is encouraged to increase the use of community-based alternatives to commitment to continue to reduce the need for YDCs across the State.	-57.00		-57.00	
48 Repair and Renovation Funds Provides repair and renovation funds for Stonewall Jackson Youth Development Center (\$2,330,900) and C.A. Dillon Youth Development Center (\$1,531,000). Funds are to be used on repairs or renovations that increase the operational capacity of these youth development centers in order to provide more bed space at a lower cost.	\$3,861,900	NR		
E. Education and Treatment Services				
49 Youth Development Center Principals Reduces the number of youth development center principals and assistant principals by four. Two vacant principal positions are eliminated (position numbers 60001614 and 60001205). The Department has discretion to determine which two remaining principal positions to eliminate.	(\$336,275) -4.00	R	(\$336,275) -4.00	R
50 Camp Woodson Eliminates funding for Camp Woodson. This therapeutic wilderness program was closed by the Department on March 1, 2011.	(\$973,570) -19.00	R	(\$973,570) -19.00	R

House Subcommittee on Justice and Public Safety	FY 11-12		FY 12-13	
F. Community Programs				
51 Juvenile Assessment Center Eliminates the pass-through appropriation to the Juvenile Assessment Center in Cumberland County. This program may continue to receive funding through Juvenile Crime Prevention Council (JCPC) grants.	(\$124,075)	R	(\$124,075)	R
52 Project Challenge Eliminates the direct pass-through appropriation for Project Challenge. Project Challenge receives funding through the Juvenile Crime Prevention Council (JCPC) allotment.	(\$121,600)	R	(\$121,600)	R
G. Court Services				
53 District Consolidation	(\$563,240)	R	(\$563,240)	R
Reduces the number of districts for the Department from 39 to 30. Eliminates funding for eight chief court counselors (two districts currently share a chief), leaving one chief court counselor for each district.	-8.00		-8.00	
54 Court Counselor Allotment	(\$1,957,488)	R	(\$1,957,488)	R
Reduces the Court Counselor workload to one court counselor for every 32 complaints. This reduction is based on 2005 workload data. The Department is developing a new allotment formula that takes into account workloads and travel requirements. This new formula will be used to distribute court counselors among the 30 districts.	-39.00		-39.00	
Total Legislative Changes	(\$19,294,208)	R	(\$19,885,435)	R
i Otal Legislative Olialiyes	\$3,861,900	NR		
Total Position Changes	-275.60		-275.60	
Revised Budget	\$135,862,879		\$131,409,752	

\sim						
C	\sim	rr	\sim	∩t	\sim	n
\ \	w		⇁	l , L	IL J	

GENERAL	FUND
----------------	------

ecommended Budget	FY 11-12 \$1,421,644,768		FY 12-13 \$1,418,867,332	
Legislative Changes				
. Department-wide				
55 Administrative Efficiencies Reduces administrative positions based on the following ratios:	(\$5,285,912) -107.00	R	(\$5,285,912) -107.00	R
Human Resources: 1 position for every 150 full-time equivalent (FTE) employees. Fiscal/Budgeting: 1 position for every \$8 million of total budget requirements. Purchasing: 1 position for every \$11 million of goods or services purchased.				
56 Consolidation Reduction	(\$880,544)	R	(\$1,761,088)	R
Eliminates executive level positions as a result of consolidation of the Departments of Juvenile Justice and Delinquency Prevention, Crime Control and Public Safety, and Correction. Position eliminations are effective December 31, 2011. The following positions are eliminated in DOC: Position Number Title Fosition Cost 60056032 Secretary 60056040 Director of Public Affairs 60056045 Legislative Affairs Program Coord. \$ 97,555 60056146 Information Technology Executive \$ 156,996 60056264 Agency/University HR Director III \$ 136,464	-16.00		-16.00	
60056264 Agency/University HR Director \$136,464 60056384 Accounting Director \$136,885 60056393 Accounting Manager \$117,836 60058360 Deputy Secretary/Commissioner IV \$141,424 60056050 Deputy Secretary/Commissioner IV \$143,663 60056048 Executive Assistant I \$60,740 65012860 Administrative Secretary III \$38,586 60056047 Administrative Assistant II \$63,170 60056035 Deputy Secretary/Commissioner IV \$134,447 60056034 Administrative Assistant III \$68,516 60091803 Special Assistant \$79,619 60056033 Chief Operating Officer \$151,109				
57 Reduce Temporary and Contractual Positions Reduces the use of temporary and contractual staff department wide.	(\$1,000,000)	R	(\$1,000,000)	R
58 Reduce Longevity Pay Reduces the longevity pay line item to more accurately reflect actual expenditures.	(\$1,450,506)	R	(\$1,450,506)	R

Correction Page I 12

House Subcommittee on Justice and Public Safety	FY 11-12		FY 12-13	
59 Reduce the Motor Vehicle Continuation Budget Reduces the Motor Vehicle Continuation Budget.	(\$500,000) (\$1,500,000)	R NR	(\$500,000)	R
60 Reduce Clothing Budget Reduces the clothing budget for inmate clothing and officer uniforms.	(\$1,000,000)	R	(\$1,000,000)	R
61 Reduce PC Equipment Reduces the budget for personal computers replacement schedule.	(\$300,000)	R	(\$300,000)	R
62 Reduce Equipment Budget Reduces the equipment budget.	(\$1,600,000)	R	(\$1,600,000)	R
63 Reduce Salary Reserve Reduces funds budgeted for salaries in excess of actual salaries of employees.	(\$1,000,000)	R	(\$1,000,000)	R
64 Reduce Data Processing Equipment Reduces the funding for data processing equipment.	(\$300,000)	R	(\$300,000)	R
65 Reduce Travel Budget Reduces the Department's travel budget.	(\$500,000)	R	(\$500,000)	R
66 Reduce Utility Budget Reduces the Department's utility budget.	(\$1,000,000)	R	(\$1,000,000)	R
67 Reduce the Fringe Benefit Continuation Budget Reduces the continuation budget increases for various fringe benefits accounts across the Department.	(\$5,429,410)	R	(\$5,429,410)	R
68 Eliminate Domestic Violence Rehabilitation Reserve Eliminates the Domestic Violence Rehabilitation Reserve, which was funded in 2008. The Department was able to establish the domestic violence programs without ever making use of the appropriation. The domestic violence programs will continue to serve inmates at the same level.	(\$100,000)	R	(\$100,000)	R
69 Eliminate Parole Commission Support Position	(\$87,369)	R	(\$87,369)	R
Eliminates a Parole Commission administrative support position (position number 60076645). This reduction will have minimal impact on the Commission.	-1.00		-1.00	
70 Eliminates Vacant Positions	(\$14,132,696)	R	(\$14,132,696)	R
Eliminates vacant positions throughout the Department.	-255.00		-255.00	

House Subcommittee on Justice and Public Safety	FY 11-12		FY 12-13	[
71 Eliminate Restoration Budget Reserve Eliminates a continuation budget increase that restores a non- recurring reduction to the Department's budget for a lower than expected inmate population.	(\$10,042,999) (\$11,957,001)	R NR	(\$10,042,999) (\$11,957,001)	R NR
B. Department Management				
72 Shift Accountants to Receipts	(\$110,829)	R	(\$110,829)	R
Funds accounting positions that support Correction Enterprise with receipts, eliminates the reimbursement from Correction Enterprise, and transfers the positions to the Correction Enterprise fund.	-8.00		-8.00	
C. Prisons				
73 Eliminate Maintenance Positions at Central Prison	(\$221,696)	R	(\$221,696)	R
Eliminates five maintenance positions that manage the boiler operation at Central Prison. This reduction is possible due to facility improvements related to the Central Prison Hospital addition.	-5.00		-5.00	
74 Reduce Inmate Costs Reduces inmate costs by enabling inmates with shorter sentences to be rewarded for positive conduct and good behavior. These inmates would otherwise not be able to benefit from sentence reduction credits for program completion. No inmate would serve less than their minimum sentence.	(\$2,500,000)	R	(\$2,500,000)	R
75 Establish Two Release Dates Per Month	(\$571,000)	R	(\$571,000)	R
Establishes two release dates per month for inmates leaving prison. Inmates would still be required to serve their mandatory sentence, but would enable the Department of Correction to reduce the costs associated with transportation and processing inmates by improved coordination.				
76 Shift Inmate Medical Costs to Medicaid	(\$3,000,000)	R	(\$3,000,000)	R
Shifts medical costs for Medicaid eligible inmates. The Department of Correction and the Department of Health and Human Services have developed a Memorandum of Understanding related to establishing the Medicaid eligibility of qualified inmates who receive inpatient services at a hospital and are away from the prison housing unit for 24 hours or longer. The Department of Correction will pay the State share of Medicaid.				
77 Transfer Inmate Welfare Funds				
Transfers a one-time payment of \$1 million from the Inmate Welfare Fund to the General Fund.	(\$1,000,000)	NR		
78 Transfer Correction Enterprise Funds				
Transfers a one-time payment of \$1 million from the Correction Enterprise Fund to the General Fund.	(\$1,000,000)	NR		

House Subcommittee on Justice and Public Safety	FY 11-12		FY 12-13	
79 Correction Enterprise Buy Back Directs Correction Enterprise to buy back items currently held in the Department's Central Supply Warehouse. This reduction would shift the responsibility for storing excess supplies from the Department to the receipt-supported Correction Enterprise Fund.	(\$1,300,000)	R	(\$1,300,000)	R
80 Eliminate Community Work Crews Eliminates Community Work Crews, which were partially restored in 2010 after a complete elimination in 2009. The Department was authorized to charge local government entities a \$150 per day fee to offset part of the cost of the eight-person crew plus one Correctional Officer. No local entity has ever paid the Work Crew fee.	(\$1,602,094) -39.00	R	(\$1,602,094) -39.00	R
81 Eliminate Double Celling at Pamlico Cl Eliminates funding for double celling of inmates at Pamlico Correctional Institution. Implementation of double celling has been cancelled due to county waste water treatment capacity issues.	(\$2,395,452) -57.00	R	(\$2,395,452) -57.00	R
82 Reduces Chaplains Reduces Chaplain positions at minimum and medium custody prisons, and maintains at least one Chaplain position at each of the 14 close custody prisons. Each prison facility has a designated staff member responsible for coordinating the involvement and supervision of the Community Volunteer Program. This designee will coordinate the community volunteers, including the religious volunteers, at the minimum and medium custody prisons.	(\$1,386,653) -25.00	R	(\$1,386,653) -25.00	R
83 Eliminate Correctional Officer Positions Eliminates 39 Correctional Officer positions associated with the Inmate Litter Crews. This reduction will eliminate positions that are not supported by receipts received from the Department of Transportation.	(\$1,560,000) -39.00	R	(\$1,560,000) -39.00	R
84 Eliminate Funding For Our Children's Place Eliminates the pass-through appropriation for Our Children's Place, which has yet to become operational.	(\$104,025)	R	(\$104,025)	R
85 Justice Reinvestment Act: Prison Closures Closes Cabarrus Correctional Center, Durham Correctional Center, Haywood Correctional Center, and another prison to be determined by the Deparatment of Correction effective January 1, 2012. These four minimum custody prisons are closing as part of the Justice Reinvestment Act reforms.	(\$5,379,669) -203.00	R	(\$10,759,336) -203.00	R
86 Justice Reinvestment Act: Diagnostic Center Eliminates 18 diagnostic center positions at Neuse Correctional Institution and Fountain Correctional Center for Women. These positions are being eliminated as part of the Justice Reinvestment Act reforms.	(\$616,884) -18.00	R	(\$822,513) -18.00	R

House Subcommittee on Justice and Public Safety	FY 11-12		FY 12-13	
Removes misdemeanants with sentences of six months or less from State prisons and houses them in county facilities. Structured Sentencing misdemeanants with sentences longer than six months and Driving While Impaired misdemeanants will remain in the custody of the State. This change is part of the Justice Reinvestment Act reforms. The fee section of the budget proposes increasing the following court costs to offset the costs of housing misdemeanants: the District Criminal Court Facility court cost, which will generate an estimated \$19 million; and the Service of Civil Process court cost, which will generate an estimated \$3.3 million. In addition, the fee section establishes a new court cost for Improper Equipment dispositions, which will generate an estimated \$12 million, and increases the daily jail fee and jail inmate medical co-pay. It is unknown how much the daily jail fee and co-pay increase will generate. These court cost increases are contingent upon passage of legislation increasing the number of days misdemeanants are housed in county jails.	(\$3,980,368)	R	(\$3,980,368)	R
88 Operating Reserves For New Hospital Facilities Reduces the operating reserves for the new hospitals at Central Prison and NC Correctional Institution for Women Mental Health Facility.	(\$299,859) (\$1,164,417) -3.00	R NR	(\$299,859)	R
89 Operating Reserves For New Facilities Provides funding to operate and staff new add-on facilities at Swannanoa Correctional Center for Women, Lanesboro Correctional Institution, Maury Correctional Institution, and Tabor Correctional Institution. These facilities will become operational in 2011 and 2012.	\$5,874,102 \$4,125,898 280.00	R NR	\$24,196,611 \$803,389 340.00	R NR
D. DACDP				
90 Reduce DACDP Administration Reduces the Division of Alcoholism and Chemical Dependency Programs (DACDP) administration and eliminates six positions.	(\$405,875) -6.00	R	(\$405,875) -6.00	R
Position Number Title Position Cost 60056812 Dep. Dir. Substance Abuse Serv. 60056814 Personnel Technician \$62,921 60056815 Administrative Officer III \$69,592 60056816 Administrative Secretary III \$46,780 60056678 Technology Support Technician \$52,751 60056679 Accounting Technician \$46,736				
91 Eliminate DACDP Private Treatment Beds Eliminates funding for two private contractual providers of minimum custody level treatment beds.	(\$5,233,354)	R	(\$5,233,354)	R

House Subcommittee on Justice and Public Safety	FY 11-12		FY 12-13]
E. Community Corrections				
92 Eliminate Women at Risk Eliminates all State funding for the Women at Risk program, a substance abuse treatment program for female probationers mainly serving Buncombe and Henderson counties.	(\$249,375)	R	(\$249,375)	R
93 Eliminate Summit House Eliminates all State funding for Summit House, a residential facility for female probationers at risk of revocation and their children. The program accepts women from any part of the State, but operates in Guilford and Mecklenburg counties.	(\$1,052,756)	R	(\$1,052,756)	R
94 Eliminate Harriet's House Eliminates all State funding for Harriet's House, a residential facility serving women upon release from prison and their children.	(\$195,937)	R	(\$195,937)	R
95 Broaden Access to Community Treatment Captures funds currently directed through non-profit pass- throughs and contracts into a fund within the Division of Community Corrections to provide community treatment services through fee-for-service contracts with local providers. The current pass-through recipients, including Women at Risk, Summit House, and Harriet's House, are eligible to apply to this fund to continue their program offerings.	\$4,138,260	R	\$4,138,260	R
96 Interstate Compact Receipts Funds the non-personnel operating costs of the Interstate Compact with receipts so the Division of Community Corrections can reduce the appropriations used to fund the Compact. This will have no impact on services. The fee is increasing from \$150 to \$250.	(\$125,000)	R	(\$125,000)	R
97 Reorganization of Victim Services Eliminates four victim service positions in the Community Corrections regional offices. The services provided by these positions can be managed within existing resources at the DOC Office of Victim Services.	(\$201,873) -4.00	R	(\$201,873) -4.00	R
98 DCC Reduction in Support Positions Eliminates 21 positions associated with middle management at the Division of Community Corrections that have become redundant due to district reorganization.	(\$880,727) -21.00	R	(\$880,727) -21.00	R
99 Eliminate DCC Personnel Tech Positions Eliminates the Personnel Technician position at each of the four Community Corrections division offices.	(\$156,215) -4.00	R	(\$156,215) -4.00	R

Revised Budget	\$1,340,202,159)	\$1,350,623,300	
Total Position Changes	-550.00		-490.00	
	(\$12,495,520)	NR	(\$11,153,612)	NR
Total Legislative Changes	(\$68,947,089)	R	(\$57,090,420)	R
101 Consolidate DCC Drug Lab Functions Closes four Community Corrections drug labs, leaving one open. Developments in the products for drug testing have reduced the need for labs.	-8.00	R	(\$345,043) -8.00	К
monitoring. The service will be provided through a lower-cost contract with the provider of the monitoring equipment. The contract shall including monitoring services for the Department of Juvenile Justice and Delinquency Prevention to maximize cost savings.		D		R
100 Outsource Electronic Monitoring Eliminates positions in the Community Corrections Technology Center overseeing offenders on house arrest with electronic	(\$475,331)	R	(\$475,331)	R
House Subcommittee on Justice and Public Safety	FY 11-12		FY 12-13	

Page I 18

Crime Control and Public Safety

GEN	IFI	RA		FI	IN	
GEI		κ	ᆫ	гι	JΙΝ	

_			<u> </u>			
R	ecommended Budget		FY 11-12 \$34,175,427		FY 12-13 \$34,175,427	
_	Legislative Changes					
Δ	Department-wide					
Λ.	Department-wide					
	102 Janitorial Services Reduces the line item for janitorial service Department to more accurately reflect actual		(\$47,794)	R	(\$47,794)	R
	103 Waste Removal Services Reduces the line item for waste removal service Department to more accurately reflect accurately ref		(\$64,411)	R	(\$64,411)	R
	104 Utilities				(\$56,103)	R
	Reduces the line item for utilities througho in the second year of the biennium.	out the Department			(\$66,166)	
В.	Administration					
	105 Criminal Justice Information Network (CJ	-	(\$154,423)	R	(\$154,423)	R
	Eliminates two positions assigned to provide					
	CJIN. The following positions are eliminate	d:	-2.00		-2.00	
	Position	Total				
		sition Cost				
	60084100 Admin. Assistant II	\$ 50,559				
	60084125 CJIN Director	\$103,864				
	106 Consolidation Reduction		(\$542,660)	R	(\$1,085,320)	R
	Eliminates executive level positions as a re					
	consolidation of the Departments of Juvenile Delinquency Prevention, Crime Control and Pu		-9.75		-9.75	
	Correction. Position eliminations are effect					
	2011. The following positions are eliminate	d in CCPS:				
	Position	Total				
		sition Cost				
	60084098 Secretary	\$146,310				
	60084129 Chief Operating Officer	\$136,740				
	60084134 Assistant Secretary 60084138 Controller	\$131,349 \$122,290				
	60084158 Dir. of Human Resources	\$119,565				
	60084127 Director of IT	\$131,028				
	60084159 Leg. Affairs Program Mgr.	\$ 65,810				
	60084130 Special Assistant to the Sec. 60084132 Administrative Assistant	\$103,608 \$ 68,473				
	60084133 Administrative Assistant	\$ 60,147				

House Subcommittee on Justice and Public Safety	FY 11-12		FY 12-13	
C. National Guard				
107 Reorganization of National Guard Support Reduces the operating budget for National Guard armories and reduces operating support and staffing costs in the Adjutant General's office.	(\$754,787)	R	(\$754,787)	R
D. Butner Public Safety				
108 Butner Public Safety Efficiencies Reduces the appropriation for Butner Public Safety by 10% in FY 2011-12 and 15% in FY 2012-13.	(\$209,465)	R	(\$314,197)	R
E. Civil Air Patrol				
109 Civil Air Patrol Administrative Support	(\$151,084)	R	(\$151,084)	R
Eliminates two positions and associated operating costs that provide administrative support for the Civil Air Patrol (CAP). CAP is an auxiliary of the US Air Force (USAF). The North Carolina Wing of CAP has 1,400 volunteers. Administrative functions currently provided by the paid positions can be absorbed by volunteers or supported by funding from USAF. The following positions are eliminated:	-2.00		-2.00	
Position Total Number Title Position Cost 60084278 Administrative Officer II \$59,565 60084279 Admin. Secretary III \$48,210				
110 Civil Air Patrol Rent Provides funding to the NC Wing of the Civil Air Patrol to assist with the rent and other operating costs on the Headquarters building located in Alamance County.	\$16,835	R	\$16,835	R
F. State Capitol Police				
111 Reorganize State Capitol Police	(\$2,267,303)	R	(\$2,267,303)	R
Reorganizes State Capitol Police to focus on security in and around State-owned buildings in Wake County.	-40.00		-40.00	
G. Alcohol Law Enforcement				
112 ALE Administration	(\$1,064,210)	R	(\$1,064,210)	R
Eliminates five positions in Alcohol Law Enforcement administration. Increases Lottery receipts by \$200,000 and makes other reductions to operating costs.	-5.00		-5.00	
H. Division of Emergency Management				
113 Shift Positions to Receipt Support	(\$539,974)	R	(\$539,974)	R
Makes 16 positions in the Division of Emergency Management 50% receipt supported.	-8.00		-8.00	

(\$203,257)

-5.00

(\$203,257)

-5.00

R

J. Law Enforcement Support Services

114 General Fund Appropriation for LESS

Eliminates the General Fund appropriation for LESS and transfers the evidence and DNA storage warehouse to the NC Crime Lab. The Secretary of the Department shall appoint a designee to coordinate the surplus federal property and first-responder purchasing programs for local law enforcement agencies. The following positions are eliminated:

Position		Total
Number	Title	Position Cost
60084103	Director LESS	\$95,410
65011786	Processing Assistant V	\$37,553
65011787	Processing Assistant V	\$37,553
65011788	Processing Assistant V	\$37,553
65011789	Processing Assistant V	\$37,553

K. Highway Patrol

115 Highway Patrol

Appropriates funds for the Highway Patrol in a new fund code in Budget Code 14900. In previous years, the budget for the Highway Patrol has been budgeted directly from the Highway Fund. Beginning in FY 2011-12, funds will be transferred from the Highway Fund to the General Fund for the support of the Highway Patrol. Reductions to the Highway Patrol's budget for FY 2011-13 have been itemized in the Transportation section of the Committee Report. Non-Highway Fund receipts collected by the Highway Patrol will also be budgeted in the new fund code.

L. Department of Public Safety

116 Consolidation Reserve

Creates 15 new positions for the new Department of Public Safety. These positions are effective January 1, 2012, except for the secretary position, which is effective October 1, 2011. The following positions are created:

		Total
Title	FTE	Position Cost
Secretary	1.0	\$146,310
Chief Operating Officer	1.0	\$150,382
Administrative Assistant	2.0	\$139,638
Controller	1.0	\$136,947
Chief Financial Officer	1.0	\$118,364
Dir. of Human Resources	1.0	\$136,387
Director of IT	1.0	\$157,100
Public Information Officer	1.0	\$ 87,771
Legislative Liaison	1.0	\$ 97,686
Deputy Secretary	5.0	\$647,052

\$193,527,300 R \$190,394,000 R

2,293.50 2,243.50

\$908,817 R \$1,817,635 R

15.00 15.00


House Subcommittee on Justice and Public Safety	FY 11-12	FY 12-13	
Total Legislative Changes	\$188,453,584 R	\$185,525,607 R	
Total Position Changes	2,236.75	2,186.75	
Revised Budget	\$222,629,011	\$219,701,034	

Highway Patrol			Budget Code:	24960
	FY 2011-12		FY 2012-13	
Beginning Unreserved Fund Balance	\$0		\$0	
Recommended Budget				
Requirements	\$221,219,607		\$221,219,607	
Receipts	\$221,190,127		\$221,190,127	
Positions	2,384.50		2,384.50	
Legislative Changes				
Requirements:				
Transfer SHP Funds to General Fund Support	(\$221,219,607)	R	(\$221,219,607)	R
Transfers the budget for the Highway Patrol from Budget Code 24960 to a new fund code in	\$0	NR	\$0	NR
Budget Code 14900 - Crime Control and Public Safety. A corresponding item in the Justice and Public Safety section of the Committee report appropriates funds from the General Fund to the Highway Patrol.	-2,384.50		-2,384.50	
Subtotal Legislative Changes	(\$221,219,607)	R	(\$221,219,607)	R
	\$0	NR	\$0	NR
	-2,384.50		-2,384.50	
Receipts:				
Transfer Highway Fund Receipts	(\$217,567,328)	R	(\$217,567,328)	R
Transfers Highway Fund receipts for the Highway Patrol to General Fund availability. The Transportation section of the Committee Report reduces the transfer for the Highway Patrol by \$24 million. The total amount transferred to General Fund availability will be \$193,527,300 in FY 2011-12 and \$190,394,000 in FY 2012-13.	\$0	NR	\$0	NR
Transfer Highway Patrol Receipts	(\$3,622,799)	R	(\$3,622,799)	R
Transfers non-Highway Fund Highway Patrol receipts to a new fund code in Budget Code 14900 - Crime Control and Public Safety.	\$0	NR	\$0	NR

House Appropriations Subcommittee on Justice and Public Safety

	FY 2011-12	FY 2012-13	
Subtotal Legislative Changes	(\$221,190,127) R	(\$221,190,127) R	
	\$0 N	R \$0 NR	
Revised Total Requirements	\$0	\$0	
Revised Total Receipts	\$0	\$0	
Change in Fund Balance	\$0	\$0	
Total Positions	0.00	0.00	
Unappropriated Balance Remaining	\$0	\$0	

GENERAL GOVERNMENT Section J



Administration

GEN	IERAL	FUND
-----	-------	-------------

Recommended Budget	FY 11-12 \$69,700,026		FY 12-13 \$69,700,026	
Legislative Changes				
1111 Office of the Secretary				
1 Eliminate Environmental Clearing House Function Eliminates Environmental Clearing House Function and position (Community Development Specialist 660013846) and benefits.	(\$74,144)	R	(\$74,144)	R
	1.00		-1.00	
1121 Fiscal Management	(\$4.00.00 7)	ь	(#400 00 7)	ь
2 Increase Receipt Support for Positions Increases receipt support for the following positions within	(\$188,907)	R	(\$188,907)	R
Fiscal Management (60014119, 60014102, 60014118, 60014100, 60014112, 60014114, 60014107).	-2.44		-2.44	
1122 Human Resources				
3 Reduce Operating Costs	(\$116,612)	R	(\$116,612)	R
Reduces operating accounts within the Human Resources Office.				
1123 Historically Underutilized Businesses				
4 Program Reduction	(\$81,820)	R	(\$81,820)	R
Eliminates salary (\$65,074) and benefits of one filled position: 60014897.	-1.00		-1.00	
1241 Management Information Systems				
5 Move Position to Receipts Support	(\$83,455)	R	(\$83,455)	R
Moves a State Construction Office related position (Business and Technology Applications Analyst 60014137) to receipts support.	-0.85		-0.85	
1264 Agency for Public Telecommunications				
6 Transfer Agency for Public Telecommunications to Receipt Support	(\$617,497)	R	(\$617,497)	R
Requires the APT division to become fully receipt supported. In addition to operating costs, the following positions will be receipt supported:	-7.71		-7.71	
Executive Director (60014546) Administrative Assistant II (60014548) Television Engineer III (60014554) Television Producer/Director III (60014564) Television Producer Director II (60014556) Television Producer Director III (60014555) Administrative Officer III (60014547)				

SUBTOTAL Operating Expenses (\$50,783)

FY 11-12

FY 12-13

(\$1,159,596)

-14.52

R

1311 Office of State Personnel

```
7 Eliminate Positions and Reduce Operating Expenses
                                                                   ($1,159,596)
Eliminates salaries and benefits of 8.25 vacant and 6 filled
positions, and transfers .27 position to receipts; and
                                                                          -14.52
reduces operating expenses.
Vacant Positions
60013785 HR Consultant
                             ($65,000)
60013823 HR Consultant
                             ($65,000)
60013793 HR Consultant
                             ($65,124)
60013838 HR Associate
                             ($46,335)
60013764 Adm. Support
                             ($31,889)
60013777 Division Director
                             ($91,500)
60013742 Division Director
                             ($57,010) - .50 FTE
65012021 HR Partner
                             ($40,250) - .75 FTE
60013784 HR Consultant
                             ($50,932)
531211 SPA Reg Salary ($513,040)
531511 Soc Sec ($39,248)
531521 Retirement ($47,910)
531561 Medical ($39,440)
SUBTOTAL Vacant Positions ($639,638)
Filled Positions
60013804 HR Partner Per. Officer ($68,303)
60013744 HR Associate ($47,432)
60013790 HR Manager ($97,353)
60013782 Associate Position ($38,851)
60013798 Partner Position ($70,046)
60013836 Adm. Support Assoc ($26,208)
60013818 HR Manager ($28,300) - .27 FTE
531211 SPA Reg Salary ($376,493)
531511 Soc Sec ($ 28,802)
531521 Retirement ($ 36,780)
531561 Medical ($ 27,100)
SUBTOTAL Filled/Receipted Pos ($469,175)
Operating Expenses
532140 Data Processing ($3,404)
532150 Academic Services ($1,500)
532700 Travel($1,500)
532930 Registration Fees ($5,000)
535830 Member Dues&Subs ($5,000)
536905 OJT Incentive Program ($10,000)
5328XX IT Costs ($24,379)
```

Page J 2 Administration

FY 11-12

(\$750,012)

-9.00

FY 12-13

1311 Office of State Personnel

8 Human Resources Development

Provides funding to implement two components of a comprehensive Human Capital Management (HCM) System, specifically \$1.5 million will support a Learning Management System and \$1 million is for a Performance Management System. A comprehensive HCM system will provide significant cost savings to internal state operations as a result of the shift from a paper intensive, manual process to an automated process. Funds from the NCFlex FICA Fund will be used to support the program components. The Office of State Controller will transfer funds from the NCFlex FICA Fund to the Office of State Personnel.

1411 State Construction

9 Wove Posit	tions to Re	ceipt Support
Uses a portion	of the 5%	Contingency Reser
	the Ctete	Construction Offi

O Maria Danitiana ta Danaint Commant

rve for all capital ice's control to

R (\$750

(\$750,012)

-9.00

R

R

R

projects under the State Construction Office's control to fund nine positions. The positions are as follows:

60014589 Mechanical Engineer

60014582 Engineer

60014588 Engineer

60014614 Engineer

60014580 Engineer

60014608 Construction Contracts Administrator

60014700 Control System Technician

60014590 Engineer

60089475 Engineer

1412 State Property

1

Consolidates Plan Review position with Code Review. One Management Engineer III position (60014636) and benefits will be eliminated.

(\$89,028) R

(\$89,028)

(\$66,047) R (\$66,047)

11 Move Positions to Receipt Support

Increases support from the Land Fund for a portion of four positions:

50,047)

-1.00

-1.07

-1.07

-1.00

60014639 Real Property Agent II

60014635 Real Property Manager

60014637 Real Property Agent III

60014640 Real Property Agent III

1421 Building Reserves

12 Fund Building Reserve for the Department of Health and Human Services

Funds the Public Health Lab and Office of the Medical Examiner Building that will come online during FY 2011-12.

\$1,473,580 R \$3,377,710 R

House Subcommittee on General Government	FY 11-12		FY 12-13	
1421 Facilities Management				
13 Eliminate Positions in Facility Management	(\$544,533)	R	(\$544,533)	R
Eliminates the following positions in the Facilities Management division. The positions are as follows:	-10.75		-10.75	
60014761 Facilities Maintenance Tech. 60014822 Building and Environmental Tech. 60014824 Building and Environmental Tech. 60014737 Plasterer 65011759 Facilities Maintenance Tech. 65011754 Building and Environmental Tech. 65011755 Building and Environmental Supervisor 60014721 Housekeeping Contract Admin. 60014784 Housekeeping Procurement Asst. 60014708 Painter 60014781 Housekeeping Supervisor				
1421 Facility Management				
14 Move Position to Receipts	(\$51,644)	R	(\$51,644)	R
Moves a carpenter position (60014730) to receipts support.	-1.00		-1.00	
15 Consolidate Function	(\$41,232)	R	(\$41,232)	R
Consolidates a position within Pest Control and Greenhouse Management. One position (Facilities Maintenance Tech 60014763) and benefits will be eliminated.	-1.00			
1511 Purchase and Contract				
16 Eliminate Purchase and Contract Positions	(\$480,268)	R	(\$480,268)	R
Eliminates seven vacant purchase and contract positions. Positions affected are as follows:	-7.00		-7.00	
State Procurement Specialist III 60013871 Administrative Assistant III 60013904 Engineer 60013872 Auditor 65011990 State Procurement Specialist 65011994 Auditor 65011991 State Procurement Specialist III 65011993				
1731 NC Council for Women				
17 Program Reduction	(\$101,839)	R	(\$101,839)	R
Eliminates regional office and redistributes oversight	(+ : - : ,)		(+ 1 - 1,)	
responsibilities for local grantees.	-2.00		-2.00	
1732 Displaced Homemakers Program				
18 Program Reduction	(\$15,247)	R	(\$15,247)	R
Reduces appropriation for Displaced Homemakers grant funding and administrative costs by 5%. The remaining appropriation for Displaced Homemakers is \$289,700 each year.				

House Subcommittee on General Government	FY 11-12		FY 12-13	
1734 Rape Crisis Program 19 Program Reduction Reduces appropriation for Sexual Assault grant funding and administrative costs by 5%, which provides an appropriation \$2,871,270 each year.	(\$151,120)	R	(\$151,120)	R
1741 Human Relations Commission				
20 Human Relations Commission Transfer Authorizes a Type I transfer of the Human Relations Commission from the Department of Administration to the Office of Administrative Hearings. The Commission's Fair Housing responsibilities will continue in the Office of Administrative Hearings.	(\$841,613) -10.68	R	(\$841,613) -10.68	R
1742 Martin Luther King Commission				
21 Eliminate Grant Funding Eliminates funding for the grants managed by the Commission.	(\$42,465)	R	(\$42,465)	R
1761 Youth Advocacy & Involvement Office				
22 Personnel Adjustment and Operations Reduction	(\$381,996)	R	(\$381,996)	R
Maintains the Office in the Department of Administration, but eliminates salaries and benefits of two vacant and four filled positions (\$344,756) and reduces funds for operations (\$37,240).	-6.00		-6.00	
Vacant Positions: 60014505 Advocacy Specialist II/Assistant Director (\$53,879) 60014063 Administrative Officer II (\$39,078)				
Filled Positions 60014503 Advocacy Specialist I (\$39,190) 60014504 Advocacy Specialist I (\$40,624) 60014065 Administrative Officer II (\$47,953) 60014506 Administrative Secretary III (\$41,467)				
Operating Expenses (\$37,240)				
1771 Veterans Affairs - Administration				
23 Program Reduction	(\$562,135)	R	(\$562,135)	R
Reduces the appropriation by realigning the budget to more closely reflect actual expenditures, and leaves \$73,545 in the account. Eliminates salary and benefits of one filled position:	-1.00		-1.00	
#60014249				
531211 SPA Reg Salary (\$48,415) 531511 Soc Sec (\$ 3,704) 531521 Retirement (\$ 5,088) 531561 Medical (\$ 4,930)				

House Subcommittee on General Government	FY 11-12]	FY 12-13	
1771 Veterans Affairs - Administration	(\$50,000)	R	(\$50,000)	R
24 Reduces Program Funding Reduces funding for the Aid to Counties Program.	(\$30,000)	IV.	(\$50,000)	
25 Reduced Scholarship Funding Reduces the General Fund appropriation for scholarships by 15%, leaving \$1,750,589 in the budget each year.	(\$308,927)	R	(\$308,927)	R
1810 State Ethics Commission				
26 Adjust Personnel and Reduce Operating Budget	(\$219,519)	R	(\$219,519)	R
Eliminates salaries and benefits of a vacant Program Assistant V position at \$33,582, and an Attorney II position at \$85,241 that is filled. Additionally reduces IT Services.	-2.00		-2.00	
Vacant Position 60088569 Program Assistant V (\$33,582)				
531211 SPA Reg Salary (\$33,582) 531511 Soc Sec (\$2,569) 531521 Retirement (\$3,529) 531561 Medical (\$4,930) Subtotal Vacant Position (\$44,610)				
Filled Position 65012031 Attorney II (\$85,241)				
531211 SPA Reg Salary (\$ 85,241) 531511 Soc Sec (\$ 6,521) 531521 Retirement (\$ 8,959) 531561 Medical (\$ 4,930) Subtotal Vacant Position (\$105,651)				
Operating Budget Reductions 532140 IT Services (\$64,408) IT 5% Reduction (\$ 4,850) Subtotal Operating Budget (\$72,479)				
27 Transfer Lobbyist Registration and Campaign Reporting Transfers three positions in Lobbyist Registration and Compliance from the Department of Secretary of State to State Ethics Commission (Director - 60008800, Investigator - 60008806, and Registrar/Examiner - 60008801) with \$248,041 to support responsibilities. Additionally, transfers the 12 positions in the Campaign Reporting Division from the State	\$1,347,454 15.00	R	\$1,347,454 15.00	R

Board of Elections to State Ethics Commission with \$1,099,413 to support personnel and operating budget requirements.

otal Position Changes	-80.52		-80.52	
otal Legislative Changes	(\$5,131,332)	R	(\$3,227,202)	
31 Reduce Longevity and Fringe Benefits to Actual Reduces Longevity and Fringe Benefits to actual.	(\$62,022)	R	(\$62,022)	
30 Reduce Payments to ITS Reduce payments to ITS by 5% (532800).	(\$58,871)	R	(\$58,871)	
more than 100 days. The positions are as follows: 60014067 Administrative Secretary II (\$49,617) 60014580 Engineer (\$84,887) 60014595 Processing Assistant V (\$49,967) 60014666 Facility Maintenance Supervisor (\$72,924) 60014827 Facility Maintenance Tech-Mechanical Trd (\$41,287) 60014702 Boiler Operator II (\$43,096) 60013868 Processing Assistant V (\$5,601) 60014243 Processing Assistant III (\$37,150) 60014547 Administrative Officer III (\$81,143) 6001466 Facility Maintenance Tech - Mech Trades (\$53,376) 60014117 Accountant (\$62,792) 60014798 Facility Maintenance Tech - Mech Trades (\$47,446) 65011753 Building & Environmental Technician (\$3,923) 65011757 Facility Maintenance Tech - Mech Trades (\$52,130) 60014656 Facility Maintenance Tech - Mech Trades (\$46,421) 60014904 Administrative Officer II (\$33,390) 65011992 State Procurement Specialist III (\$64,010) 60014074 Community Development Specialist I (\$32,415) 60014208 Veterans Service Officer (\$48,277) 60014691 Boiler Operation Shift Supervisor I (\$45,142) 60014063 Administrative Officer II (\$51,105) 60013926 Administrative Secretary III (\$42,630)	(\$58.871)	R	(\$58.871)	
epartment-wide 29 Eliminate Vacant Positions Eliminates 15.50 vacant positions and associated benefits at the Department of Administration that have been vacant for	(\$811,817) -15.50	R	(\$811,817) -15.50	
28 Reduce E-Commerce Reserve Reduces the E-Commerce Reserve by eliminating SL. 2010-31, Sec. 6.19 for the purchase of \$1,000,0000 in Smart Cards and \$3,483,526 in funds to be used in FY 2012 for E-Procurement system upgrades for a total reduction of \$4,483,526. Funds are being transferred to General Fund availability.				
ouse Subcommittee on General Government	FY 11-12		FY 12-13	

Auditor

	GE	NERA	L FUND	
Recommended Budget	FY 11-12 \$13,063,656		FY 12-13 \$13,063,656	
Legislative Changes				
1110 - Administration 32 Reduce Payments to ITS Reduces IT payments to reflect a reduction in Community College and UNC Audits (532800).	(\$41,992)	R	(\$41,992)	R
1210 Field Audit Division 33 Reduce Audits at Community Colleges and University of North Carolina	(\$329,461)	R	(\$1,511,000)	R
Reduces the number of audits at the North Carolina Community College System (NCCCS) campuses to the statutory minimum of once every five years. The University of North Carolina (UNC) will receive a fiscal control audit every three years. Both UNC and NCCCS campuses will be allowed to use State appropriated funds for private audits as necessary and may contract with the Office of State Auditor for such services. In FY 2011-12, four positions will be eliminated. In FY 2012-13, it is the intention for positions related to UNC and NCCCS audits to become receipt supported. The four positions with associated benefits for elimination are as follows:	-4.00		-17.00	
60008883 Adm. Support Spec. (\$58,496) 60008950 Assistant State Auditor (\$96,274) 60008961 Assistant State Auditor (\$84,096) 60008811 Assistant State Auditor (\$90,595)				

Auditor Page J 8

House Subcommittee on General Government	FY 11-12		FY 12-13	
1210 - Field Audit Division				
34 Eliminate Performance Audit Division	(\$1,543,988)	R	(\$1,543,988)	R
Eliminates the Performance Audit Division and transfers funding for up to 3 positions to the Program Evaluation Division at the North Carolina General Assembly. Positions are as follows:	-19.00		-19.00	
60008936 Asst. State Auditor (\$58,559) 60089836 Asst. State Auditor (\$61,647) 60089837 Performance Auditor (\$66,373) 60008869 Asst. State Auditor (\$66,373) 60008935 Asst. State Auditor (\$66,373) 60008962 Asst. State Auditor (\$69,918) 60008840 Performance Auditor (\$72,281) 60008857 Asst. State Auditor (\$74,376) 60008850 Asst. State Auditor (\$75,049) 60008850 Asst. State Auditor (\$77,285) 60008983 Asst. State Auditor (\$79,274) 60008992 Assistant State Audit Manager (\$93,550) 60008952 Performance Audit Supervisor (\$93,550) 60008855 Asst. State Audit Manager (\$94,732) 6000891 Asst. State Audit Manager (\$94,732) 60008931 Asst. State Audit Manager (\$94,627) 60008831 Asst. State Audit Manager (\$114,607) 60008832 Asst. State Audit Manager (\$118,837)				
1210 Field Office Division				
35 Lease Reduction Eliminates leases in Asheville, Charlotte, Fayetteville, Edenton, and Greensboro.	(\$62,635)	R	(\$62,635)	R
Total Legislative Changes	(\$1,978,076)	R	(\$3,159,615)	R
Total Position Changes	-23.00		-36.00	
Revised Budget	\$11,085,580		\$9,904,041	

Auditor Page J 9

Cultural Resources

	GEI	NERA	L FUND	
Recommended Budget	FY 11-12 \$72,664,633]	FY 12-13 \$72,664,633]
Legislative Changes				
1110 Office of the Secretary 36 Personnel Adjustment Eliminates salaries and benefits of three vacant positions - 2 in the Cultural Heritage Tourism Program and a Personnel Analyst III.	(\$194,721)	R	(\$194,721)	R
Vacant Positions 60083263 Deputy HR Director (\$65,451) 65011686 Multi-Cultural and Development Officer (\$38,174) 65011687 Community Development Director (\$48,654)				
531211 SPA Reg Salary (\$152,279) 531511 Soc Sec (\$ 11,650) 531521 Retirement (\$ 16,005) 531561 Medical (\$ 14,787)				
1230 Archives & Records				
37 Personnel Adjustment Eliminates salary and benefits of a vacant position: 60083352 (Local Records Supervisor).	(\$59,541)	R	(\$59,541) -1.00	R
531211 SPA Reg Salary (\$46,219) 531511 Soc Sec (\$3,535) 531521 Retirement (\$4,858) 531561 Medical (\$4,929)				
38 Personnel Adjustment	(\$191,368)	R	(\$191,368)	R
Transfers four positions to Archives and Records Management (ARM) receipts.	-4.00		-4.00	
#60083376 - Processing Assistant IV #60083348 - Accounting Technician #60083346 - Archives and Records Professional #60083353 - Archives and Records Professional				
531211 SPA Reg Salary (\$145,271) 531511 Soc Sec (\$11,113) 531521 Retirement (\$15,268) 531561 Medical (\$19,716)				

Cultural Resources

#60083529 and #60083536 Building Environmental Technician

#60083532 and #60083533 Security Guard

FY 12-13

1241 State Historic Sites

```
#60083404 Historic Sites Specialist I
531211 SPA Reg Salary ($662,320)
531511 Soc Sec ($50,667)
531521 Retirement ($69,610)
531561 Medical ($101,045)
532188 Lawn & Garden Service Agreement ($40,262)
532199 Misc Contractual Service ($43,642)
532210 Enrg Ser - Electrical ($62,338)
532220 Enrq Ser - Nat Gas/ Propane ($26,742)
532230 Enrg Ser - Water & Sewer ($8,123)
532331 Repairs - Motor Vehicles ($195)
532333 Repairs - Other Equip ($18,460)
532390 Repairs- Other ($40,262)
532430 Maint - Equip ($3,292)
532490 Maint Agreement - Other ($385)
532714 Transp - Grnd - In state ($6,825)
532811 Telephone Serv ($5,708)
532840 Postage, Freight, Delivery ($3,241)
532911 Property - Insurance ($3,335)
532919 Other Insurance ($235)
532942 Other Emp Educ Expense ($40)
533320 Diesel Fuel ($860)
533900 Other Materials & Supplies ($4,692)
535830 Membership, Dues, & Subscrip ($236)
       FY 2012-13 ($1,152,515)
Total
```

1242 Tryon Palace

531561 Medical (\$49,290)

40 Transfers Positions to Receipts-support

(\$375,075)(\$375,075)Transfers the historic site's maintenance program to receiptssupport. -10.00 -10.00 #60083572 Painter #60083563 Carpenter II #60081462 and 60083559 Maintenance Mechanic IV #60083568, 60035571, 65011458, 65011459, and 60083567 Building Environmental Technicians #65011430 Assistant Special Events Coordinator 531211 SPA Reg Salary (\$275,715) 531511 Soc Sec (\$21,092) 531521 Retirement (\$28,978)

Page J 12 Cultural Resources

House Subcommittee on General Government	FY 11-12		FY 12-13
1245 NC Maritime Museum			
41 Transfer to Receipts-support	(\$59,265)	R	(\$59,265) R
Transfers support for the Cape Lookout Studies Program and .75 FTE of position to receipts available from private partnership funds.	-0.75		-0.75
#60083654 Associate Museum Curator			
531211 SPA Reg Salary (\$31,834) 531511 Soc Sec (\$2,435) 531521 Retirement (\$3,346) 531561 Medical (\$3,697) 532199 Misc Contractual Serv (\$7,500) 532333 Repairs- Other Equip (\$863) 532714 Transp - Grnd, In State (\$1,500) 532715 Transp - Grnd, Out State, In U.S. (\$225) 532721 Lodging - In State (\$1,275) 532724 Meals- In State (\$1,013) 532930 Registration Fees (\$750) 533110 General Office Supplies (\$375) 533720 Educ Supplies (\$137) 534539 Other Equip (\$4,315)			
1247 Office of State Archaeology			
42 Program Reductions	(\$171,242)	R	(\$171,242) R
Suspends the operations of the Archaeology Laboratory and Curation Facility and eliminates salaries and benefits of three filled positions:	-3.00		-3.00
#60083679 Archaeological Technician (\$27,544) #60090494 Archives & Records Professional (\$48,454) #60083676 Archaeologist II (\$54,341)			
531211 SPA Reg Salary (\$130,339) 531461 Longevity (\$2,446) 531511 Soc Sec (\$9,971) 531521 Retirement (\$13,699) 531561 Medical (\$14,787)			
1250 Historic Preservation Office			
43 Transfer to Receipts-support	(\$71,106)	R	(\$71,106) R
Transfers 1.5 positions to federal grant receipts.	1.50		1.50
#60083622 Office Assistant III #60083629 Historic Preservation/Restoration Specialist I (.5FTE)	-1.50		-1.50
531211 SPA Reg Salary (\$53,921) 531511 Soc Sec (\$ 4,124) 531521 Retirement (\$ 5,667) 531561 Medical (\$ 7,394)			

Cultural Resources

House Subcommittee on General Government	FY 11-12		FY 12-13	
1320 Museum of Art				
44 Operating Reductions	(\$471,601)	R	(\$471,601)	R
Reorganizes and consolidates Museum of Art operations by eliminating salaries and benefits of four vacant positions and eight filled positions.	-10.75		-10.75	
Vacant Positions #65011450 Maintenance Mechanic II (\$27,544) #60096176 Office Assistant IV (.5 FTE) (\$28,500) #65011451 Art Museum Curator (\$50,400) #60083791 Office Assistant III (\$34,319)				
Filled positions #60083795 Security Guard (\$24,861) #65005187 Security Guard (\$24,861) #60083773 Processing Assistant III (.25 FTE) (\$32,479) #60083774 Processing Assistant III (\$34,319) #60083772 Program Assistant IV (\$29,783) #60083754 Processing Assistant IV (\$31,389) #65005027 Art Handler (\$32,411) #60083769 Library Technician (\$36,378)				
531111 EPA- Reg Salaries- Approp (\$ 50,400) 531211 SPA- Reg Salaries- Appropr (\$298,285) 531511 Soc Sec (\$27,022) 535121 Retirement (\$37,125) 531561 Medical (\$54,169)				
1330 NC Arts Council				
45 Grant Program Reduction	(\$581,000)	R	(\$581,000)	R
Reduces funding for the Basic Grants Program, which provides \$3,292,320 for each year of the 2011-2013 Biennium.	, ,		, ,	
46 Operating Reductions Eliminates 1.75 vacant positions and 1 filled position by	(\$140,408)	R	(\$140,408)	R
reassigning duties and consolidating grant categories.	-2.75		-2.75	
Vacant Positions #60083908 Arts Development Consultant (\$40,856) #60083931 Information & Communication Specialist I (.75 FTE) (\$27,734)				
Filled Position #60083927 Information & Communication Specialist II (\$38,767)				
531211 SPA- Reg Salaries- Appropr (\$107,357) 531511 Soc Sec (\$8,213) 535121 Retirement (\$11,283) 531561 Medical (\$13,555)				
47 Grant Program Reduction Reduces funding for Grassroots Arts Program which provides \$2,303,708 for each year of the 2011-2013 Biennium.	(\$406,537)	R	(\$406,537)	R

House Subcommittee on General Government	FY 11-12		FY 12-13	
1330 NC Arts Council				
48 Eliminate Non-Competitive Funding	(\$40,957)	R	(\$40,957)	R
Eliminates funding for the Vagabond School of Drama.				
49 Eliminate Non-Competitive Funding	(\$218,957)	R	(\$218,957)	R
Eliminates funding for the Lost Colony.				
50 Eliminate Non-Competitive Funding	(\$218,957)	R	(\$218,957)	R
Eliminates funding for the Shakespeare Festival.				
1340 NC Symphony				
51 Reduce Grant Funding	(\$217,310)	R	(\$217,310)	R
Reduces grant funding for statewide concerts by 10%.				
1410 State Library Services				
52 Personnel Adjustment Consolidates and eliminates two layers of management in the	(\$499,423)	R	(\$499,423)	R
State Library of NC. Transfers a position to federal receipts.	-9.00		-9.00	
Filled Positions				
#60083815 Office Assistant V (\$36,434) #60083867 Library Technician (\$32,029)				
#60083850 Library Technician (\$32,758) #60083853 Library Technician (\$28,327)				
#60083861 Processing Assistant IV (\$35,575)				
Vacant Positions				
60083822 Assistant State Librarian (\$58,701) #60083844 Library Supervisor (\$54,692)				
#60083904 Office Assistant III (\$26,646)				
Transferred to Federal Receipts Position #60083901 Library Professional (\$79,963)				
531211 SPA Reg Salary (\$385,125)				
531511 Soc Sec (\$ 29,460) 531521 Retirement (\$ 40,477)				
531561 Medical (\$ 44,361)				
1480 Statewide Programs & Grants				
53 Program Reduction	(\$2,330,374)	R	(\$2,330,374)	R
Reduces State-Aid to local libraries by 15%.				

House Subcommittee on General Government	FY 11-12	FY 12-13	
1500 Museum of History			
54 Program Reductions	(\$383,505)	R (\$383,505)	R
Reorganizes and consolidates the museum and its regional branches in the areas of administration, program, and operating functions. Eliminates salaries and benefits of 5 vacant positions and 4 filled positions.	-9.00	-9.00	
Vacant Positions #60083949 Art Handler (\$25,705) #60083990 Curator of Furnishings & Decorative Arts (\$42,860) #60083981 Library Professional (\$40,000) #60084030 Museum Specialist (\$33,229) #60084043 Security Guard (\$24,861)			
Filled Positions #60083942 Public Information Assistant IV (\$27,615) #60083957 Public Information Assistant III (\$32,258) #60084036 Museum Specialist (\$32,796) #60084035 Process Assistant IV (\$27,615)			
531211 SPA Reg Salary (\$287,039) 531511 Soc Sec (\$21,934) 531521 Retirement (\$30,168) 531561 Medical (\$44,361)			

House Subcommittee on General Government	FY 11-12	FY 12-13
1500 Museum of History		
55 Museum Closure	(\$240,876) R	(\$307,897) R
Closes the Museum of the Cape Fear and transfers artifacts to the Museum of History in Raleigh.	-5.00	-13.00
Eliminates salaries and benefits of 1 vacant and 4 filled positions in FY 2011-12 and eliminates salaries and benefits of 8 additional filled positions in FY 2012-13.		
FY 2011-12		
Vacant Position #60084056 Security Guard (\$26,220)		
Filled Positions #60084055 Museum Specialist (\$32,796) #60084057 Historical Interpreter I (\$24,861) #60084051 Assoc. Museum Curator (\$40,105) #60084053 Bldg. Envir Tech. (\$25,718)		
531211 SPA Reg Salary (\$149,700) 531511 Soc Sec (\$ 11,452) 531521 Retirement (\$ 15,733) 531561 Medical (\$ 24,645) Operating Expenses (\$318,346)		
FY 2012-13		
Filled Positions #60084047 Administrator (\$66,029) #60084050 Adm Asst V (\$33,115) #60084048 Museum Specialist (\$38,824) #60084058 Bldg. & Env Tech (\$25,718) #60084052 Carpenter (\$30,361) #60084049 Assoc Museum Curator (\$38,599) #60084054 Museum Specialist (\$32,796) #60084059 Historic Interpreter (\$27,056)		
531211 SPA Reg Salary (\$442,468) 531511 Soc Sec (\$ 33,849) 531521 Retirement (\$ 46,503) 531561 Medical (\$ 64,077)		

House Subcommittee on General Government	FY 11-12	FY 12-13
Department-wide	(***	(*
56 Personnel Reductions Eliminates salaries and benefits of 8.51 additional positions vacant 6 months or more since January 1, 2011; and 21 positions vacant 100 or more days since March 31, 2011.	(\$1,378,440) I	R (\$1,378,440) R -29.51
Positions vacant for 6 months or more #60083367 Archives & Records Professional (\$1) #60083486 Office Assistant IV (\$30,417) #65010790 Transportation Coordinator (\$29,502) #60083569 Horticulture/grounds Technician (.38 FTE) (\$1,329) #65010906 Administrative Officer III (\$41,173) #65010907 Media Technician I (\$25,705) #60083505 Historic Interpreter I (\$24,861) #60090511 Museum Curator (\$38,174) #60090513 Museum Specialist (\$32,796) #60090514 Museum Exhibit Designer (.13 FTE) (\$6,626)		
531211 SPA Reg Salary (\$230,584) 531511 Soc Sec (\$17,640) 531521 Retirement (\$24,234) 531561 Medical (\$103,530)		
Positions vacant for 100 or more days #60080925 Heritage Tourism Officer (\$38,543) #65011681 Maritime Heritage Tourism Officer (\$35,337) #65011682 Heritage Tourism Officer (\$35,337) #65011683 Heritage Tourism Officer (\$35,337) #65011684 Heritage Tourism Officer (\$35,337) #65011685 Regional Development Officer (\$38,174) #65008750 Chief Financial Officer (\$78,916) #60083349 Office Assistant IV (\$29,656) #60090501 Records Management Analyst (\$37,000) #60083465 Historic Sites Specialist II (\$50,000) #60083470 Historic Site Assistant (\$25,355) #60083585 Museum Specialist (\$39,162) #65011433 Assistant Conservator (\$27,942) #6501801 Utility Worker Supervisor (\$27,380) #65010801 Utility Worker Supervisor (\$27,380) #65011464 Section Gardener (\$26,584) #65011455 Museum Exhibits Assistant (\$29,502) #65011424 Processing Assistant III (\$24,092) #60083777 Building & Environmental Technician (\$23,866) #60083804 Security Guard (\$24,861) #60083256 Deputy Secretary (\$115,000)		
531211 SPA Reg Salary (\$812,879) 531511 Soc Sec (\$62,185) 531521 Retirement (\$85,434) 531561 Medical (\$103,530)		
57 IT Reduction Reduces IT by 5%.	(\$55,184) I	R (\$55,184) R

Cultural Resources

House Subcommittee on General Government	FY 11-12	FY 12-13
Total Legislative Changes	(\$8,882,105) R	(\$9,525,383) R
Total Position Changes	-97.26	-117.76
Revised Budget	\$63,782,528	\$63,139,250

Cultural Resources

Cultural Resources - Roanoke Island Commission

	GE	NERA	L FUND	
Recommended Budget	FY 11-12 \$2,406,982		FY 12-13 \$2,406,982	
Legislative Changes				
1584 Roanoke Island Commission 58 Changes to Commission Funding Reduces General Fund appropriation by 50% in FY 2011-12 and eliminates all state funding in FY 2012-13 with Commission becoming self-supporting.	(\$1,203,491)	R	(\$2,406,982)	R
Total Legislative Changes	(\$1,203,491)	R	(\$2,406,982)	R
Total Position Changes				
Revised Budget	\$1,203,491		\$0	

General Assembly

	GE	NERA	L FUND	
Recommended Budget	FY 11-12 \$54,593,047		FY 12-13 \$54,593,047	
Legislative Changes				
1215 Building & Maintenance				
59 Reduce Division Budget and Personnel Reduces appropriations by funding Building & Maintenance Repairs from Carryforward Reserve each year. Additionally, eliminates salaries and benefits of 3.4 positions in FY 2012- 13.	(\$292,980) 0.00	R	(\$212,565) -3.40	R
60 Continuation Review of Building & Maintenance Division Conducts a Continuation Review of facility services in the General Assembly during the 2011-12 Interim. The budget for the division, minus reductions authorized for FY 2012-13, is included as non-recurring, pending the findings and recommendations that will be reported to the 2012 Session.	(\$2,572,506) \$2,572,506	R NR	(\$2,572,506) -31.60	R
1216 Food Service				
61 Reduce Operating Budget Increases prices in the cafeteria and snack bars by 10%. Additionally, eliminates salaries and benefits of 3.75 positions in FY 2012-13.	(\$103,648)	R	(\$210,348)	R
1217 Information Systems Division				
62 Various Reductions to Operations Reduces the operating accounts in ISD and uses Carryforward Reserve to support non-personnel costs and 2 Temporary Time-Limited positions to work with Redistricting.	(\$2,653,145)	R	(\$2,114,555)	R
1219 Program Evaluation Division				
63 Expand Division Staff	\$207,000	R	\$207,000	R
Expands staff in the Program Evaluation Division with the transfer of funding from the Performance Audit Division in the State Auditor's Office to support up to 3 positions.	3.00		3.00	
1900 Committees & Other Reserves				
64 Reduction to Reserves Reduces funding in the Reserves of Committees, Studies, and Contingencies (537195).	(\$888,527)	R	(\$636,435)	R

General Assembly Page J 21

House Subcommittee on General Government	FY 11-12		FY 12-13	
Department-wide				
65 Various Reduction to Operating Budget Reduces the budget each year in the following areas:	(\$1,127,343)	R	(\$576,157)	R
Reduces the number of interim days budgeted for Legislative Assistants from 3.5 days to 3 days during the first year of the biennium. Both years will be budgeted at 3.0 days during the interim with a reduction of \$691,223.				
Eliminates funding budgeted for the purchase of furniture (desk, chairs, tables & bookshelves)with a reduction of \$55,000 in FY 2011-12 and \$40,000 in FY 2012-13.				
Reduces funding for staff travel which includes travel reimbursements, registration fees and education reimbursement. However, funding is maintained for staff in the Program Evaluation Division and Fiscal Research Division to pursue studies and conduct routine visits to state agencies and facilities. The budget is reduced \$84,250 in FY 2011-12 and \$94,250 in FY 2012-13.				
Reduces some discretionary contracts and budgeted supplies within the Building & Maintenance and Food Services Sections with a reduction of \$57,773 in FY 2011-12 and \$81,810 in FY 2012-13.				
Eliminates funding for the Legislative Intern Program through the Department of Politics at NCSU with a reduction of \$133,200 in FY 2012-13.				
Reduces NCSL annual dues by 20% with a reduction of $\$51,097$ each year.				
Reduces appropriations by funding the Legislative Library Learning Resources and subscriptions from Carryforward Reserve with a reduction of \$188,000 in FY 2011-12 and \$175,800 in FY 2012-13.				
66 Personnel Adjustments	(\$1,883,250)	R	(\$1,914,814)	R
Eliminates salaries and benefits of 17 vacant permanent positions of which 2 are frozen from FY 2010-11 with a	-17.00		-17.00	
reduction of \$1,033,504 each year. Also, eliminates salaries and benefits for 47 temporary positions of which 27 are frozen from FY 2010-11 at a reduction of \$849,746 in FY 2011-12 and \$881,310 in FY 2012-13.				
Total Lawislatina Ohanna	(\$9,314,399)	R	(\$8,030,380)	R
Total Legislative Changes	\$2,572,506	NR	•	
Total Position Changes	-14.00		-52.75	
Revised Budget	\$47,851,154		\$46,562,667	

General Assembly

Governor

	GENERA	AL FUND
Recommended Budget	FY 11-12 \$6,189,478	FY 12-13 \$6,189,478
Legislative Changes		
1420 Center for 21st Century Skills		
67 Eliminates Program and Personnel Adjustment	(\$91,738) R	(\$91,738) R
Eliminates the remainder of budget for the Center for 21st		
Century Skills, including a vacant position 60008514 (Director of 21st Century Skills Center).	-1.00	-1.00
531111 Reg Salary (\$35,000)		
531511 Social Security (\$2,678)		
531521 Retirement (\$3,679)		
531561 Medical Insurance (\$4,930)		
532199 Misc Contractual Svcs (\$45,451)		

Page J 23

House Subcommittee on General Government	FY 11-12	FY 12-13
Department-wide		
68 Personnel and IT Reductions	(\$854,408) R	(\$854,408) R
Eliminates the salaries and benefits of 6 vacant positions:	(, , ,	(. , ,
#60000881 Policy Analyst (\$16,000) #60008496 Policy Analyst (\$53,000) #60008480 W/A Administrative Assistant I (\$39,000) #60008482 Operations Director (\$82,200) #60008494 Deputy Director of Hispanic Affairs (\$32,000) #60038174 Policy Analyst (\$66,000) 531111 Reg Salaries (\$288,200) 531511 Social Security (\$ 22,047) 531521 Retirement (\$ 30,290) 531561 Medical Insurance (\$ 29,580) SUBTOTAL Vacant Positions (\$370,117) Eliminates the salaries and benefits of 6 filled positions: #65007128 Special Advisor - Education & Innovation (\$109,509) #60008516 Deputy Communications Director (\$81,000) #60008485 Teacher Advisor (\$65,000) #600084951 Regional Director (\$50,000) #60008474 Faith Outreach Coordinator (\$20,000) 531111 Reg Salaries (\$378,509) 531511 Social Security (\$ 28,956) 531521 Retirement (\$ 39,781) 531561 Medical Insurance (\$ 29,580) SUBTOTAL Filled Positions (\$476,826)	-12.00	-12.00
Reduces IT each year by 5% (\$7,465).		
Total Legislative Changes	(\$946,146) R	(\$946,146) R
Total Position Changes	-13.00	-13.00
Revised Budget	\$5,243,332	\$5,243,332

Governor Page J 24

Housing Finance Agency

	GENER	RAL FUND
Recommended Budget	FY 11-12 \$13,877,996	FY 12-13 \$13,877,996
Legislative Changes		
8102 Housing Finance Agency 69 Program Reduction Reduces funding for the Housing Trust Fund.	(\$2,123,245) R	(\$2,123,245) R
8104 Home Protection Program 70 Program Reduction Reduces funding for the Home Protection Program.	(\$2,081,700) R	(\$2,081,700) R
Total Legislative Changes	(\$4,204,945) R	(\$4,204,945) R
Total Position Changes		
Revised Budget	\$9,673,051	\$9,673,051

Insurance

	GE	NERAI	L FUND	
Recommended Budget	FY 11-12 \$33,458,756		FY 12-13 \$33,458,756]
Legislative Changes				•
1110 Administration				
71 Reduce Expenditures Reduces various expenditure accounts in the division to more closely match actual costs.	(\$25,221)	R	(\$25,221)	R
532199 Misc Contractual Svs (\$15,957) 532814 Cellular Phone Svs (\$ 4,346) 532942 Other Employees Ed Expense (\$ 4,918)				
1200 Company Services Group				
72 Reduce Expenditures Reduces various expenditure accounts in the division to more closely match actual costs.	(\$50,688)	R	(\$50,688)	R
532814 Cellular Phone Svs (\$ 119) 532942 Other Employees Ed Expense (\$50,569)				
1300 Technical Services Group				
73 Reduce Employee Education Expense Reduces expenditures each fiscal year in 532942 - Employee Education Expense.	(\$11,589)	R	(\$11,589)	R
1400 Public Services				
74 Reduce Cellular Phone Service Reduces expenditures each fiscal year in 532814 - Cellular Phone Service.	(\$2,200)	R	(\$2,200)	R
1500 Office of State Fire Marshal				
75 Adjust Expenditures Reduces expenditures for cellular phone service and eliminates funding for the sale of Code Books as the sale of Code Books is transferred to the publisher.	(\$356,265)	R	(\$356,265)	R
532814 Cellular Phone Svs (\$ 23,315) 532850 Print, Bind, & Duplication (\$330,000) 532942 Other Employees Ed Expense (\$ 2,950)				
1500 Office State Fire Marshal				
76 Transfer of Fire Protection Grant Fund Transfers the Fire Protection Grant Fund from the Office of State Budget and Management to the Department of Insurance.	\$3,677,513	R	\$3,677,513	R

Insurance Page J 26

House Subcommittee on General Government	FY 11-12]	FY 12-13	
Department-wide				
77 Eliminate Vacant Positions and Reduce Expenditure Accounts	(\$139,612)	R	(\$139,612)	R
Eliminates salaries and benefits of 3 vacant positions.	-3.00		-3.00	
Vacant Positions 60013339 Processing Assistant III (\$28,490) 60013607 Office Assistant IV (\$25,705) 65004532 Insurance Company Examiner (\$51,443)	0.00		6.60	
531211 SPA Reg Salary (\$105,638) 531511 Soc Sec (\$8,081) 531521 Retirement (\$11,103) 531561 Medical (\$14,790)				
78 Reduction to Consumer Protection Services Fund Reduces transfer to Consumer Protection Services Fund to more closely match actual expenditures.	(\$156,773)	R	(\$156,773)	R
531111 Salaries (\$38,473) 531511 Social Security (\$2,943) 531521 Retirement (\$4,044) 532110 Legal Services (\$111,313)				
Total Legislative Changes	\$2,935,165	R	\$2,935,165	R
Total Position Changes	-3.00		-3.00	
Revised Budget	\$36,393,921		\$36,393,921	

Insurance Page J 27

Insurance - Volunteer Safety Workers' Compensation Fund

	GENE	RAL FUND
Recommended Budget	FY 11-12 \$4,500,000	FY 12-13 \$4,500,000
Legislative Changes		
1900 Reserves & transfers		
79 Reduce Volunteer Safety Workers' Compensation Fund	(\$706,000) R	R (\$1,876,346) R
Reduces funding for the Volunteer Safety Workers' Compensation Fund.	(\$1,500,000) NR	t .
Total Legislative Changes	(\$706,000) R	R (\$1,876,346) R
Total Legislative Changes	(\$1,500,000) NR	1
Total Position Changes		
Revised Budget	\$2,294,000	\$2,623,654

Lieutenant Governor

	GENERAL FUND			
Recommended Budget	FY 11-12 \$954,868		FY 12-13 \$954,868]
Legislative Changes				
1110 Administration				
80 Eliminate Vacant Position and Benefits Eliminates Assistant Policy Director Position and benefits	(\$45,695)	R	(\$45,695)	R
(60008622).	-1.00		-1.00	
81 Reduce Salary, Benefits, and Longevity to Actual Reduces the following accounts to actual:	(\$14,437)	R	(\$14,437)	R
531111 Salaries (\$8,327) 531511 Social Security (\$67) 531521 Retirement (\$875) 531521 Longevity (\$5,168)				
82 Reduce Operating Expenses Reduces the following operating expense accounts:	(\$8,014)	R	(\$8,014)	R
532814 Cellular Phones (\$6,750) 532870 Cable TV (\$689) 532840 Postage (\$575)				
83 Eliminate Positions Eliminates five positions and benefits within the Lt.	(\$318,989)	R	(\$318,989)	R
Governor's Office:	-5.00		-5.00	
60008619 Communications Specialist (\$52,194) 60008620 Office Assistant (\$34,591) 60008614 Special Assistant to Lieutenant Governor (\$87,642) 60008612 Special Projects Director (\$78,189) 60008615 Assistant to Lieutenant Governor for Research & Policy (\$66,373)				
Total Legislative Changes	(\$387,135)	R	(\$387,135)	R
Total Position Changes	-6.00		-6.00	
Revised Budget	\$567,733		\$567,733	

Lieutenant Governor

Office of Administrative Hearings

	GENERAL FUND			
Recommended Budget	FY 11-12 \$4,328,822]	FY 12-13 \$4,328,822	Ī
Legislative Changes				
1100 Administration and Operations				
84 Reduce Payments to ITS Reduces data and communications (532800) by 5%.	(\$7,612)	R	(\$7,612)	R
85 Type I Transfer of Human Relations Commission to OAH	\$841,613	R	\$841,613	R
Transfers the Human Relations Commission to the Civil Rights Division at OAH. The transfer detail is in the Department of Administration's section of the report.	10.68		10.68	
1100 Civil Rights Division				
86 Eliminate Vacant Position	(\$57,710)	R	(\$57,710)	R
Eliminates vacant Civil Rights Investigator Position (60088595) and benefits.	-1.00		-1.00	
1100 Hearings Division				
87 Eliminate Administrative Law Judge Position	(\$121,242)	R	(\$121,242)	R
Eliminates one Administrative Law Judge position and benefits.	-1.00		-1.00	
Administrative Hearings				
88 Funding from DHHS for Medicaid Mediation Transfers up to \$1 million per year from the Department of Health and Human Services to the Office of Administrative Hearings for the purpose of providing Medicaid mediation services.				
Total Legislative Changes	\$655,049	R	\$655,049	R
Total Position Changes	8.68		8.68	
Revised Budget	\$4,983,871		\$4,983,871	

Revenue

	GE	NERA	L FUND	
Recommended Budget	FY 11-12 \$88,370,399		FY 12-13 \$88,370,399	
Legislative Changes				
1600 - Collection Division				
89 Close Nags Head Office Closes the Nags Head Office.	(\$2,321)	R	(\$2,321)	R
1700 Motor Fuels Division				
90 Eliminate Vacant Positions Eliminates 15 vacant positions in the Motor Fuels Division funded by the Highway Fund.				
1900 Reserves and Transfers				
91 Remaining Resolution Initiative Funding Reduces the remaining funds appropriated for the Resolution Initiative. The funds were originally appropriated in FY 2010-11.	(\$760,075)	R	(\$760,075)	R
Department-wide				
92 Reduce General Fund Supported Operating Expenditures Reduces additional eight positions and associated benefits	(\$371,495)	R	(\$371,495)	R
that are vacant at the Department	-8.00		-8.00	
60082603 Processing Assistant IV (\$37,560) 60081507 Revenue Tax Technician (\$55,395) 60081800 Processing Assistant III (\$34,306) 60081505 Information Processing Technician (\$54,583) 60093429 Processing Assistant IV (\$41,527) 60082584 Processing Assistant V (\$39,907) 60081612 Revenue Tax Technician (\$52,675) 60082692 Information Processing Technician (\$50,861)				

Revenue Page J 31

FY 12-13

De

epartment-wide				
93 Eliminate Vacant Positions	(\$3,498,026)	R	(\$3,498,026)	R
Eliminates 61 vacant positions throughout the Department and	(40, 100,020)		(40,100,020)	
related benefits. Positions are as follows:	-61.00		-61.00	
60081469 Program Assistant V				
60081535 Information Processing Technician				
60081540 Team Leader				
60082951 Processing Assistant V				
60082846 Administrative Officer II				
60082953 Processing Assistant IV				
60082759 Processing Assistant III				
60081588 Processing Assistant III				
60082668 Data Entry Specialist				
60082564 Information Processing Technician				
60081675 Information Processing Technician				
60081494 Information Processing Technician				
60081482 Information Processing Technician 60082949 Processing Assistant IV				
60081660 Revenue Officer I				
60081781 Law Enforcement Agent				
60082835 Processing Assistant IV				
60082685 Revenue Officer II				
60081633 Processing Assistant IV				
60081597 Processing Assistant III				
60081637 Information Processing Technician				
60082570 Processing Assistant III				
60082756 Processing Assistant III				
60081566 Auditor				
60082502 Processing Assistant III				
60082553 Processing Assistant IV				
60082661 Data Entry Specialist 60082599 Administrative Officer II				
60082966 Administrative Assistant III				
60081512 Processing Assistant V				
60082682 Data Entry Specialist				
60082569 Processing Assistant IV				
60082758 Processing Assistant IV				
60081520 Processing Assistant III				
60082537 Accounting Manager				
60081779 Law Enforcement Agent				
60081657 Manager				
60081434 Audit Director				
60081748 Revenue Officer I 60082594 Processing Assistant V				
60083099 Office Assistant V				
60081531 Revenue Officer I				
60081635 Administrative Assistant II				
60081548 Administrative Assistant III				
60081579 Administrative Assistant II				
60081311 ETM Administrator				
60082396 Revenue Administrative Officer				
60082169 Field Auditor SCCI				
60083224 Special Agent				
60082057 Revenue Officer I				

Page J 32 Revenue

House Subcommittee on General Government	FY 11-12		FY 12-13	
Department-wide				
60081837 Interstate Field Officer 60081337 DTAX/Audit Workbench/Taxmaster Admin 60081405 ETM Developer 60081803 Interstate Field Auditor 60083098 Audit Manager 60082033 Field Auditor 60081817 Interstate Field Auditor 60081399 ETAX/Audit Workbench/Taxmaster Developer 60082444 Revenue Officer Trainee 60082440 Revenue Officer Trainee				
94 Convert Collections Positions to Receipt Supported	(\$1,896,157)	R	(\$1,896,157) F	R
Converts 30 collections positions to receipt support. The source of the receipt is the Collection Assistance Fee. Positions numbers are as follows: 60082149, 60082449, 60082041, 60082129, 60082154, 60082165, 60082243, 60082244, 60081863, 60081493, 60081550, 60081747, 60082435, 60082132, 60082136, 60082137, 60082451, 60082445, 60082455, 60082047, 60082053, 60082452, 60082148, 60082162, 60082163, 60082152, 60082176, 60082454, 60082077, 60082081.	-30.00		-30.00	
95 Reduce Supplemental Wages to FY 2010 Actual Reduces supplemental wages to FY 2009-10 actual.	(\$41,887)	R	(\$41,887) F	R
531411 - OT Pay (\$39,766) 531421 - Holiday Perm Pay - (\$2,121)				
96 Reduce Temporary Wages Reduce Temporary Wages and benefits in the following areas:	(\$1,778,823)	R	(\$1,778,823) F	R
1600 - Administration (\$5,018) 1603 - Human Resources (\$33,784) 1605 - IT (\$39,922) 1621 - Corporate (\$18,488) 1643 - TPA (316,547) 1660 - Collections (\$286,799) 1670 - USUB (\$14,328) 1681 - Administrative Services (\$97,025) 1685 - DPPD (\$966,912)				
97 Reduce Budgeted Longevity	(\$32,459)	R	(\$32,459) F	R
Reduces budgeted longevity (521461).	(+- , ,		(+- ,,	
98 Reduce Payments to ITS Reduces payments to Information Technology Services by 5% (532800).	(\$602,867)	R	(\$602,867) F	R
Information Technology				
99 Imaging System License	(\$613,440)	R	(\$613,440) F	R
Corrects error, a non-recurring expenditure for an imaging system license was mistakenly coded as recurring in FY 2010-11. This reduction corrects the error.				

Revenue Page J 33

House Subcommittee on General Government	FY 11-12		FY 12-13	
Local Government Unit 100 Local Government Unit to Receipts Moves positions to the Local Government Unit within the Department to receipt support to create a point of contact regarding tax distributions. Over \$200 million per year is distributed to local governments each year.	(\$451,578) -7.00	R	(\$451,578) -7.00	R
Total Legislative Changes	(\$10,049,128)	R	(\$10,049,128)	R
Total Position Changes	-106.00		-106.00	
Revised Budget	\$78,321,271		\$78,321,271	

Revenue Page J 34

Secretary of State

	GEI	NERA	L FUND	
Recommended Budget	FY 11-12 \$11,076,972		FY 12-13 \$11,076,972	
Legislative Changes				
1110 Administration				
101 Eliminate Five Positions from Administration Eliminates five positions and benefits from Administration division.	(\$311,182) -5.00	R	(\$311,182) -5.00	R
60094559 Staff Development Specialist II (\$67,115) 60008626 Human Resources Specialist (\$63,433) 60008643 Accounting Technician (\$62,023) 60008650 Auditor (\$63,013) 60008640 Executive Assistant II (\$55,598)				
1120 Publications				
102 Reduce Printing Budget Eliminates the printing of the NC Directory of County and State Officials, which is available electronically, and the free distribution of the NC Manual. Budget code affected is 532850.	(\$77,268)	R	(\$77,268)	R
1150 Lobbyist Registration				
103 Transfer Three Positions from Lobbyist Registration and Compliance	(\$248,041)	R	(\$248,041)	R
Transfers three positions and benefits from Lobbyist Registration and Compliance to the State Ethics Commission. The positions for transfer are the Lobbyist Compliance Director, Registrar/Examiner, and one Lobbyist Investigator.	-3.00		-3.00	
104 Eliminate Six Positions in Lobbyist Registration Eliminates six positions in the Lobbyist Registration	(\$306,990)	R	(\$306,990)	R
Division.	-6.00		-6.00	
60008802 Registrar/examiner (\$50,469) 60008803 Registrar/examiner (\$55,731) 60008804 Registrar/examiner (\$42,295) 60008805 Registrar/examiner (\$50,469) 65004907 Office Assistant IV (\$36,176) 60008807 Attorney I (\$71,851)				

Secretary of State

Page J 35

House Subcommittee on General Government	FY 11-12		FY 12-13	
1220 Certification and Filing				
105 Eliminate Eleven Positions from Certification and Filing Eliminates eleven filled positions and benefits from the	(\$474,946)	R	(\$474,946)	R
Certification and Filing Division. 60008749 Processing Assistant V (\$39,907) 60008708 Processing Assistant V (\$39,907) 60008699 Document Examiner (\$42,520) 60008684 Processing Assistant IV (\$37,125) 60008709 Processing Assistant V (\$39,192) 60008720 Processing Assistant V (\$39,573) 60008722 Processing Assistant V (\$38,612) 60094578 Processing Assistant IV (\$36,355) 60008734 Information Processing Technician (\$49,877) 60008757 Information Processing Technician (\$55,715) 60008706 Administrative Assistant II (\$56,164)	-11.00		-11.00	
1230 Securities				
106 Eliminate Four Positions from Securities	(\$236,969)	R	(\$236,969)	R
Eliminates four positions and benefits from the Securities Division.	-4.00		-4.00	
65004862 Paralegal II (\$53,376) 60008783 Financial Investigator (\$61,647) 60089442 Financial Investigator (\$65,345) 60008767 Administrative Assistant II (\$56,601)				
Department-wide				
107 Reduce Operating Expenditures and Eliminate Cell Phones Reduces operating expenditures in a variety of accounts and eliminates budget for cellular phones.	(\$136,290)	R	(\$136,290)	R
532700 Travel and Other Employee Expense (\$25,423) 532814 Cellular Phone Service (\$9,809) 532900 Other Services (\$7,342) 533100 General And Administrative Supplies (\$26,100 533900 Other Materials and Supplies 534500 Equipment (\$42,966) 534700 Intangible Assets (\$17,000)				
108 Reduce Payments to ITS Reduces payments to ITS (532800) by 5%.	(\$8,060)	R	(\$8,060)	R
109 Eliminate Vacant Positions	(\$57,630)	R	(\$57,630)	R
Eliminates one vacant positions and benefits that have since been filled. The positions are is follows: 60094568.	-1.00		-1.00	

Secretary of State

House Subcommittee on General Government	FY 11-12	FY 12-13
Total Legislative Changes	(\$1,857,376) R	(\$1,857,376) R
Total Position Changes	-30.00	-30.00
Revised Budget	\$9,219,596	\$9,219,596

Secretary of State

State Board of Elections

	GE	NERAI	L FUND	
Recommended Budget	FY 11-12 \$6,189,011		FY 12-13 \$6,189,011	
Legislative Changes				
1100 Administration				
110 Correct Error in Base Budget Corrects error, a non-recurring expenditure was miscoded as recurring (532700) related to a move into office space.			(\$60,000)	R
111 Administrative Services Reduces expenditures for workshops and conferences (532181) and administrative services (532170).	(\$23,000)	R	(\$23,000)	R
1200 Campaign Reporting				
112 Reduce Administrative Services Reduces Administrative Services (532170).	(\$45,110)	R	(\$45,110)	R
113 Transfer Campaign Reporting Division to State Ethics Commission	(\$1,099,413)	R	(\$1,099,413)	R
Transfers 12 positions and related expenditures to the State Ethics Commission (Fund Code 1200).	-12.00		-12.00	
1300 Voter Registration and Systems				
114 Eliminate Positions in Voter Registration and Systems	(\$637,706)	R	(\$637,706)	R
Eliminates all 8 District Elections Technicians (\$510,610),Voting Systems Project Manager (60088251 - \$65,191), Technology Support Analyst (65006606 - \$64,010), and associated benefits.	-10.00		-10.00	
115 Reduce Assigned Vehicles Reduces payments to Motor Fleet Management for vehicles from 8 District Elections Technicians (532700).	(\$32,634)	R	(\$32,634)	R
Department-wide				
116 ITS Reduction Reduces data and procurement purchases by 5% (532800).	(\$28,787)	R	(\$28,787)	R

House Subcommittee on General Government	FY 11-12		FY 12-13]
Department-wide				
117 Eliminate Vacant Positions	(\$235,171)	R	(\$235,171)	R
Eliminates four vacant positions and benefits in the State Board of Elections	-4.00		-4.00	
65012228 - Elections Investigator 65005662 - Business Officer 60088258 - Compliance Specialist 65012227 - Attorney II				
Total Legislative Changes	(\$2,101,821)	R	(\$2,161,821)	R
Total Position Changes	-26.00		-26.00	
Revised Budget	\$4,087,190		\$4,027,190	

State Budget & Management

	GE	NERAL	. FUND	
Recommended Budget	FY 11-12 \$6,963,796		FY 12-13 \$6,963,796	
Legislative Changes				
310 Office of State Budget & Management				
118 Personnel Adjustment and IT Reduction	(\$546,454)	R	(\$546,454)	R
Eliminates 6 vacant positions and reduces salary reserves.				
#60008592 State Budget Management Analyst (\$62,463) #60008553 State Budget Management Analyst (\$64,383) #60008582 State Budget Management Analyst (\$102,163) #60008577 Human Resources Director (\$62,429) #60008585 State Budget Management Analyst (\$57,000) #60008609 State Budget Management Analyst (\$71,925)	-6.00		-6.00	
531211 Salaries (\$420,363) 531511 Social Security (\$32,158) 531521 Retirement (\$44,180) 531561 Medical Insurance (\$29,580) 531211 Salary Reserves (\$6,774)				
Reduces funding for the Information Technology Services by 5% (\$13,399).				
119 Operating Reductions Reduces operating expenses.	(\$34,900)	R	(\$34,900)	R
532145 Server Support Services (\$29,100) 532840 Postage, Freight & Delivery (\$ 3,800) 534530 Other DP Equipment (\$ 1,500) 534534 PC/Printer Equipment (\$ 500)				
120 Longevity Reduction	(\$21,867)	R	(\$21,867)	R
Reduces longevity to actual.				
121 Integrated Budget Information System (IBIS) Funding Eliminates funding for the Integrated Budget Information System (IBIS) continuation request for software support, hardware, and databases.	(\$511,912)	R	(\$511,912)	R
532199 Miscellaneous Contractual Services (\$250,000) 532800 Communication & Data Processing (\$261,912)				

House Subcommittee on General Government	FY 11-12	FY 12-13
Total Legislative Changes	(\$1,115,133) R	(\$1,115,133) R
Total Position Changes	-6.00	-6.00
Revised Budget	\$5,848,663	\$5,848,663

State Budget and Management - Special

	GE	NERAI	L FUND	
Recommended Budget	FY 11-12 \$5,934,311		FY 12-13 \$5,934,311	
Legislative Changes				
1022 Special Appropriations				
122 Humanities Council Grant	(\$43,000)	R	(\$43,000)	R
Reduces funding for NC Humanities Council(536G02).	(, , , ,		, , ,	
1023 Fire Protection Grant Fund				
123 Transfer of Fire Protection Grant Fund	(\$3,677,513)	R	(\$3,677,513)	R
Transfers management of the State Fire Protection Grant Fund to the Department of Insurance from the Office of State Budget and Management. The General Fund appropriation is reduced 10%.				
1900 Reserves & Transfers				
124 NC Symphony Provides funding for the NC Symphony to leverage match to support the operation.	\$1,500,000	NR		
125 Adjust Funds for Health Care Reform and Board of Elections Software	(\$1,773,186)	R	(\$1,773,186)	R
Eliminates funding (\$1,101,293) and positions each year for DOI Healthcare Reform Reserve (537122). Additionally, reduces budget for non-recurring (\$671,893) expense that was classified as recurring in the 2010 Session for the State Board of Elections Software Purchase (to comply with HB 961).	-13.00		-13.00	
Total Legislative Changes	(\$5,493,699)	R	(\$5,493,699)	R
Total Logislative Onanges	\$1,500,000	NR		
Total Position Changes	-13.00		-13.00	
Revised Budget	\$1,940,612		\$440,612	

State Controller

		GE	NERA	L FUND	
Recommended Budget		FY 11-12 \$32,517,077		FY 12-13 \$32,517,077	
Legislative Changes					
1000 Department-wide					
126 Eliminate Vacant Positions		(\$1,172,321)	R	(\$1,172,321)	R
Eliminates salaries and benefits of 14 vacant posi					
reduces IT costs by 5% or \$197,689 each year in exaccounts 532800 - Communications/Data Processing.	pendi ture	-14.00		-14.00	
Vacant Positions 60015308 Information Processing Technician	(\$35,697)				
60087149 State Controller Financial Specialist	(\$53,077)				
60087175 Administrative Support Associate	(\$50,831)				
60087196 Bus & Tech Applications Analyst	(\$80,145)				
60090520 State Controller Risk Mitigation Spec	(\$61,274)				
60091131 Information Processing Technician 60091133 Information Processing Technician	(\$39,954) (\$29,502)				
60091720 Information Processing Technician	(\$38,792)				
60092194 Administrative Support Specialist	(\$39,400)				
65009029 Business Systems Analyst III	(\$75,000)				
65008979 Staff Development Specialist II 65008981 Staff Development Specialist II	(\$47,791)				
65008996 Business & Technology Applications Spec.	(\$56,667) (\$80,000)				
65009030 Bus. Systems Analyst II	(\$80,000)				
531211 SPA Reg Salary (\$766,428)					
531511 Soc Sec (\$ 58,632) 531521 Retirement (\$ 80,552)					
531561 Medical (\$ 69,020)					
Subtotal Positions (\$974,632)					
127 Reduce BEACON Reserve					
Reduces funding in BEACON Reserve that leaves a ba \$2,427,928 that will support operations in Reporti Production Support, Security, and BASIS support fo biennium.	ng Support,	(\$536,036)	NR	(\$536,036)	NR
128 Reduce Account Balance					
Reduces General Fund by transferring funding from unclaimed property account.	the	(\$72,500)	NR	(\$72,500)	NR

State Controller Page J 43

House Subcommittee on General Government	FY 11-12		FY 12-13	J
1000 Department-wide 129 Personnel and Operating Budget Reduction to CJLEADS Eliminates salaries and benefits of 4.50 vacant positions and reduces operating budget. Vacant Positions 65011662 Business Systems Analyst III (\$75,000) 65011663 Staff Development Specialist II (\$47,791) 65011667 Staff Development Specialist II (\$56,667) 65011705 Business & Technology Applications Spec. (\$80,000)	(\$2,967,263) -4.50	R	(\$2,967,263) -4.50	R
65011706 Bus. Systems Analyst II (\$80,000) 531211 SPA Reg Salary (\$275,000) 531511 Soc Sec (\$21,038) 531521 Retirement (\$28,903) 531561 Medical (\$22,185) SUBTOTAL Positions (\$347,126)				
Operating Budget Reductions Reduces SAS Customized Services (\$1,225,000) Reduces State Agency Development (\$1,200,000) Reduces Other Technology Services (\$192,879) Reduces IT by 5% (\$2,262) SUBTOTAL Operating Budget Reductions (\$2,620,141)				
Total Legislative Changes	(\$4,139,584) (\$608,536)	R NR	(\$4,139,584) (\$608,536)	R NR
Total Position Changes	-18.50		-18.50	
Revised Budget	\$27,768,957		\$27,768,957	

State Controller Page J 44

Treasurer


	GE	NERAI	L FUND	
Recommended Budget	FY 11-12 \$10,538,203		FY 12-13 \$10,538,203]
Legislative Changes				
1310 Local Government Operations				
130 Convert Division to Receipt-Support and Fund Integrated Document Mgmt Syst	(\$3,324,834)	R	(\$3,324,834)	R
Converts the State and Local Government Finance Division to receipt-support.	-36.00		-36.00	
Department-wide				
131 Reduced Funding for Personnel and Operations Reduces funding for five positions that were converted to receipt support with a reduction each year of \$526,910. Additionally, reduces Travel & Other Employee Expenses in FY 2011-12 (\$23,624), Financial/Audit Services in FY 2012-13 (\$58,905), and IT by 5% each year (\$5,804).	(\$556,338)	R	(\$591,619)	R
Local Government Operations				
132 Integrated Document Management System Provides funding for the Integrated Document Management System, which is receipt supported. Requirements total \$160,000 in FY 2011-12 of which \$15,000 is recurring and \$145,000 is non-recurring. The \$15,000 is continued in FY 2012-13.				
Total Legislative Changes	(\$3,881,172)	R	(\$3,916,453)	R
Total Position Changes	-36.00		-36.00	
Revised Budget	\$6,657,031		\$6,621,750	

Treasurer Page J 45

Treasurer - Retirement for Fire and Rescue

	GENER!	AL FUND
Recommended Budget	FY 11-12 \$17,812,114	FY 12-13 \$17,812,114
Legislative Changes		
133 NO LEGISLATIVE ACTION REPORTED		
Total Legislative Changes		
Total Position Changes		
Revised Budget	\$17,812,114	\$17,812,114

TRANSPORTATION Section K



Highway Fund

HIGHWAY FUND

	FY 11-12		FY 12-13	
Recommended Budget	\$1,806,351,974		\$1,812,408,831	
Legislative Changes				
Administration				
1 General Administration - Cuts	(\$4,507,486)	R	(\$4,507,486)	R
Decreases funds to the General Administration budget. This includes the elimination of seven (7) vacant positions funded through General Administration funds.	-7.00		-7.00	
2 General Administration - Internal Consolidations	(\$1,071,606)	R	(\$1,071,606)	R
Reduces budget through internal consolidations and eliminations to the General Administration budget.	-41.00		-41.00	
3 Eliminate Aeronautics Council and Funding Eliminates funding for the Aeronautics Council. The Council is funded through General Administration fund code 84210-0041	(\$14,435)	R	(\$14,435)	R
4 Eliminate Bicycle Committee and Funding Eliminates funding for the North Carolina Bicycle Committee. The Committee is funded through General Administration fund code 84210-0035.	(\$2,070)	R	(\$2,070)	R
5 Eliminate Vacant Ferry Division Position	(\$39,327)	R	(\$39,327)	R
Eliminates funding for one vacant Administrative Secretary II position in the Ferry Division's Morehead City office. This position is funded through General Administration fund code 84210-7040.	-1.00		-1.00	
6 Transfer One Public Transportation Employee to Receipt Support	(\$63,528)	R	(\$63,528)	R
Transfers funding for one position (position number 60029757) in the Public Transportation Division to receipt support. This position is funded through General Administration fund code 84210-0036.	-1.00		-1.00	
7 Highway Administration - Internal Consolidations	(\$3,991,358)	R	(\$5,777,592)	R
Reduces funds to the Highway Administration budget for additional internal consolidations and eliminations in the pre-construction and administrative areas, and through the elimination of management layers. Of the 75 positions identified for elimination, 29 positions are vacant and can be eliminated on July 1, 2011. Of the 46 filled positions, 24 positions will be eliminated December 31, 2011. The remaining 22 positions will be eliminated July 1, 2012.			-75.00	

Highway Fund Page K 1

FY 11-12

FY 12-13

8 Highway Administration - Internal Consolidations (Trust Fund)

(\$135,809) R

(\$135,809)

R

Decreases funds to the Highway Administration budget through internal consolidations and eliminations. This includes the elimination of nine (9) receipt-supported positions. Receipts are reduced \$887,297 in FY 2011-12 and \$942,679 in FY 2012-13.

9 Highway Administration - Additional Internal Consolidations (Trust Fund)

Reduces receipts from the Highway Administration budget to the Highway Trust Fund Administration budget to account for additional internal consolidations and eliminations in the pre-construction areas, by reducing management layers and administrative support staff. Of the six (6) positions identified for elimination, all six (6) positions are currently filled and will be eliminated December 31, 2011. Receipts are reduced \$451,852 as recurring cuts.

10 Highway Administration - Privatize and Outsource Functions

Transfers funds within the Highway Administration budget to outsource and further privatize existing functions. These functions include the pre-construction work to increase the amount of work privatized in preliminary engineering and project designs. Some general services functions, such as janitorial work, will be outsourced. Of the 194 positions to be eliminated, 57 positions are vacant and will be eliminated on July 1, 2011. Of the remaining 137 filled positions, 110 will be eliminated on December 31, 2011 and the remaining 27 positions will be eliminated on July 1, 2012. No funds are associated with these position reductions because the funds will be shifted to the costs of outsourcing and privatizing these functions.

11 Highway Administration - Privatize and Outsource Functions (Trust Fund)

Reduces funds from the Highway Administration budget as receipts to the Highway Trust Fund Administration budget to outsource and further privatize existing functions. These functions include the pre-construction work to increase the amount of work privatized in preliminary engineering and project designs. Some general services functions, such as janitorial work, will be outsourced. Of the 16 positions to be eliminated, three (3) positions are vacant and will be eliminated on July 1, 2011. The remaining 13 filled positions will be eliminated on July 1, 2012. No funds are associated with these position reductions because the funds will be shifted to the costs of outsourcing and privatizing these functions.

12 Highway Administration - Eliminate Keep America Beautiful

Eliminates funding for the Keep America Beautiful grant (non-profit operating grant) in the Highway Administration budget.

-167.00

(\$40,000) R (\$40,000)

Highway Fund Page K 2

-194.00

House Subcommittee on Transportation	FY 11-12		FY 12-13	
Construction				
13 Access and Public Service Roads Reduces funding to the Access and Public Service Roads. The total budget is \$1,758,885 in both years of the biennium.	(\$101,115)	R	(\$101,115)	R
14 Secondary Roads Reduces funding for secondary road construction in order to have greater flexibility to use funds across the Statemaintained road network by shifting funds to the maintenance categories of contract resurfacing, system preservation, and to the general maintenance reserve. The total budget is \$54,373,921 in FY 2011-12 and \$53,480,182 in FY 2012-13.	(\$35,000,000)	NR	(\$35,000,000)	NR
15 Contingency Funds Reduces funding for Contingency funds, transferring a portion of funds to the Spot Safety program for safety improvements. The total budget is \$5,169,020 in both years of the biennium.	(\$6,830,980)	R	(\$6,830,980)	R
16 Spot Safety Program Increases funding per transfer from Contingency funds. The total budget is \$12,100,000 in both years of the biennium.	\$3,000,000	R	\$3,000,000	R
Department-wide				
17 Consolidate Call Center Functions Transfers funds to the new consolidated call center in FY 2012-13 to support the cost of the ferry reservations line. It is anticipated that the call center will be staffed by contracted employees, not State employees.			\$556,074	R
Division of Motor Vehicles				
18 Driver License Continuation Review Eliminates recurring funds for the Driver License program within the Division of Motor Vehicles and supplants with non-recurring funds for FY 2011-12. Program funding will be reexamined for FY 2012-13, per a Continuation Review.	(\$47,065,069) \$47,065,069	R NR	(\$47,713,947)	R
19 Reduce Driver & Vehicle Services Operating Funds Reduces operating funds per projected driver (license issuance) and vehicle services (contractor commission) transactions. Reductions are net of the expected increase in license production costs upon implementation of the New Generation Driver License System in FY 2011-12.	(\$4,224,000)	R	(\$4,224,000)	R
20 Shift Positions to Receipt-Support Increases budgeted emission inspection (electronic authorization) receipts to support half of the personnel costs for License & Theft Bureau law enforcement positions.	(\$800,319)	R	(\$800,319)	R

Highway Fund

House Subcommittee on Transportation	FY 11-12		FY 12-13	
21 Consolidate Inspection Audits Eliminates 39 non-sworn, Emission Specialist positions per a restructuring of the Division of Motor Vehicles Inspection Program. Presently, when an Emission Specialist audits an inspection station and detects a violation, a sworn law enforcement agent is notified for enforcement. Adjustments to Inspector's duties and technological upgrades permit this workflow to be streamlined.	(\$2,188,668) -39.00	R	(\$2,188,668) -39.00	R
22 Establish Per Record Fee for Bulk Data Establishes a fee of three cents (\$.03) per partial license, registration, and accident report data record downloaded by third parties, principally for resale. Revenues are projected to increase by \$5,049,796 recurring. Highway Fund appropriations are reduced per projected revenues.	(\$5,049,796)	R	(\$5,049,796)	R
23 Eliminate Vacant Positions	(\$662,708)	R	(\$662,708)	R
Eliminates 12 vacant Division of Motor Vehicles positions.	-12.00		-12.00	
24 Implement Credit/Debit Payments at Driver License Offices Provides funds to offset transactional costs upon implementation of merchant card (credit/debit) point-of-sale processing at driver license offices. Pilot implementation is proposed for January 2012. Second year transactional costs are annualized. Point-of-sale terminal and other installation costs will be supported with existing funds.	\$648,879	R	\$1,297,757	R
Governor's Highway Safety Program				
25 GHSP - Cuts	(\$28,233)	R	(\$28,233)	R
Eliminates a Public Relations Officer position supported by 50 percent highway funds and 50 percent federal funds, and shifts the employee into a vacant position fully supported by federal funds.	-0.50		-0.50	
26 GHSP - Cuts Eliminates costs to Board in fund code 84210-0042.	(\$3,700)	R	(\$3,700)	R
Intermodal Divisions				
27 Division-wide Appropriates \$24,000,000 of accumulated unencumbered fund balance from the five intermodal divisions. This balance resulted primarily from funds encumbered as the state matching component for grant applications for federal funds that were not awarded.				
28 Aviation Division - Cuts Reduces grant funds for commercial air carrier airports by \$1,200,000, miscellaneous aviation programs by \$1,100,000, and general aviation airports by \$750,000.	(\$3,050,000)	R	(\$3,050,000)	R

Highway Fund

House Subcommittee on Transportation	FY 11-12		FY 12-13	
29 Ferry Division - Cuts Reduces non-essential seasonal temporary employees; reduces fuel costs through engine RPM adjustments and from increasing hull cleanings from every two years to annually; eliminates non-essential overtime; and, reduces consumables used by operations and vessels.	(\$2,097,950)	R	(\$2,097,950)	R
30 Ferry Division - Tolling Raises tolling on some existing routes and adds tolls to remaining routes. Revenues will increase by \$5,000,000 in FY 2011-12 and by \$7,500,000 recurring in FY 2012-13.	(\$5,000,000)	R	(\$7,500,000)	R
31 Ferry Division - Efficiencies Reduces funds through division-wide efficiencies. In order to meet the reduction, the Department is authorized to reduce ferry schedules if reductions cannot be met through efficiencies.	(\$2,000,000)	R	(\$2,000,000)	R
32 Ferry Division - Eliminate Vacant Positions Eliminates 23 vacant positions that are determined to be non-	(\$1,115,490)	R	(\$1,115,490)	R
critical positions. This includes one position associated with the closure of the Morehead City Office.	-23.00		-23.00	
33 Ferry Division - Close Morehead City Field Office Closes the Morehead City Office on Feb. 1, 2012, eliminating	(\$186,189)	R	(\$446,855)	R
four (4) permanent employees and six (6) temporary employees that are responsible for the ferry reservations line. The recurring reduction includes rent for the office. The ferry reservation line will be transferred outside of the Ferry Division so that call center functions may be merged across the Department in a manner selected by the Department to better coordinate communications. Funds transferred to the new call center to support ferry operations will come from existing funds within the ferry system budget for FY 2011-12.	-4.00		-4.00	
34 Ferry Division - Call Center Transfers funds to the new consolidated call center in FY 2012-13 to support the cost of the ferry reservations line. It is anticipated the call center will be staffed by contracted employees, not State employees. Reservation line costs are anticipated to grow once the additional ferry routes become tolled.			\$109,209	R
35 Ferry Division - Replace Dredge Carolina Replaces Dredge Carolina. The current dredge is over 40 years old and in need of replacement. The dredge is used to maintain channels and basins in order for the ferries to operate and keep navigable channels operational.			\$10,000,000	NR
36 Public Transportation Division - Cuts Reduces all public transportation grant programs by four (4) percent, excluding the Regional New Starts and Capital grant program.	(\$2,549,534)	R	(\$2,549,534)	R

Highway Fund Page K 5

House Subcommittee on Transportation	FY 11-12		FY 12-13	
37 Public Transportation Division - Cuts Reduces the Highpoint Furniture Market grants from \$1,200,000 to \$1,000,000.	(\$200,000)	R	(\$200,000)	R
38 Rail Division - Transparency Repeals G.S. 136-44.20(d) in order to bring transparency to the Rail Division budget. The funds associated are transferred from the Highway Trust Fund to the Highway Fund fund code 84210-7829 to pay for the Piedmont and Carolinian passenger rail operations. These funds are used to pay Amtrak for the cost to fully operate these trains, less fare receipts.	\$5,000,000	R	\$5,000,000	R
39 Rail Division - Cuts Reduces funds to the Rail Division's operating budget to fund grants to short-line railroads.	(\$800,000)	R	(\$800,000)	R
40 Rail Division - Grants to Short-Line Railroads Provides recurring funds to short-line railroads to fund rehabilitation projects that strengthen North Carolina's short-line infrastructure.	\$800,000	R	\$800,000	R
Maintenance				
41 Primary System Reduces funding to the primary system in order to have greater flexibility to use funds across the State-maintained road network by shifting funds to contract resurfacing, system preservation, and to the general maintenance reserve. The total budget is \$184,459,157 in both years of the biennium.	(\$20,000,000)	NR	(\$20,000,000)	NR
42 Secondary System Reduces funding to the secondary system in order to have greater flexibility to use funds across the State-maintained road network by shifting funds to contract resurfacing, system preservation, and to the general maintenance reserve. The total budget is \$267,356,761 in both years of the biennium.	(\$30,000,000)	NR	(\$30,000,000)	NR
43 Contract Resurfacing Increases funds for Contract Resurfacing. The contract resurfacing program provides funding for resurfacing the paved road system to improve ride quality. Contract resurfacing avoids costly patching and frequent maintenance. The total budget is \$351,379,873 in FY 2011-12 and \$375,390,461 in FY 2012-13.	\$76,854,210	NR	\$100,864,798	NR
44 System Preservation Increases funds for System Preservation in order to make improvements on structurally deficient bridges. 81.1 percent of structurally deficient bridges are located on the secondary road system. The total budget is \$155,443,280 in FY 2011-12 and \$179,453,868 in FY 2012-13.	\$76,854,209	NR	\$100,864,797	NR

Highway Fund

House Subcommittee on Transportation	FY 11-12		FY 12-13	
45 General Maintenance Reserve Increases funds for the General Maintenance Reserve in order for the Department to have greater flexibility in programming funds to target the most critical maintenance needs. The total budget is \$114,654,521 in FY 2011-12 and \$138,665,109 in FY 2012-13.	\$76,854,209	NR	\$100,864,797	NR
Repairs and Renovations				
46 Funds for Facility Improvements and Repairs Provides funds for the Department to address critical life safety repairs, renovations, and replacement of its field facilities. Projects to be funded are critical to the success of the Department to effectively deliver its statutorily mandated programs and services. \$250,000 non-recurring in receipts are used in FY 2011-12.	\$15,250,000	NR	\$15,000,000	NR
Reserves				
47 State Retirement System Contributions Increases the State's contribution to the Teachers' and State Employees' Retirement System for the 2011-2013 biennium to fund the Annual Required Contribution.	\$13,300,000	R	\$18,200,000	R
48 State Health Plan Provides additional funding to continue health benefit coverage for enrolled active and retired employees supported by the Highway Fund for the biennium as per pending legislation.	\$376,217	R	\$4,749,858	R
49 Reserve for Visitor Centers - Reduce Operating Assistance Eliminates Highway Fund appropriations to the Reserve for Visitor Centers (fund code 84210-0882).	(\$400,000)	R	(\$400,000)	R
50 Reserve for Visitor Centers - Increase Receipts Budgets \$400,000 of additional title fee receipts, per transfer from the Highway Trust Fund, to offset reductions for visitor center operating grants in FY 2011-12 and FY 2012-13. Total grant funding remains \$400,000.	\$400,000	R	\$400,000	R
Statutory Adjustments				
51 Aid to Municipalities Adjusts funding for Aid to Municipalities based on revised projections for motor fuels tax revenue in accordance with G.S. 136-41.1. The total budget is \$89,373,921 in FY 2011-12 and \$90,187,224 in FY 2012-13.			\$1,707,042	NR

Highway Fund Page K 7

House Subcommittee on Transportation	FY 11-12		FY 12-13	
Transfers				
52 Department of Agriculture - Standards Division Eliminates funds for three (3) vacant positions for a total position cost of \$146,561, one (1) filled position (Chemical Tech II) for a total position cost of \$58,101, and shifts funds for another position from Highway Fund receipts to other receipts within the Department of Agriculture budget (total \$57,039). Reduces operating budget for equipment and supplies by \$187.	(\$261,888)	R	(\$261,888)	R
53 Department of Revenue - Motor Fuels Division Eliminates funds for 15 vacant positions for a total personnel cost savings of \$785,704, reduces the "other information technology services" budget by \$207,346, and reduces the travel budget by \$31,494.	(\$1,024,544)	R	(\$1,024,544)	R
54 DENR LUST Trust Fund Adjusts funding for the Leaking Underground Storage Tank (LUST) program based on revised projections for gallons of gasoline sold. Per G.S. 119-18(b), cuts made to the Departments of Agriculture and Revenue are transferred to the LUST program. The total transfer to this trust fund is \$4,288,330 in FY 2011-12 and \$4,488,330 in FY 2012-13.	\$2,116,432	R	\$2,226,432	R
55 Department of Health and Human Services - Chemical Testing Unit Shifts a portion of funds for position number 60039654 from Highway Fund receipts to other receipts within the Department of Health and Human Services budget, and reduces funding for purchased services by \$6,280.	(\$28,867)	R	(\$28,867)	R
56 Driver Education Program - Reduce Appropriated Transfer Authorizes local education agencies (LEAs) to assess fees of up to seventy-five dollars (\$75.00) to program participants. Highway Fund appropriations are reduced per projected revenues of \$8,686,671 in FY 2011-12 and \$8,775,989 in FY 2012-13. Estimates are based on projected ninth-grade average daily membership and reported enrollment from fiscal years 2007-08 through 2009-10. Highway Fund appropriations total \$23,335,293 for FY 2011-12 and \$23,245,975 for FY 2012-13.	(\$8,686,671)	R	(\$8,775,989)	R
57 State Highway Patrol - Freeze Step Increases Continues the freeze on salary step increases (five percent) for sworn members of the State Highway Patrol for the FY 2011-13 biennium.	(\$3,373,932)	NR	(\$3,373,932)	NR
58 State Highway Patrol - Eliminate Vacant Positions Eliminates funds for 18 vacant positions, of which 16 are sworn law enforcement officer positions and no positions are assigned to Troops/Districts.	(\$965,003)	R	(\$965,003)	R

Highway Fund

Revised Budget	\$1,922,740,000		\$1,967,500,000)
otal Position Changes	-348.50		-397.50	
otal Legislative Changes	(\$88,115,739) \$204,503,765	R NR	(\$85,836,333) \$240,927,502	N
certification of the State Highway Patrol budget under a Department of Crime Control and Public Safety fund code within the General Fund.				
63 Transfer to General Fund Transfers funds to the General Fund per the directed	\$193,527,300	R	\$190,394,000	
62 State Highway Patrol - Eliminate Highway Fund Transfer Eliminates Highway Fund appropriations (fund codes 84210-0866, 84210-1010, and 84210-7834) for transfer to the Department of Crime Control and Public Safety (budget code 24960) for State Highway Patrol operations. Equivalent transfers to the General Fund offset this reduction.	(\$193,527,300)	R	(\$190,394,000)	
61 State Highway Patrol - Reduce Operating Funds Reduces funding for purchased services, equipment, and supplies by 15 percent. Budgeted non-personnel funds total \$37,918,255 recurring.	(\$5,122,179)	R	(\$5,122,179)	
60 State Highway Patrol - Management Flexibility The State Highway Patrol shall be responsible for finding and making appropriate budgetary reductions to achieve \$1,380,370 in savings within the Patrol's budget. The Patrol is authorized to eliminate positions to achieve the required reduction.	(\$1,380,370)	R	(\$1,380,370)	
59 State Highway Patrol - Eliminate Positions Per Attrition Eliminates funds for sworn and non-sworn positions per attrition. The State Highway Patrol's reported average annual attrition rate of 78 members is a stable rate per retirements and other member exits. Fifty-seven (57) positions are eliminated in FY 2011-12 and 50 additional positions are eliminated in FY 2012-13. FY 2011-12 reductions reflect at least a half-year of cost savings.	(\$2,068,375)	R	(\$5,201,675)	
ouse Subcommittee on Transportation	FY 11-12		FY 12-13	

Highway Fund

Highway Trust Fund

HIGHWAY TRUST FUND

FY 11-12

FY 12-13

Recommended Budget

\$933,800,000

\$982,400,000

Legislative Changes

Administration

64 Administration

Appropriates \$25,000,000 of the accumulated unencumbered fund balance within the Highway Trust Fund Administration budget to the Mobility Fund.

Aid to Municipalities

65 Statutory Adjustment to Aid to Municipalities Allocation

Increases funds for State Aid to Municipalities for FY 2011-12 and FY 2012-13, consistent with new revenue estimates and G.S. 136-176(b)(3). The total budget is \$48,605,470 in FY 2011-12 and \$50,602,947 in FY 2012-13.

\$3,754,484 NR \$2,930,802 NF

Construction

66 Intrastate System

Increases funds for the Intrastate System for FY 2011-12 and FY 2012-13, consistent with new revenue estimates and G.S. 136-176(b)(1). The total budget is \$435,942,824 in FY 2011-12 and \$454,712,566 in FY 2012-13.

\$35,783,118 NR \$27,932,798 NR

67 Secondary Roads

Not withstands G.S. 136-176(b)(4) and reduces funding to Secondary Roads. The total budget is \$51,155,667 in FY 2011-12 and \$56,820,944 in FY 2012-13.

(\$10,000,000) NR (\$10,000,000) NR

68 Urban Loops

Transfers Urban Loops funding to the Mobility Fund.

(\$132,130,237) R (\$141,057,947) R

Highway Trust Fund

FY 11-12

FY 12-13

69 Mobility Fund

Transfers in recurring funding for Urban Loops, including statutory increases consistent with new revenue estimates and G.S. 136-176(b)(2) (totaling \$14,469,203 recurring in FY 2011-12 and \$11,294,850 recurring in FY 2012-13), and \$20,000,000 of unencumbered gap funds appropriated in FY 2010-11 for the Garden Parkway. These urban loop funds are to be budgeted within the Mobility Fund, prioritized based on the Mobility Fund selection process, but shall be used only for urban loops projects. Total appropriations for urban loops within the Mobility Fund are \$146,599,440 recurring and \$20,000,000 nonrecurring in FY 2011-12, and \$152,352,807 recurring in FY 2012-13.

Non-Urban Loop Mobility Fund increases include \$25,000,000 of unencumbered administrative funds from prior years, \$15,000,000 of unencumbered gap funds appropriated in FY 2009-10 for the Mid-Currituck Bridge project, \$15,000,000 of unencumbered gap funds appropriated in FY 2010-11 for the Mid-Currituck Bridge project, and \$550,000 of increased title fee receipts credited to the Mobility Fund.

The total Mobility Fund budget is \$272,602,635 in FY 2011-12 and \$213,568,939 in FY 2012-13.

Transfers

70 Transfer to Highway Fund - Reserve for Visitor Centers

Appropriates \$400,000 for transfer to the Highway Fund Reserve for Visitor Centers for operating grants to nine visitor centers.

Highway Trust Fund revenues are projected to increase by \$950,000 recurring per a reduction in the amount of title fee receipts transferred to the Mercury Switch Removal Account (budget code 24300-2119) in the Department of Environment and Natural Resources. Of these revenues, \$400,000 is appropriated to the Highway Fund Reserve for Visitor Centers and the remaining balance is appropriated to the Mobility Fund.

71 Transfer to General Fund

Increases transfer to the General Fund in FY 2012-13 in accordance with G.S. 105-187.9(b)2. The total transfer is \$41,497,276 in FY 2011-12 and \$27,595,861 in FY 2012-13.

Turnpike Authority

72 Garden Parkway Project

Reallocates \$20,000,000 of unencumbered gap funds appropriated in FY 2010-11 for the Garden Parkway project to the Mobility Fund.

\$147,149,440 R \$152,902,807 R \$94,453,195 NR \$15,666,132 NR

\$400,000 R \$400,000

Page K 11

\$115.408

R

FY 11-12

FY 12-13

73 Mid-Currituck Bridge ProjectReallocates \$30,000,000 of unencumbered gap funds appropriated in FY 2009-10 and FY 2010-11 for the Mid-Currituck Bridge project to the Mobility Fund.

Total Legislative Changes	\$15,419,203 R	\$12,360,268 R
	\$123,990,797 NR	\$36,529,732 NR
Total Position Changes		
Revised Budget	\$1,073,210,000 \$1,031,290,0	

Turnpike Authority FY 11-12 FY 12-13 Recommended Budget \$4,442,571 \$4,442,571 Legislative Changes

North Carolina Turnpike Authority Administration

74 Reduce Operating Funds
Reduces operating funds for administration of the North
Carolina Turnpike Authority by 18 percent. The total budget
for Turnpike Authority administration is \$3,642,571 for the

Total Legislative Changes (\$800,000) R (\$800,000) R

(\$800,000)

(\$800,000)


R

Total Position Changes


FY 2011-13 biennium.

Revised Budget \$3,642,571 \$3,642,571

Turnpike Authority



RESERVES/ DEBT SERVICE/ ADJUSTMENTS Section L



Statewide Reserves

GENERAL FUND


Recommended Budget	FY 11-12 \$747,761,563		FY 12-13 \$747,761,563	
- Trecommended Budget	ψ147,101,000		ψ1 41 ,1 0 1,000	
Legislative Changes				
A. Employee Benefits				
1 Severance Expenditure Reserve Provides funding for severance salary continuation payments and health benefit coverage under the State Health Plan for employees reduced-in-force.	\$75,000,000	NR		
2 Comprehensive Review of Public Employee Compensation Plans				
Provides funding for a comprehensive review of public employee compensation plans as directed by this Act.	\$2,000,000	NR		
3 State Retirement System Contributions Increases the State's contribution to the Teachers' and State Employees' Retirement System for the 2011-2013 biennium to fund the Annual Required Contribution.	\$297,400,000	R	\$404,200,000	R
4 Judicial Retirement System Contributions Increases the State's contribution to the Consolidated Judicial Retirement System for the 2011-2013 biennium to fund the Annual Required Contribution.	\$7,900,000	R	\$9,000,000	R
5 Firemen's and Rescue Squad Workers' Pension Fund Contributions	\$5,800,000	R	\$6,900,000	R
Increases contributions to the Firemen's and Rescue Squad Workers' Pension Fund for the 2011-2013 biennium to fund the Annual Required Contribution.				
6 National Guard Pension Fund Contributions Increases the contributions to the National Guard Pension Fund for the 2011-2013 biennium to fund the Annual Required Contribution.	\$263,000	R	\$523,000	R
7 State Health Plan Provides additional funding to continue health benefit coverage for enrolled active and retired employees supported by the General Fund for the FY 2011-13 biennium.	\$11,725,587	R	\$109,480,158	R

Statewide Reserves Page L 1

House Appropriations Committee	FY 11-12		FY 12-13	
B. Other Reserves				
8 Information Technology Fund Eliminates funds for five positions from the IT Fund. Provides funding for enterprise-level information technology operation and projects. Shifts enterprise identity management, plus email consolidation, information technology procurement, and archiving to agency fees. Begins process of shifting responsibility for enterprise agreements to participating agencies.	(\$1,537,574) (\$1,844,284)	R NR	\$162,426 (\$1,844,284)	R NR
9 Job Development Incentive Grants Reserve Reduces the continuation budget to a level based on cash flow needs for FY 2011-12.	(\$7,000,000)	NR		
10 Continuation/Justification Review Reserve Creates a reserve to reinstate budgets of programs being reviewed by the General Assembly's Fiscal Research Division (Justification Reviews) or state agencies (Continuation Reviews). The FY 2012-13 budgets for programs under review have been eliminated. The General Assembly in the 2012 Session will determine whether to restore funding based on the results of these reviews.			\$36,738,931	NR
C. Debt Service				
11 Adjust Debt Service Payments Adjusts debt service appropriations based on updated cash flow requirements.	(\$9,567,995)	R	\$76,853,698	R
12 Adjust Debt Service - Canceled Projects Adjusts debt service appropriations due to the cancellation of projects in SB 464 (Debt Reduction Act of 2011).	(\$7,380,000)	R	(\$22,773,907)	R
Total Legislative Changes	\$304,603,018 \$68,155,716	R NR	\$584,345,375 \$34,894,647	R NR
Total Position Changes				
Revised Budget	\$1,120,520,297		\$1,367,001,585	

Statewide Reserves Page L 2

CAPITAL Section M



Capital

GENERAL FUND

FY 11-12

FY 12-13

Department of Environment and Natural Resources

1 Water Resources Development Projects


Provides funds for the State's share of Water Resources Development Projects. Funds will provide a State match for \$23,449,000 in federal funds. Projects are specified in a special provision.

\$4,535,000 NR


Total Appropriation to Capital

\$4,535,000 NR

Capital Page M 1



INFORMATION TECHNOLOGY SERVICES Section N



Information Technology Fund

	FY 2011-12		FY 2012-13	
Beginning Unreserved Fund Balance	\$2,454,934		\$1,227,467	
Recommended Budget				
Requirements	\$5,685,609		\$7,485,609	
Receipts	\$4,458,142		\$6,158,142	
Positions	70.00		70.00	
Legislative Changes				
Requirements:				
Center for Geographic Information and Analysis	\$599,347	R	\$599,347	R
Provides funding to support the operations of the Center for Geographic Information and Analysis (CGIA), located in the Office of the State Chief Information Officer. The CGIA is the lead agency for geographic information systems (GIS) services and GIS coordination for the State of North Carolina. CGIA provides GIS services to state and local governments as well as the private sector. Two positions are eliminated, 60036161 and 60036176, for a total savings of \$140,653.	\$0	NR	\$0	NR
	-2.00		-2.00	
Enterprise Security and Risk Management Office	\$1,064,148	R	\$1,064,148	R
Provides funding to support the operation of the Enterprise Security and Risk Management	\$0	NR	\$0	NR
Office (ESRMO) in the Office of the State Chief Information Officer. The ESRMO supports the development, delivery, and maintenance of an information security and risk management program that safeguards the state's information assets and the supporting infrastructure against unauthorized use, disclosure, modification, damage or loss. Reduces position cost with retirement and replacement, resulting in savings of \$37,148.	0.00		0.00	

Budget Code: 24467

	FY 2011-12		FY 2012-13	
Enterprise Project Management Office	\$1,673,285	R	\$1,673,285	R
Provides funding to support the operation of the Enterprise Project Management Office (EPMO). The EPMO is responsible for coordinating and standardizing the management of IT projects over their life cycle, to include providing oversight during the design, development, and implementation process. Eliminates one position, 60087262, for a reduction of \$121,715.	\$0 -1.00	NR	\$0 -1.00	NR
Architecture and Engineering	\$648,000	R	\$648,000	R
Provides funding to support the State Chief Information Officer's efforts to establish and	\$0	NR	\$0	NR
maintain statewide information technology standards, and to design technical solutions for executive branch agencies, as well as local governments, public libraries, and K-20 organizations.	0.00		0.00	
Statewide Information Technology Procurement	(\$550,000)	R	(\$550,000)	R
Allows the Statewide Information Technology Procurement Office to charge a fee to make up	\$0	NR	\$0	NR
a \$550,000 shortfall resulting from a reduction in supplemental staffing contracts. In the past, a 4.5% fee on information technology contracts has funded the Office. Reductions in supplemental staffing contracts have reduced the amount received from this fee.	0.00		0.00	
State Portal	(\$500,000)	R	(\$500,000)	R
Eliminates appropriation for the State Portal. The State Portal was funded at	\$0	NR	\$0	NR
\$500,000 last year, but the Department of Administration is converting it to a feesupported function.	0.00		0.00	
Information Technology Consolidation	\$1,320,893	R	\$1,320,893	R
Provides funding for IT Consolidation to continue the State's efforts to consolidate	\$0	NR	\$0	NR
information technology infrastructure within State agencies, coordinating the use of information technology infrastructure by focusing on the consolidation of local area network, voice, data center (servers), security, desktop, and service desk operations and services. Also begins the process of consolidating applications within the State. Eliminates two positions, 60087232 and 65000717, for a total savings of \$218,201.	-2.00		-2.00	

	FY 2011-12		FY 2012-13	
Data Integration License Transfer to Agencies	\$0	R	\$0	R
Transfers, as required by S.L. 2010-31, funding for data integration licenses from the	\$200,000	NR	\$2,400,000	NR
Office of the State Chief Information Officer to State agencies using the licenses. The State Chief Information Officer is required to complete this transfer by September 1 of each State fiscal year and to report to the General Assembly upon completion of the transfer.	0.00		0.00	
Criminal Justice Information Network	\$166,422	R	\$166,422	R
Provides funding to move two positions, 60084125 and 60084100, to the Office of the	\$0	NR	\$0	NR
State Chief Information Officer from the Department of Crime Control and Public Safety. The Criminal Justice Information Network is responsible for providing the governmental and technical information systems necessary for accomplishing State and local governmental public safety and justice functions in the most efficient manner by appropriately and efficiently sharing criminal justice and juvenile justice information among law enforcement, judicial, and corrections agencies.	2.00		2.00	
Transfer to OSC for Automated Fraud Detection	\$100,000	R	\$100,000	R
Transfers funding to the Office of the State	\$0	NR	\$0	NR
functions in the most efficient manner by appropriately and efficiently sharing criminal justice and juvenile justice information among law enforcement, judicial, and corrections agencies. Transfer to OSC for Automated Fraud Detection Transfers funding to the Office of the State Controller to support the planning and development for an enterprise automated fraud detection system. Transfer IT Analyst Funding to OSBM Transfers funding for an Information	0.00		0.00	
	\$105,000	R	\$105,000	R
Transfers funding for an Information Technology Analyst for the Office of State	\$0	NR	\$0	NR
Budget and Management from the Office of the State Chief Information Officer to the Office of State Budget and Management.	0.00		0.00	
Information Technology Fund Adjustment	\$0	R	\$0	R
Reduces appropriations to reflect adjustments in General Fund expenditures and receipts, and	(\$4,635,609)	NR	(\$6,935,609)	NR
the use of the Unreserved Fund Balance.	0.00		0.00	
Subtotal Legislative Changes	\$4,627,095	R	\$4,627,095	R
	(\$4,435,609)	NR	(\$4,535,609)	NR
	-3.00		-3.00	

FY 2011-12	FY 2012-13

Receipts:				
Information Technology Fund Interest	\$100,000	R	\$100,000	R
Accounts for the interest generated by the balance in the Information Technology Fund.	\$0	NR	\$0	NR
ITS Overhead	\$91,486	R	\$91,486	R
Reduces overhead billed to support the Office of Information Technology Services, based on rate reductions projected for the next State fiscal year.	\$0	NR	\$0	NR
Subtotal Legislative Changes	\$191,486	R	\$191,486	R
	\$0	NR	\$0	NR
Revised Total Requirements	\$5,877,095		\$7,577,095	
Revised Total Receipts	\$4,649,628		\$6,349,628	
·	(\$1,227,467))	(\$1,227,467)	
Change in Fund Balance	67.00	,	67.00	
Total Positions	67.00	,	67.00	
Ending Unreserved Fund Balance	\$1,227,467		\$0	

Information Technology Internal Se	ervice Fund	Budget Code:	74660
	FY 2011-12	FY 2012-13	
Beginning Unreserved Fund Balance	\$32,445,864	\$32,445,864	
Recommended Budget			
Requirements	\$196,263,192	\$196,263,192	
Receipts	\$196,263,192	\$196,263,192	
Positions	560.00	560.00	
Legislative Changes			
Requirements:			
Reduction to IT Internal Service Fund	\$0 R	\$0	R
Requires the Office of Information Technology Services to limit requirements for the	(\$6,263,192) NF	R (\$6,263,192)	NR
Information Technology Internal Service Fund to \$190,000,000 each State fiscal year.	0.00	0.00	
Subtotal Legislative Changes	\$0 R	\$0	R
	(\$6,263,192) NR	(\$6,263,192)	NR
	0.00	0.00	

Receipts:					
Receipts for Internal Service Fund	(\$6,263,192)	R	(\$6,263,192)	R	
Reduces receipts to Information Technology Internal Service Fund to reflect requirements.	\$0	NR	\$0	NR	
Subtotal Legislative Changes	(\$6,263,192)	R	(\$6,263,192)	R	
	\$0	NR	\$0	NR	

House Report on Information Technology

	FY 2011-12	FY 2012-13	
Revised Total Requirements	\$190,000,000	\$190,000,000	
Revised Total Receipts	\$190,000,000 \$0	\$190,000,000 \$0	
Change in Fund Balance	40	Ψ	
Total Positions	560.00	560.00	
Ending Unreserved Fund Balance	\$32,445,864	\$32,445,864	