N.C. SENATE COMMITTEE ON APPROPRIATIONS/BASE BUDGET

REPORT ON THE BASE, EXPANSION, AND CAPITAL BUDGETS

Senate Bill 257


North Carolina General Assembly

May 10, 2017



Table of Contents

General Fund Availability Statement	1
Summary: General Fund Appropriations	2
Education Public Education Community Colleges UNC System	F-1 F-17 F-26
Health and Human Services	G-1
Agriculture and Natural and Economic Resources Agriculture and Consumer Services Labor Environmental Quality Wildlife Resources Commission Commerce Commerce – State Aid Natural and Cultural Resources Natural and Cultural Resources - Roanoke Island Commission	H-1 H-16 H-23 H-36 H-43 H-61 H-68 H-83
Justice and Public Safety Public Safety Justice Judicial – Indigent Defense Judicial	I-1 I-16 I-25 I-32
General Government	
Department of State Treasurer Fire and Rescue National Guard Pensions Department of Military and Veterans Affairs Department of Insurance State Board of Elections General Assembly Office of the Governor Office of the Governor – Special Office of State Budget and Management Office of State Budget and Management – Special Department of Revenue Office of State Controller Office of Administrative Hearings Department of Administration Housing Finance Agency Lieutenant Governor Secretary of State Office of the State Auditor	J-1 J-9 J-15 J-22 J-30 J-37 J-44 J-50 J-56 J-65 J-71 J-82 J-91 J-98 J-106 J-114 J-121 J-128
Transportation	K-1
Reserves, Debt Service, and Adjustments	L-1
Capital	M-1
Information Technology	N-1



General Fund Availability Statement



General Fund Availability Statement

		Fiscal Year	Fiscal Year
		2017-18	2018-19
1	Unappropriated Balance	208,607,416	307,044,290
2	Disaster Recovery Appropriations (S.L. 2016-124)	(200,928,370)	0
3	Transfer From Savings Reserve	100,928,370	0
4 5	Revised Unappropriated Balance	108,607,416	0
6	Over Collections FY 2016-17	580,600,000	0
7	Reversions FY 2016-17	271,000,000	0
8	Replenish Savings Reserve (S.L. 2016-124)	(100,928,370)	0
9	Earmarkings of Year End Fund Balance:		
10	Savings Reserve	(263,000,000)	0
11	Repairs and Renovations	(120,000,000)	0
12	Beginning Unreserved Fund Balance	476,279,046	307,044,290
13 14	Revenues Based on Existing Tax Structure	22,303,700,000	23,299,200,000
15	<u>-</u>		
16	Non-tax Revenues		
17	Investment Income	60,100,000	60,600,000
18	Judicial Fees	240,900,000	240,500,000
19	Disproportionate Share	164,700,000	149,600,000
20	Insurance	75,500,000	75,500,000
21	Master Settlement Agreement (MSA)	127,200,000	127,200,000
22	Other Non-Tax Revenues	180,600,000	182,900,000
23	Subtotal Non-tax Revenues	849,000,000	836,300,000
24			
25 26	Total General Fund Availability	23,628,979,046	24,442,544,290
27	Total Contrain and Attanability	20,020,010,040	24,442,044,200
28	Adjustments to Availability: 2017 Session		
29	Tax Law Changes	(323,700,000)	(709,500,000)
30	Diversion of Taxes from Short-Term Lease or Rental of Motor Vehicles to Highway Fund	(10,000,000)	(10,000,000)
31	Diversion to Savings Reserve (S. L. 2017-5)	0	(91,455,000)
32	Divert additional MSA funds to Golden Leaf	(10,000,000)	(10,000,000)
33	Transfer from Federal Insurance Contributions Act (FICA)	1,500,000	0
34	Transfer to Medicaid Transformation Fund	(75,000,000)	(75,000,000)
35	Transfer from Department of Insurance	729,111	1,125,434
36	Transfer from the Department of the State Treasurer	(5,463,867)	(5,445,410)
37			
38 39	Subtotal Adjustments to Availability: 2017 Session	(421,934,756)	(900,274,976)
40	Revised General Fund Availability	23,207,044,290	23,542,269,314
41 42	Less General Fund Net Appropriation	(22,900,000,000)	(23,445,125,555)
43 44	Unappropriated Balance Remaining	307,044,290	97,143,759



Summary: General Fund Appropriations



Summary of General Fund Appropriations Fiscal Year 2017-18

2017 Legislative Session

	2017 Legislative S		Legislative C	hanges		Revised Net
	Base Budget	Recurring	Nonrecurring	Net	FTE	Appropriation
	2017-18	Changes	Changes	Changes	Changes	2017-18
Education						
Community Colleges	1,068,233,344	41,930,755	598,000	42,528,755	12.00	1,110,762,099
Public Education	8,739,220,986	251,100,260	10,157,546	261,257,806	(4.00)	9,000,478,792
University System	2,801,596,348	63,893,083	20,210,000	84,103,083	0.00	2,885,699,431
Total Education	12,609,050,678	356,924,098	30,965,546	387,889,644	8.00	12,996,940,322
Health and Human Services						
Central Management and Support	97,331,832	10,994,953	15,927,794	26,922,747	44.00	124,254,579
Aging and Adult Services	44,085,295	51,369	969,549	1,020,918	0.00	45,106,213
Blind and Deaf / Hard of Hearing Services	8,333,453	85,379	0	85,379	0.00	8,418,832
Child Development and Early Education	265,443,810	3,540,619	0	3,540,619	0.00	268,984,429
Health Service Regulation	17,446,527	771,392	220,180	991,572	7.00	18,438,099
Medical Assistance	3,684,796,055	64,055,293	(60,838,651)	3,216,642	0.00	3,688,012,697
Mental Health, Devel. Disabilities & Sub. Abuse Ser.	731,652,688	(21,002,953)	(26,231,063)	(47,234,016)	(25.70)	684,418,672
NC Health Choice	43,446,936	797	(42,988,656)	(42,987,859)	0.00	459,077
Health Benefits	9,671,582	71,080	0	71,080	0.00	9,742,662
Public Health	146,707,017	2,450,781	2,100,000	4,550,781	(5.00)	151,257,798
Social Services	186,595,053	5,199,475	5,461,439	10,660,914	0.00	197,255,967
Vocational Rehabilitation	38,402,154	308,869	0	308,869	0.00	38,711,023
Total Health and Human Services	5,273,912,402	66,527,054	(105,379,408)	(38,852,354)	20.30	5,235,060,048
Justice and Public Safety						
Public Safety	1,935,266,736	40,711,889	1,042,654	41,754,543	(264.00)	1,977,021,279
Judicial Department	513,656,896	2,893,035	0	2,893,035	92.00	516,549,931
Judicial - Indigent Defense	120,156,248	257,573	0	257,573	0.00	120,413,821
Justice	54,793,859	1,040,677	69,576	1,110,253	4.50	55,904,112
Total Justice and Public Safety	2,623,873,739	44,903,174	1,112,230	46,015,404	(167.50)	2,669,889,143
Aminutura Natural and Farmania Danama						
Agriculture, Natural and Economic Resources Agriculture and Consumer Services	110,000,770	4 700 000	3,750,000	8,513,399	(7.00)	407 400 475
	118,969,776	4,763,399			(7.00)	127,483,175
Commerce State Aid	134,414,931	332,804	5,900,000	6,232,804	(3.80)	140,647,735
Commerce - State Aid	15,955,810	(780,017)	100,000	(680,017)	0.00	15,275,793
Environmental Quality Natural and Cultural Resources	77,854,912	(7,335,262)	150,000	(7,185,262)		70,669,650
Natural and Cultural Resources Natural and Cultural Resources Roanoke Island	166,273,456	5,906,983	3,164,000	9,070,983	(2.00)	175,344,439
	555,571 16,521,928	1,000,787	0	1,000,787	0.00	555,571
Labor Wildlife Resources Commission	16,521,928	1,009,787 (650,158)	0	1,009,787 (650,158)	1.00	17,531,715 10,678,051
				_ , , ,		
Total Agriculture, Natural and Economic Resources	541,874,593	3,247,536	13,064,000	16,311,536	(57.30)	558,186,12

Summary of General Fund Appropriations Fiscal Year 2017-18 2017 Legislative Session **Legislative Changes** Revised Net Nonrecurring FTE **Base Budget** Recurring Net Appropriation 2017-18 Changes Changes Changes Changes 2017-18 General Government Administration 61,986,403 229,044 50.000 279,044 (8.35)62.265.447 13.585.122 Auditor 13.379.738 205.384 0 205.384 (3.00)General Assembly 63.476.017 1.350.256 300.000 1.650.256 0.00 65.126.273 Governor 93,265 93,265 0.00 5,887,379 5,794,114 0 Governor - Special Projects 2,001,118 507 0 507 0.00 2,001,625 Housing Finance Agency 0.00 10,660,000 0 0 0 10,660,000 729,111 Insurance 0 (1.00)40,519,795 39,790,684 729,111 Lieutenant Governor 703,302 90,175 793,477 60,175 30,000 1.00 Military and Veterans Affairs 0.00 10,302,913 8,199,025 103,888 2,000,000 2,103,888 Office of Administrative Hearings 6.29 5,906,579 5,354,257 551,246 1,076 552,322 (4.00)84,633,619 Revenue 83,206,070 1,427,549 0 1,427,549 Secretary of State 12,751,423 319,562 0 319,562 (1.00)13,070,985 State Board of Elections (21,236)(21,236)6,600,070 6,621,306 0 (3.00)State Budget and Management 7,960,470 49,373 0 49,373 (1.00)8,009,843 State Budget and Management -- Special 2,000,000 0 0.00 2,000,000 0 0 State Controller 23.353.209 409.645 (182.996)226.649 23.579.858 0.00 Treasurer - Operations 4,802,959 10.266.826 (5.463.867)(5.463.867) (3.00)Fire Rescue National Guard Pensions & LDD Benefits 26.889.281 756.080 27.645.361 0 756.080 0.00 **Total General Government** 2.198.080 384.393.243 799.982 2.998.062 (17.06)387.391.305 Department of Information Technology 51,279,650 (14,070)250,000 235,930 (5.50)51,515,580 Statewide Reserves and Debt Service **Debt Service:** 727,166,339 Interest / Redemption 703.102.238 24.064.101 0 24.064.101 0.00 Federal Reimbursement 1,616,380 0 0.00 1,616,380 728.782.719 Subtotal Debt Service 704.718.618 24.064.101 0 24.064.101 0.00

Summary of General Fund Appropriations Fiscal Year 2017-18 2017 Legislative Session **Legislative Changes Revised Net** FTE **Base Budget** Recurring Nonrecurring Net Appropriation 2017-18 Changes Changes Changes Changes 2017-18 Statewide Reserves Contingency & Emergency Fund 5.000.000 0 0 0.00 5.000.000 500.000 0 500.000 Other Operating Reserves 0 0.00 Classification and Compensation System 0 0.00 3.900.000 3,900,000 3,900,000 Statutory Pay Plan Reserve 0 20,365,642 20.365.642 0.00 20,365,642 Workers' Compensation Settlement Reserve 0 2,000,000 2,000,000 0.00 2,000,000 Salary Adjustment Fund 5,000,000 5,000,000 0.00 5,000,000 University System Enrollment Reserve 0 46,571,112 0 46,571,112 0.00 46,571,112 Film and Entertainment Grant Fund 0 15,000,000 0 15,000,000 0.00 15,000,000 Supplement Disaster Recovery Act 0 70.000.000 70.000.000 70.000.000 0.00 Matching Funds for Disaster Recovery 0 80.000.000 80.000.000 80,000,000 0.00 Enterprise Resource Planning 0 0 3.000.000 3.000.000 0.00 3.000.000 Subtotal Statewide Reserves 5,500,000 251,336,754 70,471,112 175,365,642 245,836,754 0.00 **Total Reserves and Debt Service** 710.218.618 94.535.213 175.365.642 269.900.855 0.00 980.119.473 Total General Fund for Operations 22.194.602.923 566.922.987 117.576.090 684,499,077 (219.06) 22,879,102,000 **Capital Improvements** Water Resources Development Projects 0 15,648,000 15,648,000 0.00 15,648,000 0 Veteran's Memorial 0 0 250.000 250.000 0.00 250,000 North Carolina Zoo Infrastructure Improvements 0 0 5,000,000 5,000,000 0.00 5,000,000 **Total Capital Improvements** 20,898,000 20,898,000 0.00 20,898,000 Total General Fund Budget 22.194.602.923 566.922.987 138.474.090 705,397,077 (219.06)22,900,000,000

Summary of General Fund Appropriations Fiscal Year 2018-19 2017 Legislative Session **Legislative Changes Revised Net Base Budget** Recurring Nonrecurring Net FTE Appropriation 2018-19 Changes Changes Changes Changes 2018-19 Education Community Colleges 1.068.233.344 62.234.305 62.234.305 1.130.467.649 0 12.00 Public Education 616.947.187 9.340.668.173 8.723.720.986 606.376.746 10.570.441 (4.00)97.590.314 1.946.230 99.536.544 2.951.139.151 University System 2.851.602.607 0.00 13.422.274.973 **Total Education** 12.643.556.937 766.201.365 12.516.671 778.718.036 8.00 Health and Human Services Central Management and Support 97.331.832 26.177.721 14.930.369 41.108.090 138.439.922 66.00 Aging and Adult Services 45.139.285 44.085.295 84.441 969.549 1.053.990 0.00 Blind and Deaf / Hard of Hearing Services 8.333.453 145.219 145.219 8.478.672 0 0.00 Child Development and Early Education 7.067.455 0.00 265.443.810 7,067,455 0 272,511,265 Health Service Regulation 19.052.444 17.446.527 1.385.737 220.180 1.605.917 14.00 (60,154,411) 118.062.601 Medical Assistance 3,684,796,140 178.217.012 0.00 3,802,858,741 Mental Health, Devel, Disabilities & Sub, Abuse Ser, 731.652.688 (49.022.381) (27.216.655) (76,239,036)(25.70)655.413.652 Health Benefits 9.671.582 115.118 115,118 0.00 9,786,700 NC Health Choice 43,446,936 1,313 (43,052,011) (43,050,698) 0.00 396,238 Public Health 146,713,455 3,035,039 0 3,035,039 (5.00)149,748,494 Social Services 186,595,053 7,944,497 8,860,216 16,804,713 0.00 203,399,766 Vocational Rehabilitation 38,419,567 513,159 0 513,159 0.00 38,932,726 **Total Health and Human Services** 5,273,936,338 175,664,330 (105,442,763) 70,221,567 49.30 5,344,157,905 Justice and Public Safety Public Safety 1,935,343,754 61,159,997 250,000 61,409,997 (246.50)1,996,753,751 Judicial Department 515,073,634 8,675,723 8,675,723 92.00 523,749,357 0 Judicial - Indigent Defense 120,508,461 855,471 0 855,471 0.00 121,363,932 Justice 54,796,127 1,648,949 1.648.949 4.50 56,445,076 **Total Justice and Public Safety** 2,625,721,976 72,340,140 250.000 72.590.140 (150.00)2,698,312,116 Agriculture, Natural and Economic Resources Agriculture and Consumer Services 118.971.776 5.890.101 250.000 6.140.101 (7.00)125.111.877 Commerce 134.414.931 321.729 0 321.729 (3.80)134.736.660 Commerce - State Aid 15.955.810 (780.017)0 (780.017)0.00 15,175,793 Environmental Quality 77.854.912 (6.700.329)0 (6.700.329)(45.50)71.154.583

166.277.458

16.529.525

11.328.209

541.888.192

555.571

7.348.476

1,207,162

6.751.518

(535,604)

0

0

0

0

250.000

7.348.476

1,207,162

(535.604)

7.001.518

(2.00)

0.00

0.00

1.00

(57.30)

173,625,934

17.736.687

10,792,605

548,889,710

555.571

Natural and Cultural Resources

Wildlife Resources Commission

Labor

Natural and Cultural Resources -- Roanoke Island

Total Agriculture, Natural and Economic Resources

Summary of General Fund Appropriations Fiscal Year 2018-19 2017 Legislative Session **Legislative Changes** Revised Net Nonrecurring FTE Appropriation **Base Budget** Recurring Net 2018-19 Changes Changes Changes Changes 2018-19 General Government Administration 61,986,403 609,775 0 609,775 (8.35)62,596,178 Auditor 13.379.738 357.707 0 357.707 (3.00)13.737.445 General Assembly 63.476.017 2.055.362 0 2.055.362 0.00 65.531.379 Governor 0 151,138 0.00 5,945,252 5,794,114 151,138 Governor - Special Projects 2,001,118 507 0 507 0.00 2,001,625 Housing Finance Agency 0 0.00 10,660,000 10,660,000 0 0 Insurance 1,125,434 0 1,125,434 (1.00)40,918,283 39,792,849 Lieutenant Governor 703,302 771,266 67,964 0 67,964 1.00 Military and Veterans Affairs 0 173,273 8,372,298 8,199,025 173,273 0.00 Office of Administrative Hearings 650,530 5,354,257 650,530 0 6.29 6,004,787 2,265,908 2,265,908 (4.00)Revenue 83,206,070 0 85,471,978 Secretary of State 12,812,071 469,546 0 469,546 (1.00)13,281,617 State Board of Elections 6,621,306 41,095 6,662,401 0 41,095 (3.00)State Budget and Management 7,960,470 124,071 0 124,071 (1.00)8,084,541 State Budget and Management -- Special 2,000,000 0 0.00 2,000,000 0 State Controller 23.353.209 596.257 596.257 23.949.466 0 0.00 Treasurer - Operations 0 4,821,416 10.266.826 (5.445.410)(5.445.410) (3.00)Fire Rescue National Guard Pensions & LDD Benefits 26.889.281 27.995.361 1.106.080 0 1.106.080 0.00 **Total General Government** 4.349.237 388.805.293 384.456.056 4.349.237 0 (17.06)Department of Information Technology 51,279,650 382.194 382.194 (5.50)51,661,844 Statewide Reserves and Debt Service **Debt Service:** 703.102.238 770.458.736 Interest / Redemption 67.356.498 0 67.356.498 0.00 Federal Reimbursement 1,616,380 0 0.00 1,616,380 Subtotal Debt Service 704.718.618 67.356.498 0 67.356.498 0.00 772,075,116

Summary of General Fund Appropriations Fiscal Year 2018-19 2017 Legislative Session **Legislative Changes Revised Net** Base Budget Recurring Nonrecurring Net FTE Appropriation 2018-19 Changes Changes Changes Changes 2018-19 Statewide Reserves Contingency & Emergency Fund 5,000,000 0 0 0.00 5.000.000 Other Operating Reserves 500.000 0 0.00 500.000 0 Classification and Compensation System 0 0.00 7,800,000 7,800,000 7,800,000 Statutory Pay Plan Reserve 0 21,503,791 21,503,791 0.00 21,503,791 Salary Adjustment Fund 5,000,000 5,000,000 5,000,000 0 0.00 University System Enrollment Reserve 94,734,518 0 94,734,518 0.00 94,734,518 Public Schools Average Daily Membership Reserve 0 48,410,289 0 48,410,289 0.00 48,410,289 15,000,000 Film and Entertainment Grant Fund 0 15,000,000 0 15,000,000 0.00 NC Promise Tuition Plan 0 0 11.000.000 11.000.000 11.000.000 0.00 10,000,000 Enterprise Resource Planning 10,000,000 10,000,000 0.00 **Subtotal Statewide Reserves** 5.500.000 181.944.807 31.503.791 213,448,598 218,948,598 0.00 **Total Reserves and Debt Service** 710.218.618 249.301.305 31.503.791 280.805.096 0.00 991.023.714 **Total General Fund for Operations** 22,231,057,767 1,274,990,089 (60,922,301) 1,214,067,788 (172.56) 23,445,125,555 **Capital Improvements Total Capital Improvements** 0 0.00 0 Total General Fund Budget 22,231,057,767 1,274,990,089 (60,922,301) 1,214,067,788 (172.56)23,445,125,555

Education Section F



Public Education Budget Code 13510

	General Fund Budget	
	FY 2017-18	FY 2018-19
Base Budget		
Requirements	\$13,023,846,639	\$13,008,346,639
Receipts	\$4,284,625,653	\$4,284,625,653
Net Appropriation	\$8,739,220,986	\$8,723,720,986
Laufalathus Ohanna		
Legislative Changes	•	.
Requirements	\$296,990,102	\$652,198,321
Receipts	\$35,732,296	\$35,251,134
Net Appropriation	\$261,257,806	\$616,947,187
Revised Budget		
Requirements	\$13,320,836,741	\$13,660,544,960
Receipts	\$4,320,357,949	\$4,319,876,787
Net Appropriation	\$9,000,478,792	\$9,340,668,173
	General Fund FTE	
Base Budget	1,138.45	1,138.45
Legislative Changes	(6.00)	(6.00)
Revised Budget	1,132.45	1,132.45

Summary of General Fund Appropriations Fiscal Year 2017-18 2017 Legislative Session

Public	Education									
Budge	Code 13510		Base Budget		<u>Le</u>	gislative Change	<u>s</u>		Revised Budget	
Fund Code	Fund Name	Requirements	Receipts	Net Appropriation	Requirements	Receipts	Net Appropriation	Requirements	Receipts	Net Appropriation
1000	DPI - Executive and Administrative Functions	8,402,697	3,628,649	4,774,048	219,513	-	219,513	8,622,210	3,628,649	4,993,561
	DPI - Education Innovations - 21st Century Schools	1,273,180	375,498	897,682	•	-	-	1,273,180	375,498	897,682
1100	DPI - Assistance to Districts and Schools	27,587,380	22,216,974	5,370,406	-	-	-	27,587,380	22,216,974	5,370,406
1300	DPI - Financial and Business Services	3,752,551	836,474	2,916,077	18,753,007	-	18,753,007	22,505,558	836,474	21,669,084
1330	DPI - Student and School Support Services	17,071,036	12,688,176	4,382,860	-	-	-	17,071,036	12,688,176	4,382,860
1400	Office of Early Learning	77,343,346	69,704,768	7,638,578	-	-	-	77,343,346	69,704,768	7,638,578
1410	NC Center for the Advancement of Teaching	3,377,147	200	3,376,947	300,000	-	300,000	3,677,147	200	3,676,947
1450	K-3 Assessment	2,748,986	2,748,986	-	-	-	-	2,748,986	2,748,986	-
1500	DPI - Technology Services	10,346,154	3,382,537	6,963,617	-	-	-	10,346,154	3,382,537	6,963,617
1600	DPI - Curriculum, Instruction, Accountability & Tech	60,253,921	48,133,468	12,120,453	(73,848)	-	(73,848)	60,180,073	48,133,468	12,046,605
1640	DPI - Educator Quality and Recruitment	20,864,862	19,441,994	1,422,868	336,204	-	336,204	21,201,066	19,441,994	1,759,072
1660	DPI - Special Populations	46,171,928	43,396,353	2,775,575	-	-	-	46,171,928	43,396,353	2,775,575
1800	K-12 Classroom Instruction -SPSF	7,377,797,048	615,835,919	6,761,961,129	9,087,582	27,413,328	(18,325,746)	7,386,884,630	643,249,247	6,743,635,383
1808	SPSF - Statewide System Ops and Maintenance	10,258,861	-	10,258,861		-	-	10,258,861	-	10,258,861
1810	SPSF - Local Education Agency - Administration	94,915,960	-	94,915,960	(10,000,000)	-	(10,000,000)	84,915,960	-	84,915,960
1811	Assistance to Districts and Schools - SPSF	2,063,612,732	2,063,612,732	-	-	-	-	2,063,612,732	2,063,612,732	-
1821	SPSF - Ed Innovations - 21st Century Schools	33,285,254	-	33,285,254	(2,199,336)	-	(2,199,336)	31,085,918	-	31,085,918
1830	SPSF - Student and School Support Services	737,580,266	202,489,369	535,090,897	-	(25,830,750)	25,830,750	737,580,266	176,658,619	560,921,647
1840	SPSF - Teacher Quality and Recruitment	459,798,944	459,798,944	-	-	-	-	459,798,944	459,798,944	-
1860	SPSF - Special Populations	1,696,820,130	694,936,512	1,001,883,618	-	-	-	1,696,820,130	694,936,512	1,001,883,618
1862	NC School for the Deaf	8,686,358	237,283	8,449,075	-	-	-	8,686,358	237,283	8,449,075
1863	Eastern NC School for the Deaf	8,100,571	242,584	7,857,987	-	-	-	8,100,571	242,584	7,857,987
1864	Governor Morehead School and Preschool	5,879,394	196,114	5,683,280		-	-	5,879,394	196,114	5,683,280
1870	SPSF - LEA - Supplemental Benefits	180,410,828	-	180,410,828	-	-	-	180,410,828	-	180,410,828
1900	Reserves and Transfers	58,056,139	20,722,119	37,334,020	(3,835,000)	6,145,461	(9,980,461)	54,221,139	26,867,580	27,353,559
1901	Pass-through Grants	9,450,966	-	9,450,966	300,000	-	300,000	9,750,966	-	9,750,966
		, ,		, ,	,		,	, ,		, ,
Undes	gnated Items									
N/A	Compensation Increase Reserve		-	-	208,423,113	28,004,257	180,418,856	208,423,113	28,004,257	180,418,856
N/A	State Retirement Contribution		-	-	21,667,722	-	21,667,722	21,667,722	-	21,667,722
N/A	State Health Plan Reserve		-	-	32,107,889	-	32,107,889	32,107,889	-	32,107,889
N/A	Enrollment Adjustment	-	-	-	31,897,244	-	31,897,244	31,897,244	-	31,897,244
N/A	Average Certified Personnel Salaries	-	-	-	3,165,790	-	3,165,790	3,165,790	-	3,165,790
N/A	Department of Public Instruction	-	-	-	(13,159,778)	-	(13,159,778)	(13,159,778)	-	(13,159,778)
Total		\$13,023,846,639	\$4,284,625,653	\$8,739,220,986	\$296,990,102	\$35,732,296	\$261,257,806	\$13,320,836,741	\$4,320,357,949	\$9,000,478,792

Summary of General Fund Appropriations Fiscal Year 2018-19 2017 Legislative Session

Public	Education									
Budge	Code 13510		Base Budget		<u>Le</u>	gislative Change	<u>s</u>		Revised Budget	
Fund							Net			
	Fund Name	Requirements	Receipts	Net Appropriation	Requirements	Receipts	Appropriation	Requirements	Receipts	Net Appropriation
1000	DPI - Executive and Administrative Functions	8,402,697	3,628,649	4,774,048	(80,487)	-	(80,487)	8,322,210	3,628,649	4,693,561
1021	DPI - Education Innovations - 21st Century Schools	1,273,180	375,498	897,682	-	-	-	1,273,180	375,498	897,682
1100	DPI - Assistance to Districts and Schools	27,587,380	22,216,974	5,370,406	-	-	-	27,587,380	22,216,974	5,370,406
1300	DPI - Financial and Business Services	3,752,551	836,474	2,916,077	10,570,441	-	10,570,441	14,322,992	836,474	13,486,518
1330	DPI - Student and School Support Services	17,071,036	12,688,176	4,382,860	-	-	-	17,071,036	12,688,176	4,382,860
1400	Office of Early Learning	77,343,346	69,704,768	7,638,578	-	-	-	77,343,346	69,704,768	7,638,578
1410	NC Center for the Advancement of Teaching	3,377,147	200	3,376,947	300,000	-	300,000	3,677,147	200	3,676,947
1450	K-3 Assessment	2,748,986	2,748,986	-	-	-	-	2,748,986	2,748,986	-
1500	DPI - Technology Services	10,346,154	3,382,537	6,963,617	-	-	-	10,346,154	3,382,537	6,963,617
1600	DPI - Curriculum, Instruction, Accountability & Tech	60,253,921	48,133,468	12,120,453	(73,848)	-	(73,848)	60,180,073	48,133,468	12,046,605
1640	DPI - Educator Quality and Recruitment	20,864,862	19,441,994	1,422,868	336,204	-	336,204	21,201,066	19,441,994	1,759,072
1660	DPI - Special Populations	46,171,928	43,396,353	2,775,575	(800,000)	-	(800,000)	45,371,928	43,396,353	1,975,575
1800	K-12 Classroom Instruction -SPSF	7,362,297,048	615,835,919	6,746,461,129	22,136,457	27,413,328	(5,276,871)	7,384,433,505	643,249,247	6,741,184,258
1808	SPSF - Statewide System Ops and Maintenance	10,258,861	-	10,258,861	-	-	-	10,258,861	-	10,258,861
1810	SPSF - Local Education Agency - Administration	94,915,960	-	94,915,960	(15,000,000)	-	(15,000,000)	79,915,960	-	79,915,960
1811	Assistance to Districts and Schools - SPSF	2,063,612,732	2,063,612,732	=	-	-	-	2,063,612,732	2,063,612,732	-
1821	SPSF - Ed Innovations - 21st Century Schools	33,285,254	-	33,285,254	(2,199,336)	-	(2,199,336)	31,085,918	-	31,085,918
	SPSF - Student and School Support Services	737,580,266	202,489,369	535,090,897	-	(25,830,750)	25,830,750	737,580,266	176,658,619	560,921,647
1840	SPSF - Teacher Quality and Recruitment	459,798,944	459,798,944	=	-	-	-	459,798,944	459,798,944	-
1860	SPSF - Special Populations	1,696,820,130	694,936,512	1,001,883,618	-	-	-	1,696,820,130	694,936,512	1,001,883,618
1862	NC School for the Deaf	8,686,358	237,283	8,449,075	-	-	-	8,686,358	237,283	8,449,075
1863	Eastern NC School for the Deaf	8,100,571	242,584	7,857,987	-	-	-	8,100,571	242,584	7,857,987
1864	Governor Morehead School and Preschool	5,879,394	196,114	5,683,280	-	-	-	5,879,394	196,114	5,683,280
1870	SPSF - LEA - Supplemental Benefits	180,410,828	-	180,410,828	-	-	-	180,410,828	-	180,410,828
1900	Reserves and Transfers	58,056,139	20,722,119	37,334,020	2,115,000	-	2,115,000	60,171,139	20,722,119	39,449,020
1901	Pass-through Grants	9,450,966	-	9,450,966	-	-	-	9,450,966	-	9,450,966
Undesi	gnated Items									
N/A	Compensation Increase Reserve	-	-	-	444,346,099	33,668,556	410,677,543	444,346,099	33,668,556	410,677,543
N/A	State Retirement Contribution	-	-	-	100,514,154	-	100,514,154	100,514,154	-	100,514,154
N/A	State Health Plan Reserve	-	-	-	68,038,146	-	68,038,146	68,038,146	-	68,038,146
N/A	Enrollment Adjustment	-	-	=	31,897,244	-	31,897,244	31,897,244	-	31,897,244
N/A	Average Certified Personnel Salaries	-	-	-	3,258,025	-	3,258,025	3,258,025	-	3,258,025
N/A	Department of Public Instruction	=	-	e	(13,159,778)	=	(13,159,778)	(13,159,778)	-	(13,159,778)
Total		\$13,008,346,639	\$4,284,625,653	\$8,723,720,986	\$652,198,321	\$35,251,134	\$616,947,187	\$13,660,544,960	\$4,319,876,787	\$9,340,668,173

Summary of General Fund Total Requirements FTE Fiscal Year 2017-18 2017 Legislative Session

Public	Education				
Budget	Code 13510	Revised			
Fund	Fund Name	Total Requirements	Net Appropriation	Receipts	Total Requirements
	DPI - Executive and Administrative Functions	51.99	(4.00)	(2.00)	45.99
	DPI - Education Innovations - 21st Century Schools	26.00	-	(=.00)	26.00
	DPI - Assistance to Districts and Schools	70.59	_	_	70.59
	DPI - Financial and Business Services	39.00	_	_	39.00
1330	DPI - Student and School Support Services	103.73	-	_	103.73
	Office of Early Learning	83.75	-	-	83.75
	NC Center for the Advancement of Teaching	40.75	-	-	40.75
	K-3 Assessment	12.00	-	-	12.00
1500	DPI - Technology Services	82.00	-	-	82.00
1600	DPI - Curriculum, Instruction, Accountability & Tech	166.30	(1.00)	-	165.30
1640	DPI - Educator Quality and Recruitment	44.89	1.00	-	45.89
1660	DPI - Special Populations	73.70	-	-	73.70
1800	K-12 Classroom Instruction -SPSF	-	-	_	-
1808	SPSF - Statewide System Ops and Maintenance	-	-	-	-
1810	SPSF - Local Education Agency - Administration	-	-	-	-
1811	Assistance to Districts and Schools - SPSF	-	-	-	-
1821	SPSF - Ed Innovations - 21st Century Schools	-	-	-	-
1830	SPSF - Student and School Support Services	-	-	-	-
1840	SPSF - Teacher Quality and Recruitment	-	-	-	=
1860	SPSF - Special Populations	-	-	-	=
1862	NC School for the Deaf	137.33	=	-	137.33
1863	Eastern NC School for the Deaf	125.33	-	-	125.33
1864	Governor Morehead School and Preschool	81.08	=	-	81.08
1870	SPSF - LEA - Supplemental Benefits	-	-	-	-
1900	Reserves and Transfers	-	=	-	=
1901	Pass-through Grants	-	-	-	-
Total F	TE	1,138.45	(4.00)	(2.00)	1,132.45

Summary of General Fund Total Requirements FTE Fiscal Year 2018-19 2017 Legislative Session

Public	Education				
Budge	t Code 13510	Revised			
Fund Code	Fund Name	Total Requirements	Net Appropriation	Receipts	Total Requirements
1000	DPI - Executive and Administrative Functions	51.99	(4.00)	(2.00)	45.99
1021	DPI - Education Innovations - 21st Century Schools	26.00	-	-	26.00
1100	DPI - Assistance to Districts and Schools	70.59	-	-	70.59
1300	DPI - Financial and Business Services	39.00	=	-	39.00
1330	DPI - Student and School Support Services	103.73	=	-	103.73
1400	Office of Early Learning	83.75	=	-	83.75
1410	NC Center for the Advancement of Teaching	40.75	-	-	40.75
1450	K-3 Assessment	12.00	-	-	12.00
1500	DPI - Technology Services	82.00	-	-	82.00
1600	DPI - Curriculum, Instruction, Accountability & Tech	166.30	(1.00)	-	165.30
1640	DPI - Educator Quality and Recruitment	44.89	1.00	-	45.89
1660	DPI - Special Populations	73.70	-	-	73.70
1800	K-12 Classroom Instruction -SPSF	-	-	-	-
1808	SPSF - Statewide System Ops and Maintenance	-	-	-	-
1810	SPSF - Local Education Agency - Administration	-	-	-	-
1811	Assistance to Districts and Schools - SPSF	-	-	-	-
1821	SPSF - Ed Innovations - 21st Century Schools	-	-	-	-
1830	SPSF - Student and School Support Services	-	-	-	-
1840	SPSF - Teacher Quality and Recruitment	-	-	-	-
1860	SPSF - Special Populations	-	-	-	-
1862	NC School for the Deaf	137.33	-	-	137.33
1863	Eastern NC School for the Deaf	125.33	-	-	125.33
1864	Governor Morehead School and Preschool	81.08	-	-	81.08
1870	SPSF - LEA - Supplemental Benefits	-	-	-	-
1900	Reserves and Transfers	-	-	-	-
1901	Pass-through Grants	-	-	-	-
Total F	TE	1,138.45	(4.00)	(2.00)	1,132.45

Public Education

GENERAL FUND

FY 17-18

FY 18-19

R

Recommended Base Budget

\$8,739,220,986

\$130,925,181

\$48,241,878

\$266.283

R

\$8,723,720,986

\$360,804,650

\$48,241,878

\$645.501

R

Legislative Changes

A. Reserve for Salaries and Benefits

1 Compensation Increase Reserve - Teachers

Fund Code:

Provides funding for salary increases provided to educators paid in accordance with the teacher salary schedule. Total revised net appropriations for State and local employee salaries are \$12 billion in FY 2017-18 and \$12.2 billion in FY 2018-19.

2 School Based Administrator Compensation

Fund Code: N/A

Budgets \$28,004,257 in FY 2017-18 and \$33,668,556 in FY 2018-19 from lottery proceeds to increase principal and assistant principal compensation. Total revised net appropriations for State and local employee salaries are \$12 billion in FY 2017-18 and \$12.2 billion in FY 2018-19.

3 Compensation Increase Reserve - LEA Employees

Fund Code: N/A

Provides funding for a salary increase equal to the greater of 1.5% of an employee's base salary or \$750. Total revised net appropriations for State and local employee salaries are \$12 billion in FY 2017-18 and \$12.2 billion in FY 2018-19.

4 Compensation Increase Reserve - State Agency **Teachers/School Based Administrators**

Fund Code:

Provides funding for salary increases provided to educators paid in accordance with the teacher salary schedule. Total revised net appropriations for State and local employee salaries are \$12 billion in FY 2017-18 and \$12.2 billion in FY 2018-19.

Public Education

Senate Appropriations Committee on Education/Higher Education	FY 17-18		FY 18-19	
5 Compensation Increase Reserve - DPI Fund Code: N/A	\$985,514	R	\$985,514	R
Provides funding for a salary increase equal to the greater of 1.5% of an employee's base salary or \$750. Total revised net appropriations for State and local employee salaries are \$12 billion in FY 2017-18 and \$12.2 billion in FY 2018-19.				
6 State Retirement Contributions - School District Personnel Fund Code: N/A	\$21,505,919	R	\$99,763,568	R
Increases the State's contribution for members of the Teachers' and State Employees' Retirement System (TSERS) to fund the actuarially determined contribution and increased retiree medical premiums supported by the General Fund for the 2017-19 fiscal biennium. The revised net General Fund appropriation for TSERS statewide is \$1.7 billion in FY 2017-18 and \$1.8 billion in FY 2018-19, an increase of \$33.5 million for FY 2017-18 and \$169.6 million for FY 2018-19.				
7 State Retirement Contributions - DPI Fund Code: N/A	\$161,803	R	\$750,586	R
Increases the State's contribution for members of the Teachers' and State Employees' Retirement System (TSERS) to fund the actuarially determined contribution and increased retiree medical premiums supported by the General Fund for the 2017-19 fiscal biennium. The revised net General Fund appropriation for TSERS statewide is \$1.7 billion in FY 2017-18 and \$1.8 billion in FY 2018-19, an increase of \$33.5 million for FY 2017-18 and \$169.6 million for FY 2018-19.				
8 State Health Plan - School District Personnel Fund Code: N/A	\$31,939,125	R	\$67,680,526	R
Provides additional funding to continue health benefit coverage for enrolled active employees supported by the General Fund for the 2017-19 fiscal biennium. The revised net General Fund appropriation for enrolled active employees statewide is \$1.5 billion in FY 2017-18 and FY 2018-19, an increase of \$52.2 million for FY 2017-18 and \$110.7 million for FY 2018-19.				
9 State Health Plan - DPI Fund Code: N/A	\$168,764	R	\$357,620	R
Provides additional funding to continue health benefit coverage for enrolled active employees supported by the General Fund for the 2017-19 fiscal biennium. The revised net General Fund appropriation for enrolled active employees statewide is \$1.5 billion in FY 2017-18 and FY 2018-19, an increase of \$52.2 million for FY 2017-18 and \$110.7 million for FY 2018-19.				

Senat	te Appropriations Committee on Education/Higher Education	FY 17-18		FY 18-19	
10	Salary Steps for Highly Qualified Teacher Graduates Fund Code: 1800	\$700,000	R	\$700,000	R
	Provides funds for highly qualified graduates of an approved educator preparation program to receive additional creditable experience on the teacher "A" salary schedule. The additional creditable experience will allow these graduates to receive a higher salary if they are teaching in a low performing school, are licensed in a special education or a Science, Technology, Engineering, and Mathematics (STEM) field, or are considered a highly qualified graduate. The revised net appropriation for this program is \$700,000 in each year of the biennium.				
B. Ted	chnical Adjustments				
11	Average Daily Membership (ADM) Fund Code: N/A	\$31,897,244	R	\$31,897,244	R
	Revises allotted FY 2017-18 ADM to reflect 9,120 more students than are included in the FY 2016-17 allotted ADM. This revision includes adjustments to multiple position, dollar, and categorical allotments. Funding associated with projected FY 2018-19 ADM growth is reserved in the "Reserves, Debt Service, and Adjustments" section of this report.				
12	Average Certified Personnel Salaries Fund Code: N/A	\$3,165,790	R	\$3,258,025	R
	Revises funding for certified personnel salaries based on actual salary data from December 2016. The adjustment does not increase any salary paid to certified personnel, nor does it increase the number of guaranteed State-funded teachers, administrators, or instructional support personnel.				
C. Sta	ate Public School Fund				
13	New Driver Safety Incentive Program Fund Code: 1830	\$25,830,750	R	\$25,830,750	R
	Replaces receipts from the Civil Penalty and Forfeiture Fund with a General Fund appropriation to the New Driver Safety Incentive Program. These funds will be used to reimburse eligible NC students, up to \$275, for the cost of a public or private driver education course, the successful completion of which is required				

Public Education

education course, the successful completion of which is required to apply for a learner's permit. The revised net appropriation for this new program is \$25.8 million in each year of the biennium.

Senate Appropriations Committee on Education/Higher Education

FY 17-18

FY 18-19

14 Bonuses for Charter School Teachers

Fund Code: 1800

\$400,000 NR

Provides funds to expand two bonus programs established in Sections 8.8 and 8.9 of S.L. 2016-94 to include charter school teachers. Charter school teachers may receive retroactive bonuses for FY 2016-17 as well as bonuses payable in FY 2017-18. These bonus programs include the Advanced Placement/International Baccalaureate Teacher Bonuses and the Career and Technical Education Teacher Bonuses. The revised net appropriation for these bonus programs is \$5.9 million in FY 2017-18.

15 Teacher Bonuses

\$14,900,000

R

R

Fund Code: 1800

Provides funds to make three Bonus Pilot Programs recurring. These bonus programs include the Third Grade Reading Teacher Performance Bonuses, Advanced Placement/International Baccalaureate Teacher Bonuses, and the Career and Technical Education Teacher Bonuses. The revised net appropriation for these three bonuses in FY 2018-19 is \$14.9 million.

16 Textbooks and Digital Materials

\$10,000,000 R \$1,100,000 NR \$10,000,000

Fund Code:

1800

Provides additional funds for the textbooks and digital materials allotment. School districts may utilize funds from this allotment to purchase digital content made available by the Department of Public Instruction (DPI) through its Home Base system. The revised net appropriation for textbooks and digital materials is \$66.6 million in FY 2017-18 and \$65.5 million in FY 2018-19.

17 Geographically Isolated Schools

\$506,064

\$506,064

Fund Code: 1800

Increases funding for geographically isolated schools to include schools that newly qualify for funding. A school designated as geographically isolated receives one additional classroom teacher position per grade in the isolated school. A school is considered geographically isolated if consolidation is not feasible and it is either located in a school district in which the ADM is less than 1.5 per square mile or it is located in a school district in a county containing more than 150,000 acres of National Forest owned by the federal government and managed by the United States Forest Service. The revised net appropriation for geographically isolated schools is \$829,209 in each year of the biennium.

Senate Appropriations Committee on Education/Higher Education	FY 17-18		FY 18-19	
18 Central Office Administration Fund Code: 1810	(\$10,000,000)	R	(\$15,000,000)	R
Reduces State funding for the central office administration allotment by 10.5% in FY 2017-18 and 15.8% in FY 2018-19. The revised net appropriation for the central office administration allotment is \$84.9 million in FY 2017-18 and \$79.9 million in FY 2018-19.				
19 Small Specialty High School Fund Code: 1821	(\$2,199,336)	R	(\$2,199,336)	R
Aligns budgeted funds to actual expenditures for small specialty high schools. The revised net appropriation for these schools is \$1.8 million in each year of the biennium and fully funds all participating high schools.				
20 Small County Supplemental Funding Fund Code: 1800	(\$3,618,482)	R	(\$3,969,607)	R
Aligns budgeted funds to actual expenditures for the small county supplemental allotment. School districts eligible for funding will continue to receive a dollar allotment according to the schedule created in S.L. 2014-100. The revised net appropriation for this allotment is \$45.6 million in FY 2017-18 and \$45.3 million in FY 2018-19 and fully funds all participating school districts.				
21 State Public School Fund	(\$27,413,328)	R	(\$27,413,328)	R

Adjusts the budget to reflect receipts from the Civil Penalty and Forfeiture Fund to the State Public School Fund (SPSF) and reduces the net General Fund appropriation in a like amount. Total requirements for the SPSF are not affected by this shift. The revised net appropriation for the SPSF in fund code 1800 is \$6.7 billion in each year of the biennium.

Fund Code:

1800

Senate Appropriation	s Committee on Education/Higher Education	FY 17-18		FY 18-19	
D. Department of Pub	olic Instruction				
22 Business Syste Fund Code:	em Modernization 1300	\$18,753,007	NR	\$10,570,441	NR
System Modern Board of Educa by DPI. The pla (ERP) system information, an reporting of fina analytics. The	ng for the implementation of the School Business nization Plan. S.L. 2016-94 directed the State ation to develop a plan to modernize systems used an includes an Enterprise Resource Planning for integrated payroll and human resources integrated State level licensure system, and ancial information for increased transparency and revised net appropriation for Business System is \$18.8 million in FY 2017-18 and \$10.6 million in				
23 Legal Fees Fund Code:	1000	\$300,000	NR		
for active laws	to the Office of State Superintendent for legal fees uits. The revised net appropriation for legal fees for \$300,000 in FY 2017-18 only.				
24 Professional E Fund Code:	ducator Preparation 1640	\$200,000	R	\$200,000	R
Approval and E	for two positions to support Educator Preparation Evaluation at DPI. The revised net appropriation for is \$200,000 in each year of the biennium.	2.00		2.00	
25 North Carolina Fund Code:	Center for the Advancement of Teaching 1410	\$300,000	R	\$300,000	R
the Advanceme	onal funds to DPI for the North Carolina Center for ent of Teaching (NCCAT). The revised net or NCCAT is \$3.7 million in each year of the				
26 Licensure Fee Fund Code:	Reimbursement for New Teachers 1640	\$245,000	R	\$245,000	R
application fee graduate of an Carolina and m license in Nortl	to DPI to reimburse the initial teacher licensure for first time applicants. An applicant must be a approved educator preparation program in North nust have successfully earned an initial teaching a Carolina. The revised net appropriation for this 5,000 in each year of the biennium.				

Sena	te Appropriations Committee on Education/Higher Education	FY 17-18		FY 18-19	
27	Positions for the State Superintendent Fund Code: 1000	\$432,644	R	\$432,644	R
	Provides funding to the Office of the State Superintendent to support up to 5 positions which will be exempt from the State Human Resource Act and report directly to the State Superintendent. The revised net appropriation for the Office of the State Superintendent of \$1.5 million in each year of the biennium.				
28	Position Elimination Fund Code: 1000				
	Eliminates a filled Research Associate receipt-supported position (60009919) at DPI. The revised net appropriation for fund code 1000 is \$4.8 million in each year of the biennium.				
29	Position Elimination Fund Code: 1600	(\$73,848)	R	(\$73,848)	R
	Eliminates a filled Digital Learning Plan Project Coordinator position (665024592) at DPI. The revised net appropriation for fund code 1600 is \$12 million in each year of the biennium.	-1.00		-1.00	
30	Position Elimination Fund Code: 1640	(\$108,796)	R	(\$108,796)	R
	Eliminates a filled Director of External Meetings & Special Projects position (60039125) at DPI. The revised net appropriation for fund code 1640 is \$1.3 million in each year of the biennium.	-1.00		-1.00	
31	State Board of Education Fund Code: 1000	(\$513,131)	R	(\$513,131)	R
	Reduces funding to the State Board of Education, including the elimination of the following filled positions:	-4.00		-4.00	
	60009391 - Director of State Board Operations (1.00) 60009394 - Legislative and Community Affairs Director (1.00) 60009395 - Legislative Specialist (1.00) 60009490 - Associate State School Superintendent (1.00)				
	One receipt-supported Planning and Development Consultant II position (65023814) is also eliminated.				
	The revised net appropriation for the State Board of Education is \$315,255 in each year of the biennium.				

Senate Appropriations Committee on Education/Higher Education

FY 17-18

FY 18-19

(\$800,000)

R

R

R

R

32 Governor's School of North Carolina

Fund Code:

1660

Eliminates net General Fund appropriations for the Governor's School, a five and one-half week summer residential program for intellectually gifted high school students in the second year of the biennium. The revised net appropriation for the Governor's School is \$800,000 in FY 2017-18 and \$0 in FY 2018-19. Total receipts for the Governor's School remain unchanged at \$325,000 in each year of the biennium.

33 Management Flexibility Reduction

Fund Code: N

Reduces DPI operating funds by 25%. The revised net appropriation to DPI after this reduction is \$39.5 million in each year of the biennium.

E. Reserves and Transfers

34 Teacher Assistant Tuition Reimbursement Program

Fund Code: 1900

Expands the teacher assistant tuition reimbursement pilot program to Alamance-Burlington, Beaufort, Bertie, Duplin, Edenton-Chowan, Edgecombe, Guilford, Halifax, Nash-Rocky Mount, Northampton, Randolph, Tyrrell, Vance, and Washington County Schools. The pilot program provides tuition reimbursement of up to \$4,500 annually for 5 teacher assistants per school district who are pursuing a college degree that will result in teacher licensure. The revised net appropriation for this program is \$427,500 in each year of the biennium.

35 Coding and Mobile Application Grant Program

Fund Code: 1900

Provides funds to DPI to establish a Coding and Mobile Application Grant Program. Funds appropriated for the program shall be used to award competitive grants each fiscal year. Grant funds shall be used for the purchase of equipment, digital materials, and related capacity building activities. Grant recipients shall use no more than 5% of the grant award each fiscal year for administrative costs. The revised net appropriation for this program is \$400,000 in FY 2017-18 and \$800,000 in FY 2018-19.

(\$13,159,778) R (\$13,159,778)

\$315,000 R \$315,000

\$400,000 R \$800,000 F

Senate Appropriations Committee on Education/Higher Education

FY 17-18

FY 18-19

\$1,000,000

R

36 NC Education Endowment Fund

Fund Code: 1900

(\$4,550,000) N

Reduces funding for the North Carolina Education Endowment Fund by \$4.55 million on a one-time basis in FY 2017-18 and transfers \$450,000 in remaining funds to the North Carolina State Education Assistance Authority for start-up funds to reinstate the NC Teaching Fellows Program. An additional \$1 million in funding is provided for the Endowment Fund to support the Teaching Fellows program in FY 2018-19. The revised net appropriation to the Endowment Fund is \$0 in FY 2017-18 and \$6 million in FY 2018-19.

37 Cash Balance

Fund Code: 1900

(\$6,145,461) NR

Reduces the net appropriation to DPI on a nonrecurring basis to reflect a one-time transfer of the cash balance in the North Carolina Education Endowment Fund. The revised net appropriation to DPI's operating budget is reduced by \$6.1 million in FY 2017-18; however, total funding available to DPI remains unchanged.

F. Grants

38 Eastern North Carolina STEM

Fund Code: 1901 \$300,000 NR

Provides funds to the State Board of Education to contract with an independent entity to administer a residential STEM enrichment program for underserved students. Participation in the program is limited to students enrolled in Northampton County Schools, Weldon City Schools, Roanoke Rapids City Schools and KIPP Pride High School in Gaston, NC. The revised net appropriation for Eastern NC STEM is \$300,000 in FY 2017-18 only.

Total Legislative Changes	4231,100,200	R NR	φοσο,στο,τ-ισ		
Total Position Changes	-4.00		-4.00		
Revised Budget	\$9,000,478,792		\$9,340,668,173		

DPI - Trust Specia	al
--------------------	----

	FY 20	17-18	FY 2018-19 \$1,294,690		
Beginning Unreserved Fund Balance	\$7,44	40,151			
Recommended Budget					
Requirements	\$6,00	00,000	\$6,000,000 \$5,000,000		
Receipts	\$5,00	00,000			
Positions		0.00		0.00	
Legislative Changes					
Requirements:					
North Carolina Education Endowment Fund	\$0	R	\$1,000,000	R	
Increases the recurring transfer from DPI's General Fund budget to the Endowment Fund by \$1 million	\$0	NR	\$0	NR	
for the Teaching Fellows Program in FY 2018-19. The revised net appropriation for the Teaching Fellows Program in FY 2018-19 is \$6 million.	0.00		0.00		
North Carolina Education Endowment Fund		R		R	
Transfers the cash balance estimated to be \$6,145,461 by the end of the fiscal year to the DPI to	\$6,145,461	NR	\$0	NR	
offset the Department's operating budget in FY 2017- 18.	0.00		0.00		
North Carolina Education Endowment Fund	(\$1,000,000)	R	(\$1,000,000)	R	
Makes a technical adjustment to remove the \$1 million reserve line-item on a recurring basis and	(\$5,000,000)	NR	\$0	NR	
decreases the \$5 million reserve line-item on a nonrecurring basis in FY 2017-18 only.	0.00		0.00		
Subtotal Legislative Changes	(\$1,000,000)	R	\$0	R	
	\$1,145,461	NR	\$0	NR	
	0.00		0.00		

Receipts:

Budget Code: 63501

Senate Appropriations Committee on Education

	FY 2	017-18	FY 2018-19			
North Carolina Education Endowment Fund	\$0	R	\$1,000,000	R		
Decreases the \$5 million transfer from DPI's General Fund budget to the Endowment Fund on a nonrecurring basis in FY 2017-18 and increases the transfer from DPI's General Fund budget to the Endowment Fund by \$1 million for the Teaching Fellows Program on a recurring basis starting in FY 2018-19. The revised net appropriation for the Endowment Fund is \$6 million in FY 2018-19.	(\$5,000,000)	NR	\$0	NR		
Subtotal Legislative Changes	\$0	R	\$1,000,000	R		
	(\$5,000,000)	NR	\$0	NR		
Revised Total Requirements	\$6,145,461		\$6,000,000			
Revised Total Receipts	\$0		\$6,000,000			
Change in Fund Balance	(\$6,	,145,461)		\$0		
Total Positions		0.00		0.00		
Unappropriated Balance Remaining	\$1 ,	294,690	\$1,2	94,690		

Community Colleges Budget Code 16800

General Fund Budget							
	FY 2017-18	FY 2018-19					
Base Budget	<u> </u>						
Requirements	\$1,465,717,504	\$1,465,717,504					
Receipts	\$397,484,160	\$397,484,160					
Net Appropriation	\$1,068,233,344	\$1,068,233,344					
Legislative Changes							
Requirements	\$42,704,716	\$61,218,526					
Receipts	\$175,961	(\$1,015,779)					
Net Appropriation	\$42,528,755	\$62,234,305					
Revised Budget							
Requirements	\$1,508,422,220	\$1,526,936,030					
Receipts	\$397,660,121	\$396,468,381					
Net Appropriation	\$1,110,762,099	\$1,130,467,649					
	General Fund FTE						
Base Budget	198.45	198.45					
Legislative Changes	17.00	17.00					
Revised Budget	215.45	215.45					

Summary of General Fund Appropriations Fiscal Year 2017-18 2017 Legislative Session

Comm	unity Colleges									
Budget Code 16800		Base Budget		Legislative Changes			Revised Budget			
Fund							Net			
Code	Fund Name	Requirements	Receipts	Net Appropriation	Requirements	Receipts	Appropriation	Requirements	Receipts	Net Appropriation
1100	Executive Division	4,295,020	393,211	3,901,809	98,000	-	98,000	4,393,020	393,211	3,999,809
1200	Technology Solutions and Distance Learning	16,239,958	399,237	15,840,721	-	-	-	16,239,958	399,237	15,840,721
1300	Finance and Operations	3,293,213	467,758	2,825,455		-	-	3,293,213	467,758	2,825,455
1400	Academic and Student Services	7,115,243	4,258,348	2,856,895	-	-	-	7,115,243	4,258,348	2,856,895
1620	Curriculum Instruction	710,356,004	339,077,583	371,278,421	-	-	-	710,356,004	339,077,583	371,278,421
1621	Basic Skill Instruction	68,884,343	16,655,363	52,228,980		-	-	68,884,343	16,655,363	52,228,980
1622	Continuing Education and Workforce Development	107,400,338	15,472,866	91,927,472	(100,000)	-	(100,000)	107,300,338	15,472,866	91,827,472
1623	Equipment and Instructional Resources	53,736,606	1,773,844	51,962,762	-	-	-	53,736,606	1,773,844	51,962,762
1624	Specialized Centers and Programs	11,897,231	1,233,917	10,663,314	940,000	-	940,000	12,837,231	1,233,917	11,603,314
1625	Institutional and Academic Support	517,794,493	933,398	516,861,095		-	-	517,794,493	933,398	516,861,095
1900	Reserves and Transfers	(35,294,945)	16,818,635	(52,113,580)	2,892,055	1,541,740	1,350,315	(32,402,890)	18,360,375	(50,763,265)
Undesi	gnated Items									
N/A	Compensation Increase Reserve	-	-	-	28,138,960	-	28,138,960	28,138,960	-	28,138,960
N/A	State Retirement Contribution	-	-	-	3,400,956	-	3,400,956	3,400,956	-	3,400,956
N/A	State Health Plan Reserve	=	-	-	3,778,079	-	3,778,079	3,778,079	-	3,778,079
N/A	Enrollment Adjustment	-	-	-	3,556,666	(1,365,779)	4,922,445	3,556,666	(1,365,779)	4,922,445
Total		\$1,465,717,504	\$397,484,160	\$1,068,233,344	\$42,704,716	\$175,961	\$42,528,755	\$1,508,422,220	\$397,660,121	\$1,110,762,099

Community Colleges

Summary of General Fund Appropriations Fiscal Year 2018-19 2017 Legislative Session

Comm	unity Colleges									
Budget Code 16800			Base Budget		Legislative Changes			Revised Budget		
Fund							Net			
Code	Fund Name	Requirements	Receipts	Net Appropriation	Requirements	Receipts	Appropriation	Requirements	Receipts	Net Appropriation
1100	Executive Division	4,295,020	393,211	3,901,809	-	-	-	4,295,020	393,211	3,901,809
1200	Technology Solutions and Distance Learning	16,239,958	399,237	15,840,721	-	-	-	16,239,958	399,237	15,840,721
1300	Finance and Operations	3,293,213	467,758	2,825,455	-	-	-	3,293,213	467,758	2,825,455
1400	Academic and Student Services	7,115,243	4,258,348	2,856,895	-	-	-	7,115,243	4,258,348	2,856,895
1620	Curriculum Instruction	710,356,004	339,077,583	371,278,421	-	-	-	710,356,004	339,077,583	371,278,421
1621	Basic Skill Instruction	68,884,343	16,655,363	52,228,980	-	-	-	68,884,343	16,655,363	52,228,980
1622	Continuing Education and Workforce Development	107,400,338	15,472,866	91,927,472	(100,000)	-	(100,000)	107,300,338	15,472,866	91,827,472
1623	Equipment and Instructional Resources	53,736,606	1,773,844	51,962,762	-	-	-	53,736,606	1,773,844	51,962,762
1624	Specialized Centers and Programs	11,897,231	1,233,917	10,663,314	4,640,000	-	4,640,000	16,537,231	1,233,917	15,303,314
1625	Institutional and Academic Support	517,794,493	933,398	516,861,095	-	-	-	517,794,493	933,398	516,861,095
1900	Reserves and Transfers	(35,294,945)	16,818,635	(52,113,580)	1,200,315	350,000	850,315	(34,094,630)	17,168,635	(51,263,265)
Undesi	gnated Items									
N/A	Compensation Increase Reserve	-	-	-	28,138,960	-	28,138,960	28,138,960	-	28,138,960
N/A	State Retirement Contribution	-	-	-	15,776,656	-	15,776,656	15,776,656	-	15,776,656
N/A	State Health Plan Reserve	-	-	-	8,005,929	-	8,005,929	8,005,929	-	8,005,929
N/A	Enrollment Adjustment	-	-	-	3,556,666	(1,365,779)	4,922,445	3,556,666	(1,365,779)	4,922,445
Total		\$1,465,717,504	\$397,484,160	\$1,068,233,344	\$61,218,526	(\$1,015,779)	\$62,234,305	\$1,526,936,030	\$396,468,381	\$1,130,467,649

Community Colleges

Summary of General Fund Total Requirements FTE Fiscal Year 2017-18 2017 Legislative Session

Comm	unity Colleges					
Budge	t Code 16800	Base	<u>Legislative</u>	Revised		
	Fund Name Total Requirements		Net Appropriation Receipts		Total Requirements	
1100	Executive Division	35.45	=	=	35.45	
1200	Technology Solutions and Distance Learning	80.00	-	-	80.00	
1300	Finance and Operations	35.00	-	=	35.00	
1400	Academic and Student Services	48.00	-	=	48.00	
1620	Curriculum Instruction	=	-	=	-	
1621	Basic Skill Instruction	=	-	=	-	
1622	Continuing Education and Workforce Development	=	-	=	-	
1623	Equipment and Instructional Resources	=	-	=	-	
1624	Specialized Centers and Programs	-	-	-	•	
1625	Institutional and Academic Support	=	-	=	-	
1900	Reserves and Transfers	-	12.00	5.00	17.00	
Total F	TE	198.45	12.00	5.00	215.45	

Summary of General Fund Total Requirements FTE Fiscal Year 2018-19 2017 Legislative Session

Comm	unity Colleges				
Budge	t Code 16800	Base	<u>Legislative</u>	Revised	
	Total Fund Name Requirements		Net Appropriation	Receipts	Total Requirements
1100	Executive Division	35.45	-	=	35.45
1200	Technology Solutions and Distance Learning	80.00	-	=	80.00
1300	Finance and Operations	35.00	-	=	35.00
1400	Academic and Student Services	48.00	-	=	48.00
1620	Curriculum Instruction	=	-	=	=
1621	Basic Skill Instruction	=	-	=	=
1622	Continuing Education and Workforce Development	=	-	=	=
1623	Equipment and Instructional Resources	=	-	=	=
1624	Specialized Centers and Programs	=	-	=	=
1625	Institutional and Academic Support	-	-	=	=
1900	Reserves and Transfers	-	12.00	5.00	17.00
Total F	TE	198.45	12.00	5.00	215.45

Community Colleges

GENERAL FUND

Recommended Base Budget	FY 17-18 \$1,068,233,344		FY 18-19 \$1,068,233,344	
Legislative Changes				
A. Reserve for Salaries and Benefits				
39 Compensation Increase Reserve - System Office Fund Code: N/A	\$246,346	R	\$246,346	R
Provides funding for a salary increase equal to the greater of 1.5% of an employee's base salary or \$750. Total revised net appropriations for State and local employee salaries are \$12 billion in FY 2017-18 and \$12.2 billion in FY 2018-19.				
40 Compensation Increase Reserve - Community Colleges Fund Code: N/A	\$17,892,614	R	\$17,892,614	R
Provides funding for a salary increase equal to the greater of 1.5% of an employee's base salary or \$750. Total revised net appropriations for State and local employee salaries are \$12 billion in FY 2017-18 and \$12.2 billion in FY 2018-19				
41 Compensation Increase Reserve - Community Colleges - Salar Adjustments Fund Code: N/A	y \$10,000,000	R	\$10,000,000	R
Provides funding for salary increases to Community College personnel supported by net appropriations. Total revised net appropriations for State and local employee salaries are \$12 billion in FY 2017-18 and \$12.2 billion in FY 2018-19.				
42 State Retirement Contributions - System Office Fund Code: N/A	\$45,921	R	\$213,023	R
Increases the State's contribution for members of the Teachers' and State Employees' Retirement System (TSERS) to fund the actuarially determined contribution and increased retiree medica premiums supported by the General Fund for the 2017-19 fiscal biennium. The revised net General Fund appropriation for TSERS statewide is \$1.7 billion in FY 2017-18 and \$1.8 billion in FY 2018-19, an increase of \$33.5 million for FY 2017-18 and \$169.6 million for FY 2018-19.				

Sena	te Appropriations Committee on Education/Higher Education	FY 17-18		FY 18-19	
43	State Retirement Contributions - Community Colleges Fund Code: N/A	\$3,355,035	R	\$15,563,633	R
	Increases the State's contribution for members of the Teachers' and State Employees' Retirement System (TSERS) to fund the actuarially determined contribution and increased retiree medical premiums supported by the General Fund for the 2017-19 fiscal biennium. The revised net General Fund appropriation for TSERS statewide is \$1.7 billion in FY 2017-18 and \$1.8 billion in FY 2018-19, an increase of \$33.5 million for FY 2017-18 and \$169.6 million for FY 2018-19.				
44	State Health Plan - System Office Fund Code: N/A	\$35,438	R	\$75,094	R
	Provides additional funding to continue health benefit coverage for enrolled active employees supported by the General Fund for the 2017-19 fiscal biennium. The revised net General Fund appropriation for enrolled active employees statewide is \$1.5 billion in FY 2017-18 and FY 2018-19, an increase of \$52.2 million for FY 2017-18 and \$110.7 million for FY 2018-19.				
45	State Health Plan - Community Colleges Fund Code: N/A	\$3,742,641	R	\$7,930,835	R
	Provides additional funding to continue health benefit coverage for enrolled active employees supported by the General Fund for the 2017-19 fiscal biennium. The revised net General Fund appropriation for enrolled active employees statewide is \$1.5 billion in FY 2017-18 and FY 2018-19, an increase of \$52.2 million for FY 2017-18 and \$110.7 million for FY 2018-19.				
B. Te	chnical and Formula Adjustments				
46	Enrollment Growth Adjustment Fund Code: Multiple	\$4,922,445	R	\$4,922,445	R
	Adjusts funds for the biennium based on the increase in community college enrollment.				
	The Community College System total enrollment increased by 803 Full Time Equivalent (FTE) students (0.4%) from the budgeted amount in the FY 2016-17 certified budget.				
47	Bionetwork Grants	(\$100,000)	R	(\$100,000)	R
	Fund Code: 1622				
	Aligns budgeted funds to actual expenditures for Bionetwork Grants. The revised net appropriation for Bionetwork Grants is \$4.2 million in each year of the biennium.				

Senate Appropriations Committee on Education/Higher Education	FY 17-18		FY 18-19	
48 Specialized Centers and Programs Fund Code: 1624	(\$160,000)	R	(\$160,000)	R
Aligns budgeted funds to actual expenditures for certain Specialized Centers and Programs, including: Childcare Grants (\$85,000) Minority Male Mentoring (\$75,000) The revised net appropriation in each year of the biennium for Childcare Grants is \$1.8 million, and for Minority Male Mento is \$735,000.				
C. Other Adjustments				
49 Workforce Training Costs Study Fund Code: 1100	\$98,000	NR		
Provides funds for a study to assess instructional and relate costs for workforce training courses. The revised net appropriation for the Workforce Training Costs Study is \$98, in FY 2017-18 only.				
50 NC Works Career Coaches Fund Code: 1624	\$1,100,000	R	\$1,800,000	R
Provides additional funds for the NC Works Career Coaches program, which places career coaches employed by local community colleges with partnering high schools. The revise appropriation for NC Works Career Coaches is \$2.1 million is 2017-18 and \$2.8 million in FY 2018-19.	ed net			
51 Start-Up Fund for High-Cost Workforce Programs Fund Code: 1624			\$3,000,000	R
Provides funds to assist colleges with start-up costs for certa workforce training programs. The revised net appropriation f start-up fund is \$0 in FY 2017-18 and \$3 million in FY 2018-	or the			
52 Apprenticeship NC Fund Code: 1900	\$850,315 \$500,000	R NR	\$850,315	R
Provides funding to establish the budget for the transfer of the Apprenticeship NC program from the Department of Comme to the NC Community College System as a Type I transfer a G.S. 143A-6, which also includes \$350,000 in federal Workf Innovation and Opportunity Act receipts and \$1.2 million in additional nonrecurring federal grant receipts. An additional \$500,000 is provided in FY 2017-18 to support the program. revised net appropriation for Apprenticeship NC is \$1.5 million FY 2017-18 and \$850,315 in FY 2018-19.	erce s per orce The		12.00	

FY 2017-18 and \$850,315 in FY 2018-19.

Senate Appropriations Committee on Education/Higher Education	FY 17-18	FY 18-19
Total Legislative Changes	\$41,930,755 R	\$62,234,305 R
	\$598,000 NR	
Total Position Changes	12.00	12.00
Revised Budget	\$1,110,762,099	\$1,130,467,649

UNC System Multiple Budget Codes

	General Fund Budget	
	FY 2017-18	FY 2018-19
Base Budget		
Requirements	\$4,654,716,690	\$4,704,722,949
Receipts	\$1,853,120,342	\$1,853,120,342
Net Appropriation	\$2,801,596,348	\$2,851,602,607
Legislative Changes		
Requirements	\$84,553,083	\$105,536,544
Receipts	\$450,000	\$6,000,000
Net Appropriation	\$84,103,083	\$99,536,544
Revised Budget		
Requirements	\$4,739,269,773	\$4,810,259,493
Receipts	\$1,853,570,342	\$1,859,120,342
Net Appropriation	\$2,885,699,431	\$2,951,139,151
	General Fund FTE	
Base Budget	35,141.07	35,141.07
Legislative Changes	0.00	0.00
Revised Budget	35,141.07	35,141.07

UNC System

Summary of General Fund Appropriations Fiscal Year 2017-18 2017 Legislative Session

UNC S	vstem									
			Base Budget		Le	gislative Change	es_		Revised Budget	
Bdgt	Budget Code Name	Requirements	Receipts	Net Appropriation	Requirements	Receipts	Net Appropriation	Requirements	Receipts	Net Appropriation
	UNC-Board of Governors	42.219.268	46.899	42.172.369	Requirements	Receipts	Appropriation	42.219.268	46.899	42.172.369
	UNC-Board of Governors - Institutional	40,443,966	40,033	40,443,966	6,601,695		6,601,695	47,045,661	40,033	47,045,661
	UNC-BOG-Related Educational Programs	156,500,476	48,031,975	108,468,501	2,250,000	450.000	1,800,000	158,750,476	48,481,975	110,268,501
	Aid to Private Colleges	154,719,754	40,031,973	154,719,754	450.000	430,000	450,000	155,169,754	40,401,973	155,169,754
	UNC-Chapel Hill	604,235,515	351,926,396	252,309,119	(4,000,000)		(4,000,000)	600,235,515	351,926,396	248,309,119
	UNC-Chapel Hill - Health Affairs	302,961,243	116,296,211	186,665,032	3,000,000		3,000,000	305,961,243	116,296,211	189,665,032
	UNC-Chapel Hill - Area Health Education Center	48,783,693	110,230,211	48.783.693	8,000,000		8,000,000	56,783,693	110,230,211	56,783,693
	North Carolina State University - Academic	785,685,015	378,036,965	407,648,050	2,000,000		2,000,000	787,685,015	378,036,965	409,648,050
	NC State University - Agricultural Research	67.294.843	14.657.938	52.636.905	2,000,000		2,000,000	67.294.843	14.657.938	52.636.905
	NC State University - Agricultural Research NC State University - Cooperative Extension Service	54.481.275	16.086.044	38.395.231	3.500.000		3.500.000	57.981.275	16.086.044	41.895.231
	UNC-Greensboro	246,798,025	96,641,251	150,156,774	3,500,000	-	3,500,000	246,798,025	96,641,251	150,156,774
	UNC-Charlotte	381,565,121	155,188,429	226,376,692	-		-	381,565,121	155,188,429	226.376.692
	UNC-Asheville	61,445,467	22.694.842	38,750,625	-	-	-	61,445,467	22,694,842	38,750,625
	UNC-Wilmington	215,405,263	95,077,317	120,327,946	-	-	-	215,405,263	95.077.317	120,327,946
	East Carolina University - Academic	396,021,538	181,422,729	214,598,809	-		-	396,021,538	181,422,729	214,598,809
	East Carolina University - Academic East Carolina University - Health Affairs	81,286,581	11.075.640	70,210,941	4,162,857	-	4,162,857	85.449.438	11,075,640	74,373,798
	NC Agricultural and Technical State University	158,841,628	68,638,146	90,203,482	1,000,000		1,000,000	159,841,628	68,638,146	91,203,482
	Western Carolina University	138.632.012	48.902.551	89.729.461	1,000,000		1,000,000	138.632.012	48.902.551	89.729.461
	Appalachian State University	236,363,067	101,690,074	134,672,993	-		-	236,363,067	101,690,074	134,672,993
	UNC-Pembroke	81,267,711	27,556,162	53,711,549	-	-	-	81,267,711	27,556,162	53,711,549
	Winston-Salem State University	88.656.494	23.938.982	64.717.512	-	-	-	88.656.494	23.938.982	64.717.512
	Elizabeth City State University	35,920,913	6,766,201	29,154,712	2,810,000	<u>-</u>	2,810,000	38,730,913	6,766,201	31,964,712
	Fayetteville State University	74,122,655	22,006,493	52,116,162	2,810,000		2,810,000	74,122,655	22,006,493	52,116,162
	,	, ,	, ,				-	, ,		, ,
	NC Central University NC School of the Arts	132,892,432	49,648,873	83,243,559	-	-	-	132,892,432	49,648,873	83,243,559
	NC School of the Arts NC School of Science and Mathematics	46,056,137	15,631,638	30,424,499 20.958.012	-	-	-	46,056,137	15,631,638	30,424,499 20,958,012
16094	INC School of Science and Mathematics	22,116,598	1,158,586	20,958,012	-	-	-	22,116,598	1,158,586	20,958,012
Undesi	ignated Items									
N/A	Compensation Increase Reserve	-	-	-	43,672,343	-	43,672,343	43,672,343	-	43,672,343
N/A	State Retirement Contribution	-	-	-	4,233,207	-	4,233,207	4,233,207	-	4,233,207
N/A	State Health Plan Reserve	-	-	-	6,872,981	-	6,872,981	6,872,981	=	6,872,981
Total		\$4,654,716,690	\$1,853,120,342	\$2,801,596,348	\$84,553,083	\$450,000	\$84,103,083	\$4,739,269,773	\$1,853,570,342	\$2,885,699,431

UNC System

Summary of General Fund Appropriations Fiscal Year 2018-19 2017 Legislative Session

UNC S	vstem									
	, 5.5.11		Base Budget		<u>Le</u>	gislative Change	es_		Revised Budget	
Bdgt	Budget Code Name	Requirements	Receipts	Net Appropriation	Requirements	Receipts	Net Appropriation	Requirements	Receipts	Net Appropriation
	UNC-Board of Governors	42.219.268	46.899	42.172.369	Requirements	Receipts	Appropriation	42.219.268	46.899	42.172.369
	UNC-Board of Governors - Institutional	80,443,966	40,033	80,443,966	(7,802,075)		(7,802,075)	72,641,891	40,033	72,641,891
	UNC-BOG-Related Educational Programs	156,500,476	48,031,975	108,468,501	8,300,000	6.000.000	2,300,000	164,800,476	54,031,975	110,768,501
	Aid to Private Colleges	164,719,754	40,031,973	164,719,754	1,000,000	0,000,000	1,000,000	165,719,754	34,031,973	165,719,754
	UNC-Chapel Hill	604,235,515	351,926,396	252,309,119	(4,000,000)		(4,000,000)	600,235,515	351,926,396	248,309,119
	UNC-Chapel Hill - Health Affairs	302,961,243	116,296,211	186,665,032	3,000,000		3,000,000	305,961,243	116,296,211	189,665,032
	UNC-Chapel Hill - Area Health Education Center	48,783,693	110,230,211	48,783,693	13,400,000		13,400,000	62,183,693	110,230,211	62,183,693
	North Carolina State University - Academic	785,685,015	378,036,965	407,648,050	13,400,000		13,400,000	785,685,015	378,036,965	407,648,050
	NC State University - Agricultural Research	67.294.843	14.657.938	52.636.905	-		-	67.294.843	14.657.938	52.636.905
	NC State University - Agricultural Research NC State University - Cooperative Extension Service	54.481.275	16.086.044	38.395.231	3.500.000		3.500.000	57.981.275	16.086.044	41.895.231
	UNC-Greensboro	246,798,025	96,641,251	150,156,774	3,500,000	-	3,500,000	246,798,025	96,641,251	150,156,774
	UNC-Charlotte	381,565,121	155,188,429	226,376,692	-		-	381,565,121	155,188,429	226.376.692
	UNC-Asheville	61,445,467	22.694.842	38,750,625	-	-	-	61,445,467	22,694,842	38,750,625
	UNC-Wilmington	215,405,263	95,077,317	120,327,946	-	-	-	215,405,263	95.077.317	120,327,946
	East Carolina University - Academic	396,021,538	181,422,729	214,598,809	-		-	396,021,538	181,422,729	214,598,809
	East Carolina University - Academic East Carolina University - Health Affairs	81,286,581	11.075.640	70,210,941	4,803,804	-	4,803,804	86.090.385	11,075,640	75.014.745
	NC Agricultural and Technical State University	158,841,628	68,638,146	90,203,482	1,000,000		1,000,000	159,841,628	68,638,146	91,203,482
	Western Carolina University	138.633.192	48.902.551	89.730.641	1,000,000		1,000,000	138.633.192	48.902.551	89.730.641
	Appalachian State University	236,363,067	101,690,074	134,672,993	-		-	236,363,067	101,690,074	134,672,993
	UNC-Pembroke	81,271,590	27,556,162	53,715,428	-	-	-	81,271,590	27,556,162	53,715,428
	Winston-Salem State University	88,656,494	23,938,982	64.717.512	-		-	88.656.494	23,938,982	64.717.512
	Elizabeth City State University	, ,	-,,	29,154,712	2 000 000	-	2 000 000	,, -	6,766,201	- , ,-
		35,920,913 74,122,655	6,766,201 22,006,493	52,116,162	2,000,000	-	2,000,000	37,920,913 74,122,655	22,006,493	31,154,712 52,116,162
	Fayetteville State University	, ,	, ,		-	-	-			, ,
	NC Central University	132,892,432	49,648,873	83,243,559	-	-	-	132,892,432	49,648,873	83,243,559
	NC School of the Arts	46,056,137	15,631,638	30,424,499	-	-	-	46,056,137	15,631,638	30,424,499
16094	NC School of Science and Mathematics	22,117,798	1,158,586	20,959,212	-	-	-	22,117,798	1,158,586	20,959,212
Undesi	ignated Items									
N/A	Compensation Increase Reserve	-	-	-	43,950,722	-	43,950,722	43,950,722	-	43,950,722
N/A	State Retirement Contribution	-	-	-	21,819,919	-	21,819,919	21,819,919	-	21,819,919
N/A	State Health Plan Reserve	-	-	-	14,564,174	-	14,564,174	14,564,174	=	14,564,174
Total		\$4,704,722,949	\$1,853,120,342	\$2,851,602,607	\$105,536,544	\$6,000,000	\$99,536,544	\$4,810,259,493	\$1,859,120,342	\$2,951,139,151

UNC System

Summary of General Fund Total Requirements FTE Fiscal Year 2017-18 2017 Legislative Session

UNC S	vstem				
0.100	,,,,,,,,,,,,,,,,,,,,,,,,,,,,,,,,,,,,,,,	Base	Legislative	<u>Changes</u>	Revised
Bdgt Code	Budget Code Name	Total Requirements	Net Appropriation	Receipts	Total Requirements
16010	UNC-Board of Governors	278.00	-	-	278.00
16011	UNC-Board of Governors - Institutional	-	-	-	-
16012	UNC-BOG-Related Educational Programs	-	-	-	-
16015	Aid to Private Colleges	-	-	-	-
16020	UNC-Chapel Hill	4,221.56	-	-	4,221.56
16021	UNC-Chapel Hill - Health Affairs	1,948.73	-	-	1,948.73
16022	UNC-Chapel Hill - Area Health Education Center	77.90	-	-	77.90
16030	North Carolina State University - Academic	5,980.37	-	-	5,980.37
16031	NC State University - Agricultural Research	733.05	-	-	733.05
16032	NC State University - Cooperative Extension Service	673.99	-	-	673.99
16040	UNC-Greensboro	2,132.16	-	-	2,132.16
16050	UNC-Charlotte	3,185.89	-	-	3,185.89
16055	UNC-Asheville	604.14	-	-	604.14
16060	UNC-Wilmington	1,940.64	-	-	1,940.64
16065	East Carolina University - Academic	3,230.95	-	-	3,230.95
16066	East Carolina University - Health Affairs	555.79	-	-	555.79
16070	NC Agricultural and Technical State University	1,584.14	-	-	1,584.14
	Western Carolina University	1,265.81	-	-	1,265.81
16080	Appalachian State University	2,184.52	-	-	2,184.52
16082	UNC-Pembroke	736.29	-	-	736.29
16084	Winston-Salem State University	882.93	-	-	882.93
16086	Elizabeth City State University	330.16	-	-	330.16
16088	Fayetteville State University	743.26	-	-	743.26
	NC Central University	1,183.16	-	-	1,183.16
16092	NC School of the Arts	443.29	-	-	443.29
16094	NC School of Science and Mathematics	224.35	-	-	224.35
Total F	TE	35,141.07	-	-	35,141.07

UNC System Page F 29

Summary of General Fund Total Requirements FTE Fiscal Year 2018-19 2017 Legislative Session

11110 0					
UNC S	ystem	Base	Legislative	Changes	Revised
Bdgt	Budget Code Name	Total Requirements	Net Appropriation	Receipts	Total Requirements
	UNC-Board of Governors	278.00	Appropriation	- Teccipis	278.00
	UNC-Board of Governors - Institutional	270.00	-		270.00
	UNC-BOG-Related Educational Programs	-	-	<u>-</u>	-
		-	-	<u>-</u>	-
	Aid to Private Colleges	4 224 56			4 224 56
	UNC-Chapel Hill	4,221.56	-	-	4,221.56
	UNC-Chapel Hill - Health Affairs	1,948.73	-	-	1,948.73
	UNC-Chapel Hill - Area Health Education Center	77.90	-	-	77.90
	North Carolina State University - Academic	5,980.37	-	-	5,980.37
	NC State University - Agricultural Research	733.05	-	-	733.05
	NC State University - Cooperative Extension Service	673.99	-	-	673.99
16040	UNC-Greensboro	2,132.16	-	-	2,132.16
16050	UNC-Charlotte	3,185.89	-	-	3,185.89
16055	UNC-Asheville	604.14	-	-	604.14
16060	UNC-Wilmington	1,940.64	-	-	1,940.64
16065	East Carolina University - Academic	3,230.95	-	-	3,230.95
16066	East Carolina University - Health Affairs	555.79	-	-	555.79
16070	NC Agricultural and Technical State University	1,584.14	-	-	1,584.14
	Western Carolina University	1,265.81	-	-	1,265.81
	Appalachian State University	2,184.52	-	-	2,184.52
	UNC-Pembroke	736.29	-	_	736.29
16084	Winston-Salem State University	882.93	_	_	882.93
	Elizabeth City State University	330.16	-	-	330.16
	Fayetteville State University	743.26	-	_	743.26
	NC Central University	1,183.16	_	_	1,183.16
	NC School of the Arts	443.29	_	-	443.29
	NC School of Science and Mathematics	224.35	-	-	224.35
Total F	TE	35,141.07	-		35,141.07

UNC System Page F 30

UNC	System
------------	--------

GENERAL	FUND
---------	------

Recommended Base Budget	FY 17-18 \$2,801,596,348		FY 18-19 \$2,851,602,607	r
Legislative Changes				
A. Reserve for Salaries and Benefits				
53 Compensation Increase Reserve Budget Code: N/A	\$43,480,231	R	\$43,480,231	R
Provides funding for a salary increase equal to the greater of 1.5% of an employee's base salary or \$750. Total revised net appropriations for State and local employee salaries are \$12 billion in FY 2017-18 and \$12.2 billion in FY 2018-19.				
54 Compensation Increase Reserve - State Agency Teachers/School Based Administrators Budget Code: N/A	\$192,112	R	\$470,491	R
Provides funding for salary increases provided to educators paid in accordance with the teacher salary schedule. Total revised net appropriations for State and local employee salaries are \$12 billion in FY 2017-18 and \$12.2 billion in FY 2018-19.				
55 State Retirement Contributions - TSERS Members Budget Code: N/A	\$4,114,339	R	\$19,085,963	R
Increases the State's contribution for members of the Teachers' and State Employees' Retirement System (TSERS) to fund the actuarially determined contribution and increased retiree medical premiums supported by the General Fund for the 2017-19 fiscal biennium. The revised net General Fund appropriation for TSERS statewide is \$1.7 billion in FY 2017-18 and \$1.8 billion in FY 2018-19, an increase of \$33.5 million for FY 2017-18 and \$169.6 million for FY 2018-19.				
56 State Retirement Contributions - ORP Members Budget Code: N/A	\$118,868	R	\$2,733,956	R
Increases the State's contribution for members of the Optional Retirement Program (ORP) to fund the actuarially determined contribution and increased retiree medical premiums supported by the General Fund for the 2017-19 fiscal biennium. The revised net General Fund appropriation for ORP statewide is \$154.7 million in FY 2017-18 and \$157.6 million in FY 2018-19.				

Senate Appropriations Committee on Education/Higher Education

FY 17-18

FY 18-19

57 State Health Plan

\$6,

\$6,872,981

R

\$14,564,174

R

Budget Code: N/A

Provides additional funding to continue health benefit coverage for enrolled active employees supported by the General Fund for the 2017-19 fiscal biennium. The revised net General Fund appropriation for enrolled active employees statewide is \$1.5 billion in FY 2017-18 and FY 2018-19, an increase of \$52.2 million for FY 2017-18 and \$110.7 million for FY 2018-19.

Base Budget Adjustment

58 Adjustment to Recommended Base Budget for Opportunity Scholarships

Budget Code: 16015

Increases the recommended base budget figures for the UNC System by \$20 million in FY 2017-18 and \$30 million in FY 2018-19 to account for statutory increases to the Opportunity Scholarship Grant Fund Reserve in accordance with G.S. 115C-562.8(b). The Reserve is used to fund scholarships for the subsequent fiscal year. The revised base budget amount for the Opportunity Scholarship Grant Fund Reserve is \$44.8 million in FY 2017-18 and \$54.8 million in FY 2018-19. The revised recommended base budget for the UNC System is \$2.8 billion in FY 2017-18 and \$2.9 billion in FY 2018-19 as shown in the figures above.

C. Other Adjustments

59 Management Flexibility Reduction

Budget Code: 16011

Mandates a management flexibility reduction for the UNC operating budget. The UNC Board of Governors shall not allocate this reduction on an across-the-board basis to constituent institutions. A related provision details the manner in which the management flexibility reduction is to be allocated. The revised net appropriation for the UNC system is \$2.8 billion in FY 2017-18 and \$2.9 billion in FY 2018-19.

(\$1,856,805) R (\$3,356,805) R (\$16,678,770) NR

Senate Appropriations Committee on Education/Higher Education	FY 17-18		FY 18-19	
60 Data Analytics Budget Code: 16011	\$750,000 \$8,200,000	R NR	\$1,500,000 \$15,825,000	R NR
Provides funds for a variety of data collection, modernization and integration projects. This will include, but is not limited to: post-graduate outcomes, uniform and integrated data collection across all campuses, and Enterprise Resource Planning (ERP) modernization that will enable better financial management of UNC through cost per unit analysis, predictive modeling, and more timely access to actionable information. The revised net appropriation for data analytics is \$9 million in FY 2017-18 and \$17.3 million in FY 2018-19.				
61 Centers and Institutes Budget Code: 16011	(\$8,800,000)	R	(\$8,800,000)	R
Reduces funding for centers and institutes system-wide by \$8.8 million. The revised net appropriation, based on the Board of Governors' report on centers and institutes in 2014, is approximately \$70 million. To the extent that centers or institutes have been added or eliminated since that time, the revised net appropriation may change.				
62 UNC Teacher and Principal Preparation Program Lab Schools Budget Code: 16011	\$930,000 \$1,000,000	R NR	\$930,000	R
Provides funding for administrative and technical assistance related to the UNC Teacher and Principal Preparation Laboratory School Program. These funds are for both start-up assistance as well as recurring administrative support. The revised net appropriation for UNC Laboratory Schools is \$1.9 million in FY 2017-18 and \$930,000 in FY 2018-19.				
63 New Teacher Support Program Budget Code: 16011	\$1,000,000	R	\$1,000,000	R
Provides additional funding to the North Carolina New Teacher Support Program, a program to support new teachers across the State through training and one-on-one coaching. The revised net appropriation for this program is \$2.2 million in each year of the biennium.				

Sena	te Appropriations Committee on Education/Higher Education	FY 17-18	Ī	FY 18-19	
64	Future Teachers of North Carolina Budget Code: 16011	\$278,500	R	\$278,500	R
	Provides funding to establish the Future Teachers of North Carolina (FTNC) program for the purpose of developing curricula and providing professional development for high school teachers who will teach courses that encourage high-achieving high school students to consider teaching as a profession. The revised net appropriation for the FTNC program is \$278,500 in each year of the biennium.				
65	Summer Ventures Program Budget Code: 16011			\$200,000	R
	Provides funding for the Summer Ventures program. This four-week residential program, designed for students who are interested in science, technology, engineering and mathematics (STEM) fields, is administered by the North Carolina School of Science and Math. It is provided at no cost to the participants. The revised net appropriation for this program is \$200,000 in FY 2018-19.				
66	Legislative School for Leadership and Public Service Budget Code: 16011			\$600,000	R
	Establishes the Legislative School for Leadership and Public Service. This summer residential program provides academically gifted students with an intensive course of study in leadership and public policy that includes an emphasis on public service. The revised net appropriation for this program is \$600,000 in FY 2018-19.				
67	Food Processing Innovation Center Budget Code: 16011	\$700,000 \$4,400,000	R NR	\$700,000	R
	Provides funds for the Food Processing Innovation Center, to be housed at the NC Research Campus. Nonrecurring funds are provided to equip the Center. Recurring funding will be used for lease payments for the space to be renovated by the NC Research Campus and the City of Kannapolis, and for personnel costs to be augmented by additional staffing supported by the NCSU College of Agriculture and Life Sciences and the NC Department of Agriculture.				
68	UNC-Chapel Hill Law School Budget Code: 16020	(\$4,000,000)	R	(\$4,000,000)	R
	Reduces funding to UNC-Chapel Hill's School of Law by \$4,000,000, a 30% reduction. The revised net appropriation for the UNC-Chapel Hill law school is \$9.2 million in each year of the biennium.				

Senate Appropriations Committee on Education/Higher Education	FY 17-18		FY 18-19	
69 UNC School of Medicine Budget Code: 16021	\$3,000,000	R	\$3,000,000	R
Provides funding to increase the number of available medical student slots at the UNC School of Medicine. This additional support will fund approximately 15 new slots. The revised net appropriation for UNC Chapel Hill Health Affairs is \$189.7 million in each year of the biennium.				
70 Western School of Medicine - Asheville Budget Code: 16022	\$8,000,000	R	\$13,400,000	R
Provides additional funds for the UNC School of Medicine's Asheville Campus, a joint program between the UNC School of Medicine, other UNC system universities, and the Mountain Area Health Education Center. Funding will support administration, faculty, and related programs for this multi-disciplinary effort. In FY 2016-17, \$3.0 million in recurring funding was provided for this purpose. The revised net appropriation is \$11.0 million for FY 2017-18 and \$16.4 million for FY 2018-19.				
71 NCSU Innovation in Manufacturing Biopharmaceuticals Budget Code: 16030	\$2,000,000	NR		
Provides funds for North Carolina State University's (NCSU) participation in a collaborative effort to accelerate the development of innovative manufacturing processes for biopharmaceutical products. Funds will support the Biomanufacturing Training and Education Center at NCSU and serve as matching funds for a federal grant from the National Institute of Standards and Technology. The revised net appropriation for this initiative is \$2 million in FY 2017-18 only.				
72 NCSU Cooperative Extension Budget Code: 16032	\$3,500,000	R	\$3,500,000	R

Provides additional funds for the NCSU Cooperative Extension for faculty and employee retention and recruitment. The revised net appropriation for the Cooperative Extension is \$43 million in both years of the biennium.

Senate Appropriations Committee on Education/Higher Education	FY 17-18		FY 18-19	
73 Graduate Medical Education Expansion Budget Code: 16066	\$162,857	R	\$803,804	R
Provides funds for the planning and initial implementation of new residency programs at Vidant Duplin Hospital, Halifax Regional Medical Center, Carolina East, and Vidant Ahoskie Hospital. The new residency positions are intended to help expand medical services and increase the number of health-care providers in rural and under-served areas. The revised net appropriation for East Carolina University Health Affairs for all items is \$74.4 million in FY 2017-18 and \$75 million in FY 2018-19.				
74 East Carolina University: Medical School Sustainability Funds Budget Code: 16066	\$4,000,000	R	\$4,000,000	R
Provides funds to stabilize the Brody School of Medicine at East Carolina University. The revised net appropriation for East Carolina University Health Affairs for all items is \$74.4 million in FY 2017-18 and \$75 million in FY 2018-19.				
75 NC A&T Doctoral Programs Budget Code: 16070	\$1,000,000	R	\$1,000,000	R
Provides funds to support already-established doctoral programs at NC A&T University. These funds will support new faculty and graduate student services for the doctoral programs, including computer science, various engineering fields, energy and environmental systems, education, and rehabilitation counseling.				
76 Elizabeth City State University Stabilization Funds Budget Code: 16086	\$2,810,000	NR	\$2,000,000	NR
Provides funds to Elizabeth City State University to stabilize enrollment. Funds will be used to hire temporary faculty to anchor core programs, provide start-up funds for an aviation science program, and support student success initiatives. The revised net appropriation for Elizabeth City State University is \$32 million in FY 2017-18 and \$31.1 million in FY 2018-19.				

FY 17-18

FY 18-19

D. Financial Aid

77 Teaching Fellows

Budget Code: 16012

Provides funds to establish a competitive forgivable loan program for students interested in entering teaching in science, technology, engineering and mathematics (STEM) or special education licensure areas. Students may receive up to \$8,250 per year for tuition, fees, and the cost of books. These loans may be forgiven upon completion of a term of service at a North Carolina elementary or high school. Funds are also provided to the North Carolina State Educational Assistance Authority to administer the program. This program is supported by a transfer from the NC Education Endowment Fund of \$450,000 in FY 2017-18 and \$6 million in FY 2018-19. The total requirements for Teaching Fellows are \$6 million annually.

78 Personal Education Savings Accounts

Budget Code: 16015

Provides funds to establish the North Carolina Personal Education Savings Account Program. The program will create scholarship grants for eligible children with disabilities which may be used for qualifying educational expenses including nonpublic school tuition. Funds provided during the first year of the biennium will be used to establish the program, and funds provided in the second year of the biennium will be used for awards, with up to \$250,000 available for administration. The revised net appropriation for personal education savings accounts is \$450,000 in FY 2017-18 and \$1 million in FY 2018-19.

79 NC State Education Assistance Authority (SEAA) Software

Budget Code: 16011

Provides funds for SEAA to purchase software to support administration of the Opportunity Scholarship and Special Education Scholarship grants programs. Funds will also support staff training, customization, and data conversion related to the new software. The revised net appropriation for SEAA software is \$1.8 million in FY 2017-18 and \$800,000 in FY 2018-19.

\$450,000 R \$1,000,000

R

\$1,800,000 NR \$800,000 NR

Senate Appropriations Committee on Education/Higher Education

FY 17-18

FY 18-19

\$1,500,000

R

80 Cheatham-White Scholarships

Budget Code: 16012

Provides funds for the Cheatham-White Scholarship program, which was established in the 2016 budget. These scholarships, at North Carolina Central University (NCCU) and North Carolina Agricultural and Technical State University (NCA&T), will fund up to 20 scholarships at each university beginning in the Fall 2018 semester. NCCU and NCA&T will be required to match the General Fund appropriation. The revised net appropriation for the Cheatham-White Scholarships is \$1.5 million.

Total Legislative Changes	\$63,893,083 R	\$97,590,314 R
Total Logiciative Changes	\$20,210,000 NR	\$1,946,230 NR
Total Position Changes		
Revised Budget	\$2,885,699,431	\$2,951,139,151

Health and Human Services Section G



Central Management Budget Code 14410

	General Fund Budget									
	FY 2017-18	FY 2018-19								
Base Budget										
Requirements	\$179,580,970	\$179,580,970								
Receipts	\$82,249,138	\$82,249,138								
Net Appropriation	\$97,331,832	\$97,331,832								
Legislative Changes										
Requirements	\$170,526,229	\$148,738,787								
Receipts	\$143,603,482	\$107,630,697								
Net Appropriation	\$26,922,747	\$41,108,090								
Revised Budget										
Requirements	\$350,107,199	\$328,319,757								
Receipts	\$225,852,620	\$189,879,835								
Net Appropriation	\$124,254,579	\$138,439,922								
	Conoral Fund FTF									
	General Fund FTE									
Base Budget	838.75	838.75								
Legislative Changes	45.00	67.00								
Revised Budget	883.75	905.75								

Summary of General Fund Appropriations Fiscal Year 2017-18 2017 Legislative Session

Centra	l Management									
Budge	t Code 14410		Base Budget		Legislative Changes				Revised Budget	
Fund				Net			Net			Net
	Fund Name	Requirements	Receipts	Appropriation	Requirements	Receipts	Appropriation	Requirements	Receipts	Appropriation
1119	Service Support-Administration	6,599,806	1,935,309	4,664,497	-	•	-	6,599,806	1,935,309	4,664,497
1120	Service Support-Central Management	18,048,520	3,809,658	14,238,862	-	-	-	18,048,520	3,809,658	14,238,862
1121	Service Support-Controllers Office	18,492,367	8,658,261	9,834,106	-	-	-	18,492,367	8,658,261	9,834,106
1122	DIRM-Information Services	70,720,533	46,822,184	23,898,349	14,774,097	10,949,225	3,824,872	85,494,630	57,771,409	27,723,221
1123	DIRM-Planning and Development	68,715	10,664	58,051	-	-	-	68,715	10,664	58,051
	NC Council on Developmental Disabilities	3,128,076	3,049,889	78,187	•	-	-	3,128,076	3,049,889	78,187
	Central Regional Maintenance - Dix	10,668,063	2,737,511	7,930,552	•	-	-	10,668,063	2,737,511	7,930,552
	Office of Program Evaluation, Reporting & Accountabili	539,301	85,007	454,294	-	-		539,301	85,007	454,294
	Rural Health Services Administration	918,482	192,209	726,273	-			918,482	192,209	726,273
	Rural Hospital - Assistance			-	-	-	-	-	-	-
	Rural Health Capacity Building	4,397,953	2,795,734	1,602,219	-	-	-	4,397,953	2,795,734	1,602,219
	Telemedicine	2,013,137	13,078	2,000,059	-	-	-	2,013,137	13,078	2,000,059
	Rural Health Infrastructure	13,376,790	2,035,211	11,341,579	7,500,000		7,500,000	20,876,790	2,035,211	18,841,579
	Prescription Assistance	200,000	-	200,000	-	-	-	200,000	-	200,000
	Low Income Drug and Medical Assistance	6,092,669	4,142,971	1,949,698	200,000		200,000	6,292,669	4,142,971	2,149,698
1910	Reserves and Transfers	22,207,606	3,852,500	18,355,106	152,448,257	138,033,254	14,415,003	174,655,863	141,885,754	32,770,109
1991	Indirect Cost - Reserve	394,330	394,330	-	-	-	-	394,330	394,330	-
1992	Prior Year - Earned Revenue	1,714,622	1,714,622	-	-	-	-	1,714,622	1,714,622	-
Divisio	n-wide Items									
N/A	TANF			-	(1,865,799)	(1,865,799)	-	(1,865,799)	(1,865,799)	-
N/A	SSBG				236,278	236,278	-	236,278	236,278	-
N/A	LIHEAP				(3,381,159)	(3,381,159)	-	(3,381,159)	(3,381,159)	-
N/A	CCDF				(368,317)	(368,317)	-	(368,317)	(368,317)	-
Undes	gnated Items			-						
N/A	Compensation Increase Reserve			-	733,360	N/A	733,360	733,360	N/A	733,360
N/A	State Retirement Contributions			-	131,068	N/A	131,068	131,068	N/A	131,068
N/A	State Health Plan Reserve	-	-	-	118,444	N/A	118,444	118,444	N/A	118,444
Total		\$179,580,970	\$82,249,138	\$97,331,832	\$170,526,229	\$143,603,482	\$26,922,747	\$350,107,199	\$225,852,620	\$124,254,579

Health and Human Services

Summary of General Fund Appropriations Fiscal Year 2018-19 2017 Legislative Session

Centra	I Management										
	t Code 14410		Base Budge	<u>et</u>	Legislative Changes				Revised Budget		
Fund							Net			Net	
	Fund Name	Requirements	Receipts	Net Appropriation	Requirements	Receipts	Appropriation	Requirements	Receipts	Appropriation	
	Service Support-Administration	6,599,806	1,935,309	4,664,497	-	-	-	6,599,806	1,935,309	4,664,497	
	Service Support-Central Management	18,048,520	3,809,658	14,238,862	-	-	-	18,048,520	3,809,658	14,238,862	
	Service Support-Controllers Office	18,492,367	8,658,261	9,834,106	-	-	-	18,492,367	8,658,261	9,834,106	
	DIRM-Information Services	70,720,533	46,822,184	23,898,349	25,160,604	15,511,057	9,649,547	95,881,137	62,333,241	33,547,896	
	DIRM-Planning and Development	68,715	10,664	58,051	-	-	-	68,715	10,664	58,051	
	NC Council on Developmental Disabilities	3,128,076	3,049,889	78,187	-	-	-	3,128,076	3,049,889	78,187	
	Central Regional Maintenance - Dix	10,668,063	2,737,511	7,930,552	•	-	-	10,668,063	2,737,511	7,930,552	
	Office of Program Evaluation, Reporting &Accountabil	539,301	85,007	454,294	•	-		539,301	85,007	454,294	
	Rural Health Services Administration	918,482	192,209	726,273	•	-		918,482	192,209	726,273	
	Rural Hospital - Assistance			-	•	-	-	-		-	
	Rural Health Capacity Building	4,397,953	2,795,734	1,602,219	•	-	-	4,397,953	2,795,734	1,602,219	
	Telemedicine	2,013,137	13,078	2,000,059	7.500.000	-	-	2,013,137	13,078	2,000,059	
	Rural Health Infrastructure	13,376,790	2,035,211	11,341,579	7,500,000	-	7,500,000	20,876,790	2,035,211	18,841,579	
	Prescription Assistance	200,000	-	200,000		-	-	200,000	-	200,000	
	Low Income Drug and Medical Assistance	6,092,669	4,142,971	1,949,698	200,000	-	200,000	6,292,669	4,142,971	2,149,698	
	Reserves and Transfers	22,207,606	3,852,500	18,355,106	119,374,028	97,207,844	22,166,184	141,581,634	101,060,344	40,521,290	
1991	Indirect Cost - Reserve	394,330	394,330	-	-	-	-	394,330	394,330	-	
1992	Prior Year - Earned Revenue	1,714,622	1,714,622	-	-	-	-	1,714,622	1,714,622	-	
Divisio	n-wide Items										
N/A	TANF			-	(1,865,799)	(1,865,799)	-	(1,865,799)	(1,865,799)	-	
N/A	SSBG				236,278	236,278	-	236,278	236,278	-	
N/A	LIHEAP				(3,381,159)	(3,381,159)	-	(3,381,159)	(3,381,159)	-	
N/A	CCDF				(77,524)	(77,524)	-	(77,524)	(77,524)	-	
Undesi	gnated Items			-							
N/A	Compensation Increase Reserve			-	733,360	N/A	733,360	733,360	N/A	733,360	
N/A	State Retirement Contributions			-	608,011	N/A	608,011	608,011	N/A	608,011	
N/A	State Health Plan Reserve	-	-	-	250,988	N/A	250,988	250,988	N/A	250,988	
Total		\$179,580,970	\$82,249,138	\$97,331,832	\$148,738,787	\$107,630,697	\$41,108,090	\$328,319,757	\$189,879,835	\$138,439,922	

Health and Human Services

Summary of General Fund Total Requirement FTE Fiscal Year 2017-18 2017 Legislative Session

Centra	I Management				
Budge	t Code 14410	Base	Legislative C	<u>Changes</u>	Revised
Fund		Total	Net	Net	
Code	Fund Name	Requirements	Appropriation	Receipts	Requirements
1119	Service Support-Administration	61.00	-	=	61.00
1120	Service Support-Central Management	109.75	-	-	109.75
1121	Service Support-Controllers Office	217.00	-	-	217.00
1122	DIRM-Information Services	296.00	38.00	-	334.00
1124	NC Council on Developmental Disabilities	10.00	-	-	10.00
1126	Central Regional Maintenance - Dix	99.00	-	-	99.00
1127	Office of Program Evaluation, Reporting &Accoun	3.00		-	3.00
1129	Rural Health Services Administration	9.00		-	9.00
1162	Rural Health Capacity Building	4.00	-	-	4.00
1169	Rural Health Infrastructure	19.00		-	19.00
1373	Services for the Uninsured	3.00	-	-	3.00
1374	Low Income Drug and Medical Assistance	8.00	-	-	8.00
1910	Reserves and Transfers	-	6.00	1.00	7.00
Total F	TE	838.75	44.00	1.00	883.75

Health and Human Services G 4

Summary of General Fund Total Requirement FTE Fiscal Year 2018-19 2017 Legislative Session

Centra	l Management				
Budge	t Code 14410	Base	Legislative C	<u>Changes</u>	Revised
Fund		Total	Net		Total
Code	Fund Name	Requirements	Appropriation	Receipts	Requirements
1119	Service Support-Administration	61.00	-	-	61.00
1120	Service Support-Central Management	109.75	-	-	109.75
1121	Service Support-Controllers Office	217.00	-	-	217.00
1122	DIRM-Information Services	296.00	60.00	-	356.00
1124	NC Council on Developmental Disabilities	10.00	-	-	10.00
1126	Central Regional Maintenance - Dix	99.00	-	-	99.00
1127	Office of Program Evaluation, Reporting &Account	3.00	-	-	3.00
1129	Rural Health Services Administration	9.00	-	-	9.00
1162	Rural Health Capacity Building	4.00	-	-	4.00
1169	Rural Health Infrastructure	19.00	-		19.00
1373	Services for the Uninsured	3.00	-	-	3.00
1374	Low Income Drug and Medical Assistance	8.00	-	-	8.00
1910	Reserves and Transfers	-	6.00	1.00	7.00
Total F	TE	838.75	66.00	1.00	905.75

Health and Human Services G 5

1 1 1/1			•
HABITA	2nd	Human	Services
TICALLI	anu	Human	CILLICES

GENERAL FUND

Recommended Base Budget	FY 17-18 \$97,331,832		FY 18-19 \$97,331,832	-
Legislative Changes				
(1.0) Division of Central Management and Support				
1 Compensation Increase Reserve Fund Code: N/A	\$733,360	R	\$733,360	R
Provides funding for a salary increase equal to the greater of 1.5% of an employee's base salary or \$750. Total revised net appropriations for State and local employee salaries are \$12 billion in FY 2017-18 and \$12.2 billion in FY 2018-19.				
2 State Retirement Contributions Fund Code: N/A	\$131,068	R	\$608,011	R
Increases the State's contribution for members of the Teachers' and State Employees' Retirement System (TSERS) to fund the actuarially determined contribution and increased retiree medical premiums supported by the General Fund for the 2017-19 fiscal biennium. The revised net General Fund appropriation for TSERS statewide is \$1.7 billion in FY 2017-18 and \$1.8 billion in FY 2018-19, an increase of \$33.5 million for FY 2017-18 and \$169.6 million for FY 2018-19.				
3 State Health Plan Fund Code: N/A	\$118,444	R	\$250,988	R
Provides additional funding to continue health benefit coverage for enrolled active employees supported by the General Fund for the 2017-19 fiscal biennium. The revised net General Fund appropriation for enrolled active employees statewide is \$1.5 billion in FY 2017-18 and FY 2018-19, an increase of \$52.2 million for FY 2017-18 and \$110.7 million for FY 2018-19.				
4 Purchased Services Fund Code: 1910	(\$3,200,000)	R	(\$3,200,000)	R
Reduces funding Department wide for purchased administrative services. Reductions shall not be taken from contracts/agreements that provide direct services or the U.S. Department of Justice settlement agreement. The revised net appropriation for Fund 1910 from all actions in this report is \$37.5 million in FY 2017-18 and \$48.2 million in FY 2018-19.				

Senate Appropriations Committee on Health and Human Services	FY 17-18	FY 18-19
5 U.S. DOJ Settlement/Transition to Community Living	\$8,889,875 R	\$17,036,022 R
Fund Code: 1910 Provides funds pursuant to the LLS. Department of Justice	2.00	2.00

Provides funds pursuant to the U.S. Department of Justice settlement agreement to continue to develop and implement housing, support, and other services for people with mental illness. Two positions are provided to support efforts to enroll more individuals into the home and community-based services required under the settlement agreement. The revised net appropriation for Fund 1910 from all actions in this report is \$37.5 million in FY 2017-18 and \$48.2 million in FY 2018-19.

6 NC Medication Assistance Program

Fund Code: 1374 \$200,000 NR \$200,000 N

Provides funds for additional prescription assistance services for indigent and uninsured persons. The revised net appropriation for Fund 1374 is \$2.1 million in each year of the biennium.

7 Community Health Grants

Fund Code: 1169

Increases funding for grants to community health centers, rural health centers, federally qualified health centers, free clinics, and other health services providers in rural and medically underserved communities. The revised net appropriation for community health grants is \$15.0 million in each year of the biennium.

8 DHHS Competitive Block Grant - Big Brothers Big Sisters Fund Code: 1910

Provides \$350,000 from the federal Social Services Block Grant (SSBG) to the DHHS Competitive Block Grant. The additional funding is designated for Big Brothers Big Sisters in each year of the biennium. The revised total SSBG allocation for DHHS Competitive Block Grants from all actions in this report is \$4,508,754 in FY 2017-18 and \$4,476,620 in FY 2018-19.

9 DHHS Competitive Block Grant - TROSA

Fund Code: 1910

Provides \$1.6 million from the federal Substance Abuse Prevention and Treatment Block Grant to the DHHS Competitive Block Grant. The funds are designated for TROSA, a long-term residential substance abuse treatment program. The total competitive block grant funding for TROSA is \$3.2 million in each year of the biennium. R

\$7,500,000

R

\$7,500,000

FY 17-18

FY 18-19

10 DHHS Competitive Block Grant

Fund Code: 1910

Adjusts the budget to reflect additional federal SSBG receipts, \$306,254 in FY 2017-18 and \$274,120 in FY 2018-19, for DHHS competitive block grants. The revised total SSBG allocation for DHHS Competitive Block Grants from all actions in this report is \$4,508,754 in FY 2017-18 and \$4,476,620 in FY 2018-19.

11 Graduate Medical Education - Cape Fear Valley Medical Center

Fund Code: 1910

Eliminates funding provided to establish a residency program at Cape Fear Valley Medical Center. The funds were originally appropriated in anticipation of lost Medicare revenue that would result from the Medical Center's planned reclassification as a rural hospital by the federal Centers for Medicare and Medicaid Services (CMS). However, recent changes in CMS policy will allow Cape Fear Valley Medical Center to regain its urban hospital classification effective October 1, 2017. One-time funding, \$3 million nonrecurring, is provided to offset anticipated revenue losses for the period July 1, 2017 to September 30, 2017.

(\$7,700,000) R (\$7,700,000) S3,000,000 NR

12 NC FAST - Child Welfare and Other Development

Fund Code: 1910

Provides funding for continued system development including implementing the Child Services project, a child welfare case management system, and a Medicaid Self-Service and Enterprise Program Integrity project to address federal requirements and implement new program integrity functionality. Funding will also support the Identity Proofing project to provide electronic identity proofing when applying for certain benefits from NC FAST. Total funding, for NC FAST development projects, inclusive of fund balances, receipts and net General Fund appropriations is \$137.4 million for FY 2017-18 and \$98.6 million for FY 2018-19. The revised net appropriation for NC FAST Child Welfare and other development projects is \$8.9 million in FY 2017-18 and \$11.1 million in FY 2018-19.

\$8,900,000 NR \$11,109,000 NR 4.00 4.00

Senate Appropriations Committee on Health and Human Services	FY 17-18		FY 18-19	
13 NC FAST - Operations and Maintenance Fund Code: 1122	\$1,900,000	R	\$7,700,000	R
Provides funding for the ongoing operation and maintenance of NC FAST including funding for several projects that are moving from the development phase to full implementation including Child Care Subsidy and energy programs, Child Services, and Medicaid Self Services and Enterprise Program Integrity. Funding is also provided for additional help desk and technical support. The revised net appropriation from all actions in this report for Fund 1122, DIRM - Information System Services, is \$27.7 million in FY 2017-18 and \$33.5 million in FY 2018-19.	32.00		54.00	
14 Social Security Number Removal Fund Code: 1910	\$250,000	NR		
Provides funding to modify department information technology systems to improve security and protect against identify theft. The revised net appropriation for the Social Security number removal project is \$250,000 in FY 2017-18 only.	-			

\$422,206

\$302,666

6.00

Provides funding for 6 positions and contract resources to support several FoxPro applications, the Child Support Services program, the HIV Care Continuum Data-to Care database, multiple databases and Medicaid Information Technology Architecture State Self Assessment as required by federal regulations. The revised net appropriation from all actions in this report for Fund 1122, DIRM - Information System Services, is \$27.7 million in FY 2017-18 and \$33.5 million in FY 2018-19.

The newly established positions are as follows:

15 DHHS IT Application Expansion

Fund Code: 1122

3 Business & Technology App Specialist	\$100,000
1 Business & Technology App Specialist	\$94,000
1 Business & Technology App Analyst	\$85,000
1 Business System Analyst	\$85,000

\$422,206

\$327,341

6.00

R

NR

FY 17-18

\$275,128

FY 18-19

16 Receipt-Supported IT Projects

Fund Code: 1910, 1122

Budgets \$3.6 million in federal receipts in FY 2017-18 and \$4.8 million in federal receipts in FY 2018-19 to replace the legacy case management system for employment, and independent living-related services shared by the Divisions of Vocational Rehabilitation Services and the Services for the Blind. Also budgets \$100,922 in FY 2017-18 and \$159,713 in FY 2018-19 from county funding for the North Carolina County Reimbursement Ledger Suite (NC CoReLS) which will assist county departments of social services and Child Support offices to record and electronically submit their forms for federal and state reimbursement. These funds will also support 1 FTE for the NC CoReLS project. The revised net appropriation for the receipt supported IT projects is \$0 in both years of the biennium.

17 Controlled Substances Reporting System (CSRS)

Fund Code: 1122

Provides funding for contractual hours to develop and implement software via existing Government Data Analytics Center public-private partnerships for the performance of advance analytics within the CSRS. The contract services will enhance and automate reports, and enhance the provision of data to entities or persons authorized to receive information. The contract services will also aggregate relevant data sources, and enhance the Department's ability to generate and deploy advanced analytics in order to improve prescribing practices, and to identify unusual prescribing patterns. The revised net appropriation from all actions in this report for Fund 1122, DIRM - Information System Services, is \$27.7 million in FY 2017-18 and \$33.5 million in FY 2018-19.

18 Health Service Regulation Enterprise Solution

Fund Code: 1910

Provides funding for an enterprise solution to replace 7 applications that are no longer supported and to automate the Division of Health Service Regulations licensure and license renewal process. Online license renewal applications will eliminate the majority of manual processes by both the Division of Health Service Regulation the healthcare providers. Additionally timelier licensure information can be provided to NC Tracks. The revised net appropriation for the Health Service Regulation Enterprise solution project is \$275,128 in FY 2017-18 and \$3.9 million in FY 2018-19.

\$1,200,000 R \$1,200,000

R

Health and Human Services

\$627.134

\$3,294,028

FY 17-18

FY 18-19

\$1,000,000

R

19 Health Information Exchange

Fund Code: 1910

Provides funding for the Health Information Exchange (HIE) to upgrade the data exchange technical environment in order to modernize features and functions of the HIE Network and provide ongoing maintenance and operations of the new technical environment. The revised net appropriation for HIE in the DHHS budget is \$4 million in FY 2017-18 and \$1 million in FY 2018-19.

\$1,000,000 R \$3,000,000 NR

20 Temporary Assistance for Needy Families (TANF) Block Grant

Fund Code: N/A

Reduces TANF block grant federal receipts in the amount of \$1,865,799 in each year of the biennium. The revised TANF block grant federal receipts for the Division are \$3 million in FY 2017-18 and \$3.7 million in FY 2018-19.

21 Social Services Block Grant (SSBG)

Fund Code: N/A

Budgets SSBG federal receipts in the amount of \$236,278 in each year of the biennium. The revised SSBG federal receipts for the Division are \$4.9 million in FY 2017-18 and \$4.8 million in FY 2018-19.

22 Low Income Energy Assistance Program (LIEAP)

Fund Code: N/A

Reduces LIEAP federal receipts in the amount of \$3,381,159 in each year of the biennium. The revised LIEAP federal receipts for the Division are \$2.5 million in FY 2017-18 and \$5.2 million in FY 2018-19.

23 Child Care Development Fund (CCDF) Block Grant

Fund Code: N/A

Reduces CCDF block grant federal receipts in the amount of \$368,317 in FY 2017-18 and \$77,524 in FY 2018-19. The revised CCDF block grant federal receipts for the Division are \$3.7 million in FY 2017-18 and \$3.8 million in FY 2018-19.

Total Legislative Changes	\$10,994,953 R	\$26,177,721 R	
	\$15,927,794 NR	\$14,930,369 NR	
Total Position Changes	44.00	66.00	
Revised Budget	\$124,254,579	\$138,439,922	

DHHS-CENTRAL MANAGEMENT-IT PROJECTS		Budget Code: 2	24410	
	FY 2	017-18	FY 20	18-19
Beginning Unreserved Fund Balance	\$29,1	97,034	\$19,80	2,045
Recommended Budget				
Requirements	\$9,7	782,686	\$9,78	32,686
Receipts	\$3	87,697	\$38	37,697
Positions	•	111.00	1:	11.00
Legislative Changes				
Requirements:				
MMIS/Analytics Reprocurement	\$0	R	\$0	R
Provides funding to enhance the NC Tracks system	\$1,427,000	NR	\$2,439,670	NR
and procures a take-over vendor for the Medicaid Management System (MMIS) and the Reporting and Analytics contract. This is a requirement in order to obtain continued Center for Medicare and Medicaid Services (CMS) certification and receive federal match funding.	0.00		0.00	
Subtotal Legislative Changes	\$0	R	\$0	R
	\$1,427,000	NR	\$2,439,670	NR
	0.00		0.00	
Receipts:				
MMIS/Analytics Reprocurement	\$0	R		R
Budgets federal receipts and prior year earned revenue to enhance the NC Tracks system and to procure a take-over vendor for the Medicaid Management System (MMIS) and the Reporting and Analytics contract. This is a requirement in order to obtain continued Center for Medicare and Medicaid Services (CMS) certification and receive federal match funding.	\$1,427,000	NR	\$2,439,670	NR
Subtotal Legislative Changes	\$0	R		R

\$1,427,000 NR

\$2,439,670 NR

Senate Appropriations Committee on Health and Human Services

	FY 2017-18	FY 2018-19
Revised Total Requirements	\$11,209,686	\$12,222,356
Revised Total Receipts	\$1,814,697	
Change in Fund Balance	(\$9,394,989)	
Total Positions	111.00	111.00
Unappropriated Balance Remaining	\$19,802,045	

Division of Aging and Adult Services Budget Code 14411

General Fund Budget							
	FY 2017-18	FY 2018-19					
Base Budget							
Requirements	\$105,801,579	\$105,530,108					
Receipts	\$61,716,284	\$61,444,813					
Net Appropriation	\$44,085,295	\$44,085,295					
Legislative Changes							
Requirements	\$1,889,744	\$1,922,816					
Receipts	\$868,826	\$868,826					
Net Appropriation	\$1,020,918	\$1,053,990					
Revised Budget							
Requirements	\$107,691,323	\$107,452,924					
Receipts	\$62,585,110	\$62,313,639					
Net Appropriation	\$45,106,213	\$45,139,285					
	General Fund FTE						
General Fund FTL							
Base Budget	76.00	76.00					
Legislative Changes	0.00	0.00					
Revised Budget	76.00	76.00					

Summary of General Fund Appropriations Fiscal Year 2017-18 2017 Legislative Session

Divisi	on of Aging and Adult Services									
Budg	et Code 14411		Base Budget		<u>Legislative</u>	e Changes			Revised Budget	
Fund				Net			Net			
Code	Fund Name	Requirements	Receipts	Appropriation	Requirements	Receipts	Appropriation	Requirements	Receipts	Net Appropriation
1110	Service Support	2,750,921	1,691,949	1,058,972	-	-		2,750,921	1,691,949	1,058,972
1160	Professional Development and Capacity Building	218,806	218,806	-	-	-	-	218,806	218,806	-
1167	Emergency Shelter	4,832,533	4,832,533	-	-	-	-	4,832,533	4,832,533	-
1260	Access Outreach - Aging Adults	2,408,731	1,067,544	1,341,187	-	-	-	2,408,731	1,067,544	1,341,187
1270	Quality Improvement - Wellness and Health Promotion	886,460	820,050	66,410	-	-	-	886,460	820,050	66,410
1370	Senior Nutrition/ Fan Programs	10,690,738	10,271,285	419,453	72,093	6,787	65,306	10,762,831	10,278,072	484,759
1410	Case Management and Counseling	80,558	59,277	21,281	-	-	-	80,558	59,277	21,281
1451	Community Based Services and Supports	60,484,024	29,086,506	31,397,518	994,411	90,168	904,243	61,478,435	29,176,674	32,301,761
1452	Alzheimer's and Dementia Support Services Support	5,532,111	3,992,684	1,539,427	-	-	-	5,532,111	3,992,684	1,539,427
1453	At-Risk Case Management	85,362	53,827	31,535	-	-	-	85,362	53,827	31,535
1454	Key Program	6,355,271	69,835	6,285,436	-	-	-	6,355,271	69,835	6,285,436
1480	Senior Community Services Employment Services	2,446,561	2,438,961	7,600	-	-	-	2,446,561	2,438,961	7,600
1510	Adult Protective Services and Guardianship	4,574,209	4,053,560	520,649	771,871	771,871	-	5,346,080	4,825,431	520,649
1550	Long Term Care - Ombudsman Services	3,710,949	2,624,920	1,086,029	-	-	-	3,710,949	2,624,920	1,086,029
1570	State/County Special Assistance Administration	699,416	389,618	309,798	-	-	-	699,416	389,618	309,798
1991	Indirect Cost - Reserve	44,929	44,929	-	-	-	-	44,929	44,929	-
L										
	on-wide Items									
	SS Block Grant	-	-	-	-	-	-	-	-	-
	signated Items									
	Compensation Increase Reserve			-	37,717	NA	37,717	37,717	NA	37,717
N/A	State Retirement Contribution			-	7,062	NA	7,062	7,062	NA	7,062
N/A	State Health Plan	-	-	-	6,590	NA	6,590	6,590	NA	6,590
Total		\$105,801,579	\$61,716,284	\$44,085,295	\$1,889,744	\$868,826	\$1,020,918	\$107,691,323	\$62,585,110	\$45,106,213

Health and Human Services G 15

Summary of General Fund Appropriations Fiscal Year 2018-19 2017 Legislative Session

Divisi	on of Aging and Adult Services									
Budge	et Code 14411		Base Budget		<u>Legislative</u>	e Changes			Revised Budget	
Fund				Net			Net			
Code	Fund Name	Requirements	Receipts	Appropriation	Requirements	Receipts	Appropriation	Requirements	Receipts	Net Appropriation
1110	Service Support	2,750,921	1,691,949	1,058,972	-	-	-	2,750,921	1,691,949	1,058,972
1160	Professional Development and Capacity Building	218,806	218,806	-	-	-	-	218,806	218,806	-
1167	Emergency Shelter	4,832,533	4,832,533	-	-	-	-	4,832,533	4,832,533	-
1260	Access Outreach - Aging Adults	2,408,731	1,067,544	1,341,187	-	-	-	2,408,731	1,067,544	1,341,187
1270	Quality Improvement - Wellness and Health Promotion	724,989	658,579	66,410	-	-	-	724,989	658,579	66,410
1370	Senior Nutrition/ Fan Programs	10,690,738	10,271,285	419,453	72,093	6,787	65,306	10,762,831	10,278,072	484,759
1410	Case Management and Counseling	80,558	59,277	21,281	-	-	-	80,558	59,277	21,281
1451	Community Based Services and Supports	60,484,024	29,086,506	31,397,518	994,411	90,168	904,243	61,478,435	29,176,674	32,301,761
1452	Alzheimer's and Dementia Support Services Support	5,532,111	3,992,684	1,539,427	-	-	-	5,532,111	3,992,684	1,539,427
1453	At-Risk Case Management	85,362	53,827	31,535	-	-		85,362	53,827	31,535
1454	Key Program	6,355,271	69,835	6,285,436	-	-	-	6,355,271	69,835	6,285,436
1480	Senior Community Services Employment Services	2,446,561	2,438,961	7,600	-	-	-	2,446,561	2,438,961	7,600
1510	Adult Protective Services and Guardianship	4,464,209	3,943,560	520,649	771,871	771,871	-	5,236,080	4,715,431	520,649
1550	Long Term Care - Ombudsman Services	3,710,949	2,624,920	1,086,029	-	-	-	3,710,949	2,624,920	1,086,029
1570	State/County Special Assistance Administration	699,416	389,618	309,798	-	-	-	699,416	389,618	309,798
1991	Indirect Cost - Reserve	44,929	44,929	-	-	-	-	44,929	44,929	-
	on-wide Items									
	SS Block Grant	-	-	-	-	-	-	-	-	-
	signated Items									
	Compensation Increase Reserve			-	37,717	NA	37,717	37,717	NA	37,717
N/A	State Retirement Contribution			-	32,760	NA	32,760	32,760	NA	32,760
N/A	State Health Plan	-	-	-	13,964	NA	13,964	13,964	NA	13,964
Total		\$105,530,108	\$61,444,813	\$44,085,295	\$1,922,816	\$868,826	\$1,053,990	\$107,452,924	\$62,313,639	\$45,139,285

Health and Human Services G 16

Summary of General Fund Total Requirement FTE Fiscal Year 2017-18 2017 Legislative Session

Divisio	on of Aging and Adult Services				
Budge	t Code 14411	Base	Legislative C	Revised	
Fund Code	Fund Name	Total Requirements	Net Appropriation	Receipts	Total Requirements
1110	Service Support	16.00	-	-	16.00
1167	Emergency Shelter	2.00	-	-	2.00
1260	Access Outreach - Aging Adults	3.00	-	-	3.00
1270	Promotion	1.00	-	-	1.00
1410	Case Management and Counseling	1.00	-	-	1.00
1451	Community Based Services and Supports	9.00	-	-	9.00
1452	Alzheimer's and Dementia Support Services Support	4.00	-	-	4.00
1453	At-Risk Case Management	1.00	-	-	1.00
1454	Key Program	11.00	-	-	11.00
1480	Senior Community Services Employment Services	1.00	-	-	1.00
1510	Adult Protective Services and Guardianship	14.00	-	-	14.00
1550	Long Term Care - Ombudsman Services	5.00	-	-	5.00
1570	State/County Special Assistance Administration	8.00	-		8.00
Total FTE		76.00	-	-	76.00

Summary of General Fund Total Requirement FTE Fiscal Year 2018-19 2017 Legislative Session

Divisio	n of Aging and Adult Services				
Budge	t Code 14411	Base	Legislative	e Changes	Revised
Fund		Total	Net		Total
Code	Fund Name	Requirements	Appropriation	Receipts	Requirements
1110	Service Support	16.00	-	-	16.00
1167	Emergency Shelter	2.00	-	-	2.00
1260	Access Outreach - Aging Adults	3.00	-	-	3.00
1270	Promotion	1.00	-	-	1.00
1410	Case Management and Counseling	1.00	-	-	1.00
1451	Community Based Services and Supports	9.00	-	-	9.00
1452	Alzheimer's and Dementia Support Services Support	4.00	-	-	4.00
1453	At-Risk Case Management	1.00	-	-	1.00
1454	Key Program	11.00	-	-	11.00
1480	Senior Community Services Employment Services	1.00	-	-	1.00
1510	Adult Protective Services and Guardianship	14.00	-	-	14.00
1550	Long Term Care - Ombudsman Services	5.00	-	-	5.00
1570	State/County Special Assistance Administration	8.00	-		8.00
Total FTE		76.00	-	-	76.00

Health and Human Services

GF	=N	FI	RA		FI	IN	חו
O.	_17	_	\sim	_	ı	JIN	ı

Recommended Base Budget	FY 17-18 \$44,085,295		FY 18-19 \$44,085,295	
Legislative Changes	—		Ψ11,000,200	
(2.0) Division of Aging and Adult Services				
24 Compensation Increase Reserve Fund Code: N/A	\$37,717	R	\$37,717	R
Provides funding for a salary increase equal to the greater of 1.5% of an employee's base salary or \$750. Total revised net appropriations for State and local employee salaries are \$12 billion in FY 2017-18 and \$12.2 billion in FY 2018-19.				
25 State Retirement Contributions Fund Code: N/A	\$7,062	R	\$32,760	R
Increases the State's contribution for members of the Teachers' and State Employees' Retirement System (TSERS) to fund the actuarially determined contribution and increased retiree medical premiums supported by the General Fund for the 2017-19 fiscal biennium. The revised net General Fund appropriation for TSERS statewide is \$1.7 billion in FY 2017-18 and \$1.8 billion in FY 2018-19, an increase of \$33.5 million for FY 2017-18 and \$169.6 million for FY 2018-19.				
26 State Health Plan Fund Code: N/A	\$6,590	R	\$13,964	R
Provides additional funding to continue health benefit coverage for enrolled active employees supported by the General Fund for the 2017-19 fiscal biennium. The revised net General Fund appropriation for enrolled active employees statewide is \$1.5 billion in FY 2017-18 and FY 2018-19, an increase of \$52.2 million for FY 2017-18 and \$110.7 million for FY 2018-19.				
27 Home and Community Care Block Grant Fund Code: 1370, 1451	\$969,549	NR	\$969,549	NR
Provides additional funding for the Home and Community Care Block Grant. The revised net appropriation is \$30.4 million in each year of the biennium.				

FY 17-18

FY 18-19

28 Guardianship Contract

Fund Code: 1510

Provides federal Social Services Block Grant funding of \$771,871 to serve additional individuals in the state level guardianship contract and provide for an increase to the rate paid to providers of corporate guardianship services. Total requirements for the guardianship contract are \$3.9 million. The revised net appropriation for Fund 1510, remains \$520,649 in each year of the biennium.

Total Legislative Changes	\$51,369 \$969,549	R NR	\$84,441 \$969,549	R NR
Total Position Changes				
Revised Budget	\$45,106,213		\$45,139,285	

Division of Child Development and Early Education Budget Code 14420

General Fund Budget		
	FY 2017-18	FY 2018-19
Base Budget		_
Requirements	\$690,322,380	\$690,322,380
Receipts	\$424,878,570	\$424,878,570
Net Appropriation	\$265,443,810	\$265,443,810
Legislative Changes		
Requirements	\$29,270,359	\$42,997,275
Receipts	\$25,729,740	\$35,929,820
Net Appropriation	\$3,540,619	\$7,067,455
Revised Budget		
Requirements	\$719,592,739	\$733,319,655
Receipts	\$450,608,310	\$460,808,390
Net Appropriation	\$268,984,429	\$272,511,265
General Fund FTE		
Base Budget	316.00	316.00
Legislative Changes	12.00	12.00
Revised Budget	328.00	328.00

Summary of General Fund Appropriations Fiscal Year 2017-18 2017 Legislative Session

Division of Child Development and Early Education Budget Code 14420		Base Budget		1.4	gislative Change	•		Revised Budget	
Fund Fund		base budget	Net	<u>Lt</u>	egisiative Change	Net		Revised Budget	
Code Fund Name	Requirements	Receipts	Appropriation	Requirements	Receipts	Appropriation	Requirements	Receipts	Net Appropriation
14A0 Smart Start - Health Related Activities	5,527,584		5,527,584				5,527,584		5,527,584
1110 Service Support	4,374,082	2,438,734	1,935,348	-	-	-	4,374,082	2,438,734	1,935,348
1151 Child Care - Regulation	14,491,135	14,491,135	-	74,686	74,686	-	14,565,821	14,565,821	-
1152 DHHS - Criminal Record Checks	2,197,858	1,580,781	617,077	-	-	-	2,197,858	1,580,781	617,077
1161 Child Care - Capacity Building	23,954,900	23,916,203	38,697	315,764	315,764	-	24,270,664	24,231,967	38,697
1162 Smart Start - Child Care Related Activities	52,371,075		52,371,075	3,500,000	-	3,500,000	55,871,075	-	55,871,075
1271 Smart Start - Family Support Activities	18,434,178		18,434,178	-	-	-	18,434,178	-	18,434,178
1272 Child Care - Rated License	2,870,615	2,870,615	-	-	-	-	2,870,615	2,870,615	-
1330 Pre-Kindergarten Program	145,503,504	78,952,110	66,551,394	6,000,000	6,000,000	-	151,503,504	84,952,110	66,551,394
1380 Subsidized Child Care	349,652,436	293,364,595	56,287,841	13,523,522	13,523,522	-	363,175,958	306,888,117	56,287,841
1381 Smart Start - Subsidized Child Care	70,680,616	7,000,000	63,680,616	-	-	-	70,680,616	7,000,000	63,680,616
1991 Indirect Reserve	264,397	264,397	-				264,397	264,397	-
Division-wide Items			-						
N/A TANF			-	(4,200,080)	(4,200,080)	-	(4,200,080)	(4,200,080)	-
N/A CCDF				10,015,848	10,015,848	-	10,015,848	10,015,848	-
Undesignated Items			-						
N/A Compensation Increase Reserve			-	28,794	NA	28,794	28,794	NA	28,794
N/A State Retirement Contribution			-	5,398	NA	5,398	5,398	NA	5,398
N/A State Health Plan Reserve	-	-	-	6,427	NA	6,427	6,427	NA	6,427
Total	\$690,322,380	\$424,878,570	\$265,443,810	\$29,270,359	\$25,729,740	\$3,540,619	\$719,592,739	\$450,608,310	\$268,984,429

Health and Human Services

Summary of General Fund Appropriations Fiscal Year 2018-19 2017 Legislative Session

Division of Child Development and Early Education									
Budget Code 14420		Base Budget		Le	egislative Change			Revised Budget	
Fund			Net			Net			
Code Fund Name	Requirements	Receipts	Appropriation	Requirements	Receipts	Appropriation	Requirements	Receipts	Net Appropriation
14A0 Smart Start - Health Related Activities	5,527,584		5,527,584	-	-		5,527,584	-	5,527,584
1110 Service Support	4,374,082	2,438,734	1,935,348	-	-	-	4,374,082	2,438,734	1,935,348
1151 Child Care - Regulation	14,491,135	14,491,135	-	74,686	74,686	-	14,565,821	14,565,821	-
1152 DHHS - Criminal Record Checks	2,197,858	1,580,781	617,077	-	-	-	2,197,858	1,580,781	617,077
1161 Child Care - Capacity Building	23,954,900	23,916,203	38,697	315,764	315,764	-	24,270,664	24,231,967	38,697
1162 Smart Start - Child Care Related Activities	52,371,075		52,371,075	7,000,000	-	7,000,000	59,371,075	-	59,371,075
1271 Smart Start - Family Support Activities	18,434,178		18,434,178	-	-	-	18,434,178	-	18,434,178
1272 Child Care - Rated License	2,870,615	2,870,615	-	-	-	-	2,870,615	2,870,615	-
1330 Pre-Kindergarten Program	145,503,504	78,952,110	66,551,394	12,200,000	12,200,000	-	157,703,504	91,152,110	66,551,394
1380 Subsidized Child Care	349,652,436	293,364,595	56,287,841	17,523,522	17,523,522	-	367,175,958	310,888,117	56,287,841
1381 Smart Start - Subsidized Child Care	70,680,616	7,000,000	63,680,616	-	-	-	70,680,616	7,000,000	63,680,616
1991 Indirect Reserve	264,397	264,397					264,397	264,397	-
Division-wide Items			-						
N/A TANF			-	(4,200,000)	(4,200,000)	-	(4,200,000)	(4,200,000)	-
N/A CCDF				10,015,848	10,015,848	-	10,015,848	10,015,848	-
Undesignated Items			-						
N/A Compensation Increase Reserve			-	28,794	NA	28,794	28,794	NA	28,794
N/A State Retirement Contribution				25,042	NA	25,042	25,042	NA	25,042
N/A State Health Plan Reserve	-	-	-	13,619	NA	13,619	13,619	NA	13,619
Total	\$690,322,380	\$424,878,570	\$265,443,810	\$42,997,275	\$35,929,820	\$7,067,455	\$733,319,655	\$460,808,390	\$272,511,265

Health and Human Services

Summary of General Fund Total Requirement FTE Fiscal Year 2017-18 2017 Legislative Session

Divisio	on of Child Development and Early Education				
Budge	t Code 14420	<u>Base</u>	Legislative C	Revised	
Fund Code	Fund Name	Total Requirements	Net Appropriation	Receipts	Total Requirements
1110	Service Support	37.00	-	-	37.00
1151	Child Care - Regulation	211.00	-	1.00	212.00
1152	DHHS - Criminal Record Checks	21.00	-	-	21.00
1161	Child Care - Capacity Building	12.00	-	4.00	16.00
1330	Pre-Kindergarten Program	8.00	-	-	8.00
1380	Subsidized Child Care	27.00	-	7.00	34.00
Total FTE		316.00	-	12.00	328.00

Summary of General Fund Total Requirement FTE Fiscal Year 2018-19 2017 Legislative Session

Divisio	n of Child Development and Early Education				
Budge	t Code 14420	<u>Base</u>	<u>Legislative</u>	e Changes	Revised
Fund		Total	Net		Total
Code	Fund Name	Requirements	Appropriation	Receipts	Requirements
1110	Service Support	37.00	-	-	37.00
1151	Child Care - Regulation	211.00	-	1.00	212.00
1152	DHHS - Criminal Record Checks	21.00	-	-	21.00
1161	Child Care - Capacity Building	12.00	-	4.00	16.00
1330	Pre-Kindergarten Program	8.00	-	-	8.00
1380	Subsidized Child Care	27.00	-	7.00	34.00
Total F	TE	316.00	-	12.00	328.00

Health and Human Services

GENERAL FUND

Recommended Base Budget	FY 17-18 \$265,443,810		FY 18-19 \$265,443,810	
Legislative Changes				
(3.0) Division of Child Development and Early Education				
29 Compensation Increase Reserve Fund Code: N/A	\$28,794	R	\$28,794	R
Provides funding for a salary increase equal to the greater of 1.5% of an employee's base salary or \$750. Total revised net appropriations for State and local employee salaries are \$12 billion in FY 2017-18 and \$12.2 billion in FY 2018-19.				
30 State Retirement Contributions Fund Code: N/A	\$5,398	R	\$25,042	R
Increases the State's contribution for members of the Teachers' and State Employees' Retirement System (TSERS) to fund the actuarially determined contribution and increased retiree medical premiums supported by the General Fund for the 2017-19 fiscal biennium. The revised net General Fund appropriation for TSERS statewide is \$1.7 billion in FY 2017-18 and \$1.8 billion in FY 2018-19, an increase of \$33.5 million for FY 2017-18 and \$169.6 million for FY 2018-19.				
31 State Health Plan Fund Code: N/A	\$6,427	R	\$13,619	R
Provides additional funding to continue health benefit coverage for enrolled active employees supported by the General Fund for the 2017-19 fiscal biennium. The revised net General Fund appropriation for enrolled active employees statewide is \$1.5 billion in FY 2017-18 and FY 2018-19, an increase of \$52.2 million				

for FY 2017-18 and \$110.7 million for FY 2018-19.

FY 17-18

FY 18-19

32 NC Pre-K Reduce Waitlist

Fund Code: 1330

Provides \$6 million in FY 2017-18 and \$12.2 million in FY 2018-19 from the Temporary Assistance for Needy Families Block Grant (TANF) to serve more 4 year olds in the NC Pre-K program. Increased funding will serve an estimated additional 1,150 children in FY 2017-18 and 2,350 children in FY 2018-19. Total requirements for NC Pre-K are \$151.5 million in FY 2017-18 and \$157.7 million in FY 2018-19. The revised net appropriation for NC Pre-K remains \$66.6 million in each year of the biennium.

33 Child Care Subsidy Market Rate Increase

Fund Code: 1380

Provides additional TANF block grant funds and adjusts Child Care Development Fund (CCDF) Block Grant funds for an increase of \$13 million in FY 2017-18 and \$17 million in FY 2018-19 in block grant funding. The market rate for school aged children in 3-,4- and 5- star centers and homes in tier 1 and tier 2 counties is increased to the recommended market rate effective October 1, 2017. Funding of \$3 million is provided in FY 2017-18 and \$4 million in FY 2018-19 for the school aged market rate increases. The market rate for infants to 2 year olds in 3-, 4- and 5- star centers and homes in tier 3 counties is increased effective October 1, 2017, by 70% of the difference between the current market rate and the recommended market rate. Funding of \$6.8 million in FY 2017-18 is provided for this market rate increase. Effective July 1, 2018, the market rate for infants to 2 year olds in 3-,4-,5- star centers and homes in tier 3 counties is increased to the recommended market rate. Funding of \$13 million is provided in FY 2018-19 for this increase. The county tier designations are the designations from the 2015 County Tier designation. The recommended rates are from the 2015 Market Rate Study. Total requirements are \$363.2 million in FY 2017-18 and \$367.2 million in FY 2018-19 for the Child Care Subsidy program. The revised net appropriation for Fund 1380, Subsidized Child Care, remains \$56.3 million in each year of the biennium.

FY 17-18

FY 18-19

34 Child Care Quality Improvement

Fund Code: 1151, 1161, 1380

Provides CCDF Block Grant funding of \$913,972 to establish 12 FTE. The positions established are 1 position to oversee the division's infant-toddler projects; 4 positions for the Subsidized Child Care program; 2 lead workers and 1 staff auditor for program compliance and fraud prevention, and 1 policy/planning consultant to assist with implementing the new CCDF requirements. The remaining 7 positions are established in the Early Education branch to support the early childhood workforce in the areas of licensing, professional development, and educational assessment. The revised net appropriation remains unchanged at \$0 for Fund 1151, Child Care Regulation, at \$38,697 for Fund 1161, Child Care Capacity Building, and \$56.3 million for Fund 1380, Subsidized Child Care in each year of the biennium.

35 Smart Start Reading Initiative

Fund Code: 1162

Provides funding to increase access to Dolly Parton's Imagination Library, an early literacy program that mails age-appropriate books to registered children on a monthly basis. Once fully implemented in FY 2018-19, access to the program will be statewide. Total Smart Start funding is increased to \$150.5 million in FY 2017-18 and \$154 million in FY 2018-19. The revised net appropriation for the Smart Start reading initiative, expanding access to Dolly Parton's Imagination Library, is \$3.5 million in FY 2017-18 and \$7 million in FY 2018-19.

36 Temporary Assistance for Needy Families (TANF) Block Grant Fund Code: N/A

Reduces TANF block grant federal receipts in the amount of \$4,200,080 in FY 2017-18 and \$4,200,000 in FY 2018-19. The revised TANF block grant federal receipts for the Division are \$131.4 million in FY 2017-18 and \$142 million in FY 2018-19.

37 Child Care Development Fund (CCDF) Block Grant Fund Code: N/A

Budgets CCDF block grant federal receipts in the amount of \$10,015,848 in each year of the biennium. The revised CCDF block grant federal receipts for the Division are \$207.7 million in FY 2017-18 and \$207.2 million in FY 2018-19.

\$3,500,000 R \$7,000,000

R

Senate Appropriations Committee on Health and Human Services	FY 17-18	FY 18-19
Total Legislative Changes	\$3,540,619 R	\$7,067,455 R
Total Position Changes		
Revised Budget	\$268,984,429	\$272,511,265

Division of Social Services Budget Code 14440

Ge	neral Fund Budget	
	FY 2017-18	FY 2018-19
Base Budget		
Requirements	\$1,852,637,400	\$1,852,637,400
Receipts	\$1,666,042,347	\$1,666,042,347
Net Appropriation	\$186,595,053	\$186,595,053
Legislative Changes		
Requirements	\$28,749,313	\$37,235,414
Receipts	\$18,088,399	\$20,430,701
Net Appropriation	\$10,660,914	\$16,804,713
Revised Budget		
Requirements	\$1,881,386,713	\$1,889,872,814
Receipts	\$1,684,130,746	\$1,686,473,048
Net Appropriation	\$197,255,967	\$203,399,766
	General Fund FTE	
Base Budget	427.00	427.00
Legislative Changes	0.00	0.00
Revised Budget	427.00	427.00

Summary of General Fund Appropriations Fiscal Year 2017-18 2017 Legislative Session

Divisio	on of Social Services										
Budge	et Code 14440		Base Budget		Le	gislative Change	es.		Revised Budget		
Fund				Net		<u></u>	Net			Net	
Code	Fund Name	Requirements	Receipts	Appropriation	Requirements	Receipts	Appropriation	Requirements	Receipts	Appropriation	
1110	Service Support	17,569,625	11,477,119	6,092,506	-	-	-	17,569,625	11,477,119	6,092,506	
1121	EBCI Administrative Funding	781,931	244,740	537,191				781,931	244,740	537,191	
1160	Child Welfare Training	7.615.054	6.432.452	1.182.602	3.798.947	2.061.045	1.737.902	11.414.001	8.493.497	2.920.504	
1261	Food and Nutrition Education	5,429,115	5,429,115	· · · · ·	· -	· -	· · · · -	5,429,115	5,429,115		
1331	Family Preservation and Support	29,859,481	27,875,348	1,984,133	6,839,544	207,000	6,632,544	36,699,025	28,082,348	8,616,677	
1371	Child Support Enforcement	150,072,696	149,606,966	465,730	-	_	-	150,072,696	149,606,966	465,730	
1372	Food and Nutrition Services	184,770,266	183,362,060	1,408,206	-	-	-	184,770,266	183,362,060	1,408,206	
1373	LIEAP	66,583,756	66,578,756	5,000	-	-	-	66,583,756	66,578,756	5,000	
1374	Refugee Medical Assistance	63,979	63,979	-	-	-	-	63,979	63,979	-	
1376	Medicaid Eligibility	310,125,748	308,494,992	1,630,756	(4,361,975)	(3,087,545)	(1,274,430)	305,763,773	305,407,447	356,326	
1381	Refugee Cash and Social Services	5,735,756	5,735,756	-	-	-	-	5,735,756	5,735,756	-	
1382	Employment Benefits - Work First Family Assistance	76,181,276	75,459,413	721,863	-	-	-	76,181,276	75,459,413	721,863	
1383	Subsidized Child Care Administration	28,045,971	28,045,971	-	-	-	-	28,045,971	28,045,971	-	
	Employment Benefits	23,808,971	23,808,970	1	300,000	-	300,000	24,108,971	23,808,970	300,001	
	Case Management and Counseling	21,297,978	20,820,044	477,934	-	-	-	21,297,978	20,820,044	477,934	
	Dx Child Home Support - Child Protective Services	204,788,578	183,953,630	20,834,948	338,000	338,000	-	205,126,578	184,291,630	20,834,948	
	Adult Home Support - Community Based Services	38,470,075	36,343,344	2,126,731	-	-	-	38,470,075	36,343,344	2,126,731	
	Adult Home Support - At Risk Case Management (Adult)	10,008,252	9,036,611	971,641	-	-	-	10,008,252	9,036,611	971,641	
	ID Family Employment - Work First Employment Services	40,206,594	39,814,789	391,805	-	-	-	40,206,594	39,814,789	391,805	
	ID Family Employment - Food Nutrition Employment/Training	3,353,179	3,353,179	-	-	-	-	3,353,179	3,353,179	-	
	ID Family Emergency - Emergency Energy Assistance	38,398,157	38,398,157	<u>-</u>	-	-	-	38,398,157	38,398,157		
	Protection and Adult Support - Protection and Guardianship	37,853,100	36,500,850	1,352,250	-	-	-	37,853,100	36,500,850	1,352,250	
	OOH Child Support - Adoption	134,747,239	90,298,945	44,448,294	200,000		200,000	134,947,239	90,298,945	44,648,294	
	OOH Child Support - Foster Care	241,727,901	197,134,446	44,593,455	5,536,635	5,105,732	430,903	247,264,536	202,240,178	45,024,358	
1570	00115	121,388,502	64,018,495	F7 070 007	40,000,000	5 000 000	5 000 000	404 000 500	00 040 405	00 070 007	
1701	OOH Economic Support - State and County Special Assistance	50 500 000	50 500 000	57,370,007	10,000,000	5,000,000	5,000,000	131,388,502	69,018,495	62,370,007	
1701 1900	Local/County Operations Reserves and Transfers	52,533,026	52,533,026	-	161,439	2,755,915	(2,594,476)	52,533,026 161,439	52,533,026 2,755,915	(2,594,476)	
1900	Federal Indirect Reserve	000 740	000 740	-	,		. , , ,	990.743	990,743	. , , ,	
1991	Prior Year - Earned Revenue	990,743	990,743	-	-		-	230,451	230,451	-	
1992	Filor rear - Earneu Revenue	230,451	230,451	-	-	-	-	230,451	230,451	-	
Divisio	on-wide Items										
	TANF Block Grants				254.750	254.750	_	254.750	254.750		
	SSBG Block Grant				5,587,401	5.587.401		5.587.401	5,587,401	<u>-</u>	
	LIHEAP Block Grant			<u>-</u>	(1.989.501)	(1,989,501)		(1.989.501)	(1.989.501)		
	CCDF Block Grant				(206.450)	(206,450)	-	(206.450)	(206,450)		
	CSBG Block Grant			-	3.065.632	3.065.632	-	3,065,632	3.065.632	-	
	TANF Cont Block Grant			-	(1,003,580)	(1,003,580)	-	(1,003,580)	(1,003,580)	-	
	signated Items			-	(1,000,000)	(1,000,000)		(1,000,000)	(1,000,000)		
	Compensation Increase Reserve			-	166,262		166,262	166,262		166,262	
	State Retirement Contribution			-	31,171		31,171	31,171		31,171	
	State Health Plan Reserve	-	_	-	31,038		31,038	31,038	_	31,038	
.,,,,					3.,300		3.,300	3.,300		3.,000	
Total		\$1,852,637,400	\$1,666,042,347	\$186,595,053	\$28,749,313	\$18,088,399	\$10,660,914	\$1,881,386,713	\$1,684,130,746	\$197,255,967	

Health and Human Services

Summary of General Fund Appropriations Fiscal Year 2018-19 2017 Legislative Session

Division of Social Services									
Budget Code 14440		Base Budget		1.4	egislative Change			Revised Budget	
Fund		Dase Duugei	Net	<u>Le</u>	egisialive Change	Net		Revised Budget	Net
Code Fund Name	Requirements	Receipts	Appropriation	Requirements	Receipts	Appropriation	Requirements	Receipts	Appropriation
1110 Service Support	17,569,625	11.477.119	6,092,506	-	-	-	17,569,625	11.477.119	6,092,506
1121 EBCI Administrative Funding	781,931	244,740	537,191				781,931	244,740	537,191
1160 Child Welfare Training	7.615.054	6.432.452	1.182.602	3.798.947	2.061.045	1.737.902	11.414.001	8.493.497	2.920.504
1261 Food and Nutrition Education	5,429,115	5,429,115	1,102,002	5,750,547	2,001,040	1,707,302	5,429,115	5.429.115	2,020,004
1331 Family Preservation and Support	29,859,481	27,875,348	1.984.133	6.839.544	207.000	6.632.544	36,699,025	28.082.348	8.616.677
1371 Child Support Enforcement	150.072.696	149,606,966	465.730	-	-		150.072.696	149.606.966	465.730
1372 Food and Nutrition Services	184.770.266	183.362.060	1.408.206	-	-	-	184.770.266	183.362.060	1.408.206
1373 LIEAP	66,583,756	66,578,756	5,000	-	-	-	66,583,756	66,578,756	5,000
1374 Refugee Medical Assistance	63,979	63,979	-	-	-	-	63,979	63,979	-
1376 Medicaid Eligibility	310,125,748	308,494,992	1,630,756	(4,361,975)	(3,087,545)	(1,274,430)	305,763,773	305,407,447	356,326
1381 Refugee Cash and Social Services	5,735,756	5,735,756	-	(1,001,010)	(0,007,010)	(1,271,100)	5,735,756	5,735,756	-
1382 Employment Benefits - Work First Family Assistance	76,181,276	75,459,413	721,863	-	-	-	76,181,276	75,459,413	721,863
1383 Subsidized Child Care Administration	28,045,971	28,045,971		-	-	-	28.045.971	28.045.971	-
1384 Employment Benefits	23,808,971	23,808,970	1	300.000	-	300.000	24,108,971	23,808,970	300.001
1411 Case Management and Counseling	21,297,978	20.820.044	477.934	-	-	-	21,297,978	20.820.044	477.934
1430 Dx Child Home Support - Child Protective Services	204,788,578	183,953,630	20.834.948	738,000	407,479	330.521	205.526.578	184.361.109	21,165,469
1451 Adult Home Support - Community Based Services	38.470.075	36,343,344	2.126.731	-	-	-	38.470.075	36.343.344	2,126,731
1453 Adult Home Support - At Risk Case Management (Adult)	10.008.252	9.036.611	971,641	-	-	-	10,008,252	9,036,611	971,641
1481 ID Family Employment - Work First Employment Services	40,206,594	39,814,789	391,805	-	-	-	40,206,594	39,814,789	391,805
1482 ID Family Employment - Food Nutrition Employment/Training	3,353,179	3,353,179	-	-	-	-	3,353,179	3,353,179	-
1491 ID Family Emergency - Emergency Energy Assistance	38,398,157	38,398,157	-	-	-	-	38,398,157	38,398,157	-
1510 Protection and Adult Support - Protection and Guardianship	37,853,100	36,500,850	1,352,250	-	-	-	37,853,100	36,500,850	1,352,250
1531 OOH Child Support - Adoption	134,747,239	90,298,945	44,448,294	500,000	-	500,000	135,247,239	90,298,945	44,948,294
1532 OOH Child Support - Foster Care	241,727,901	197,134,446	44,593,455	12,682,268	9,954,503	2,727,765	254,410,169	207,088,949	47,321,220
·	121,388,502	64,018,495							
1570 OOH Economic Support - State and County Special Assistance			57,370,007	10,000,000	5,000,000	5,000,000	131,388,502	69,018,495	62,370,007
1701 Local/County Operations	52,533,026	52,533,026	-	-	-	-	52,533,026	52,533,026	-
1900 Reserves and Transfers			-	3,229,695	2,755,915	473,780	3,229,695	2,755,915	473,780
1991 Federal Indirect Reserve	990,743	990,743	-	-	-	-	990,743	990,743	-
1992 Prior Year - Earned Revenue	230,451	230,451	-	-	-	-	230,451	230,451	-
			-						
Division-wide Items			-						
N/A TANF Block Grants			-	254,750	254,750	-	254,750	254,750	-
N/A SSBG Block Grant			-	5,619,535	5,619,535	-	5,619,535	5,619,535	-
N/A LIHEAP Block Grant			-	(4,597,583)	(4,597,583)	-	(4,597,583)	(4,597,583)	-
N/A CCDF Block Grant			-	(206,450)	(206,450)	-	(206,450)	(206,450)	-
N/A CSBG Block Grant			-	3,065,632	3,065,632	-	3,065,632	3,065,632	-
N/A TANF Cont Block Grant			-	(1,003,580)	(1,003,580)	-	(1,003,580)	(1,003,580)	-
Undesignated Items			-		·				
N/A Compensation Increase Reserve			-	166,262		166,262	166,262	N/A	166,262
N/A State Retirement Contribution			-	144,598		144,598	144,598	N/A	144,598
N/A State Health Plan Reserve	-	-	-	65,771		65,771	65,771	-	65,771
Total	\$1,852,637,400	\$1,666,042,347	\$186,595,053	\$37,235,414	\$20,430,701	\$16,804,713	\$1,889,872,814	\$1,686,473,048	\$203,399,766

Health and Human Services

Summary of General Fund Total Requirement FTE Fiscal Year 2017-18 2017 Legislative Session

Divisio	n of Social Services				
Budge	t Code 14440	Base	Legislative C	Revised	
Fund		Total	Net		Total
Code	Fund Name	Requirements	Appropriation	Receipts	Requirements
1110	Service Support	91.00	-	-	91.00
1160	Child Welfare Training	24.00	-	-	24.00
1331	Family Preservation and Support	5.00	-	-	5.00
1371	Child Support Enforcement	126.00	-	-	126.00
1372	Food and Nutrition Services	61.00	-	-	61.00
1381	Refugee Cash and Social Services	5.00	-	-	5.00
1384	Employment Benefits	10.00	-	-	10.00
1430	Dx Child Home Support - Child Protective Services	37.00	-		37.00
1481	Services	11.00	-	-	11.00
1482	Employment/Training	4.00	-	-	4.00
1531	OOH Child Support - Adoption	14.00	-	-	14.00
1532	OOH Child Support - Foster Care	39.00	-	-	39.00
Total F	TE	427.00	_	-	427.00

Summary of General Fund Total Requirement FTE Fiscal Year 2018-19 2017 Legislative Session

Divisio	on of Social Services				
Budge	t Code 14440	<u>Base</u>	<u>Legislative</u>	Changes	Revised
Fund Code	Total Net Requirements Appropriation		Receipts	Total Requirements	
1110	Service Support	91.00	-	-	91.00
1160	Child Welfare Training	24.00	-	-	24.00
1331	Family Preservation and Support	5.00	-	-	5.00
1371	Child Support Enforcement	126.00	-	-	126.00
1372	Food and Nutrition Services	61.00	-	-	61.00
1381	Refugee Cash and Social Services	5.00	-	_	5.00
1384	Employment Benefits	10.00	-	-	10.00
1430	Dx Child Home Support - Child Protective Services	37.00	-		37.00
1481	Services	11.00	-	-	11.00
1482	Employment/Training	4.00	-	-	4.00
1531	OOH Child Support - Adoption	14.00	-	-	14.00
1532	OOH Child Support - Foster Care	39.00	-	-	39.00
Total F	TE	427.00	-	-	427.00

Health and Human Services G 34

Health and Human Services

GENERAL FUND

Recommended Base Budget	FY 17-18 \$186,595,053		FY 18-19 \$186,595,053	r
Legislative Changes				
(4.0) Division of Social Services				
38 Compensation Increase Reserve Fund Code: N/A	\$166,262	R	\$166,262	R
Provides funding for a salary increase equal to the greater of 1.5% of an employee's base salary or \$750. Total revised net appropriations for State and local employee salaries are \$12 billion in FY 2017-18 and \$12.2 billion in FY 2018-19.				
39 State Retirement Contributions Fund Code: N/A	\$31,171	R	\$144,598	R
Increases the State's contribution for members of the Teachers' and State Employees' Retirement System (TSERS) to fund the actuarially determined contribution and increased retiree medical premiums supported by the General Fund for the 2017-19 fiscal biennium. The revised net General Fund appropriation for TSERS statewide is \$1.7 billion in FY 2017-18 and \$1.8 billion in FY 2018-19, an increase of \$33.5 million for FY 2017-18 and \$169.6 million for FY 2018-19.				
40 State Health Plan Fund Code: N/A	\$31,038	R	\$65,771	R
Provides additional funding to continue health benefit coverage for enrolled active employees supported by the General Fund for the 2017-19 fiscal biennium. The revised net General Fund appropriation for enrolled active employees statewide is \$1.5				

billion in FY 2017-18 and FY 2018-19, an increase of \$52.2 million

for FY 2017-18 and \$110.7 million for FY 2018-19.

Senate Appropriations Committee on Health and Human Services

FY 17-18

FY 18-19

41 Family/Child Protection & Accountability Act

Fund Code: 1900

\$161,439

\$8,730,446

\$3.2

R

\$3,229,695

\$9,146,696

\$330,521

R

NR

Provides funding to support the following objectives: reform the State child welfare system; improve accountability and State oversight of the child welfare system; and development of a plan for a regional system of social services departments. A child well-being transformation council is established to improve coordination, collaboration, and communication among child-serving agencies. Funding is also provided to establish a pilot program to help youth in foster care obtain drivers licenses and to establish a pilot program to authorize a waiver of the employment requirement for foster parents with children receiving intensive alternative family treatment. The revised net appropriation for the Family/Child Protection & Accountability Act is \$161,439 in FY 2017-18 and \$3.2 million in FY 2018-19.

42 Child Welfare Program Improvement Plan

Fund Code: 1160, 1331, 1430, 1531, 1532

Provides additional resources to implement the Program Improvement Plan as a result of the recent Child and Family Services Review (CFSR). The plan will establish professional development opportunities and ongoing training on specific child welfare issues. In-Home services are expanded. Post permanency support services are expanded to ensure families are supported once permanency is achieved. Funding is also provided to support medical homes for foster care children, and to support the development of a foster care and adoption parent association.

Nonrecurring funding is provided in FY 2018-19 to develop a Placement Prevention practice model for Child Protection Services In-Home services. Nonrecurring funding in FY 2018-19 is also provided for a county Child Welfare workforce study, including a market rate analysis for state and county child welfare staff.

The revised net appropriation for the Child Welfare Program Improvement Plan is \$8.9 million in FY 2017-18 and \$9.6 million in FY 2018-19.

43 Temporary Assistance for Facilities that Serve Special Assistance Recipient

Fund Code: 1570 \$5,000,000 NR \$5,000,000 NR

Provides funding on a temporary basis for facilities that serve recipients of State County Special Assistance. Total funding is \$10 million with a 50% match provided by the appropriate county. The revised net appropriation for temporary assistance for facilities that serve Special Assistance recipients is \$5 million in each year of the biennium.

Health and Human Services

G 36

FY 17-18

\$270,903

R

FY 18-19

\$2,451,515

R

44 Foster Care Caseload Growth

Fund Code: 1532

Increases funding for foster care to support growth in the foster care caseload. The revised net appropriation from all actions in this report for fund 1532, Foster Care is \$45 million in FY 2017-18 and \$47.3 million in FY 2018-19.

45 Child Advocacy Centers

Fund Code: 1331

Provides \$207,000 for Child Advocacy Centers from the Social Services Block Grant. Total funding from all sources for Child Advocacy Centers is increased to \$1 million. The revised net appropriation for Child Advocacy Centers remains unchanged at \$400,000 in each year of the biennium.

46 Child Medical Evaluation Program (CMEP)

Fund Code: 1430

Increases funding for the Child Medical Evaluation Program (CMEP) from the Social Services Block Grant by \$338,000 each year of the biennium to increase the rate paid for medical consultations to the regional average of \$575. The program pays for medical evaluations for children who have been suspected of being physically or sexually abused. Funding in the Division of Social Services is for children who are not eligible for Medicaid. Funding is also provided in the Division of Medical Assistance for children who are Medicaid eligible. Total funding for CMEP in the Division of Social Services budget, Fund 1430, Child Protective Services, is \$1.2 million. The revised net appropriation for Fund 1430, Child Protective Services is \$20.8 million in FY 2017-18 and \$21.2 million in FY 2018-19.

47 Supportive Employment Opportunities

Fund Code: 1384 \$300,000 NR \$300,000 NR

Provides funds to Marketing Association for Rehabilitation Centers (MARC), Inc., to fund staffing and positions to focus on business development leadership and technical support for advanced manufacturing. New job opportunities for people who are chronically unemployed will be created. The revised net appropriation for a job creation grant to MARC Inc. is \$300,000.

Senate Appropriations Committee on Health and Human Services

FY 17-18 FY 18-19

48 Medicaid Non-Emergency Medical Transportation

(\$1,274,430)

R

(\$1,274,430)

R

Fund Code: 1376

Realigns funding provided by county departments of social services for Medicaid non-emergency medical transportation to the Division of Medical Assistance. Funding for Medicaid non-emergency medical transportation is eliminated in the Division of Social Services budget. The revised net appropriation in Fund 1376, Medicaid Eligibility is \$356,326 in each year of the biennium.

49 Social Services Block Grant Funds for Counties

(\$2,755,915)

R (\$2,755,915)

Fund Code: 1900

Replaces State General Fund appropriation for Social Services Block Grant (SSBG) services with Social Services Block Grant funds. State funds had been provided to counties when the SSBG block grant was reduced several years ago. This action eliminates General Fund appropriation and provides SSBG funding instead. The revised net appropriation for State SSBG services is \$0 in both years of the biennium.

50 Temporary Assistance for Needy Families (TANF) Block Grant

Fund Code: N/A

Budgets TANF block grant federal receipts in the amount of \$254,750 in each year of the biennium. The revised TANF block grant federal receipts for the Division are \$163.7 million in each year of the biennium.

51 TANF Contingency

Fund Code: N/A

Reduces TANF Contingency block grant federal receipts in the amount of \$1,003,580 in each year of the biennium. This action eliminates TANF Contingency block grant federal receipts for the Division in each year of the biennium.

52 Social Services Block Grant (SSBG)

Fund Code: N/A

Budgets SSBG federal receipts in the amount of \$5,587,401 in FY 2017-18 and \$5,619,535 in FY 2018-19. The revised SSBG federal receipts for the Division are \$35 million in each year of the biennium.

FY 17-18

FY 18-19

53 Low Income Energy Assistance Program (LIEAP) Block Grant Fund Code: N/A

Reduces LIEAP block grant federal receipts in the amount of \$1,989,501 in FY 2017-18 and \$4,597,583 in FY 2018-19. The revised LIEAP block grant federal receipts for the Division are \$96.6 million in FY 2017-18 and \$94 million in FY 2018-19.

54 Child Care Development Fund (CCDF) Block Grant Fund Code: N/A

Reduces CCDF block grant federal receipts in the amount of \$206,450 in each year of the biennium. The revised CCDF block grant federal receipts for the Division are \$16.9 million in each year of the biennium.

55 Community Services Block Grant (CSBG)

Fund Code: N/A

Budgets CSBG federal receipts in the amount of \$3,065,632 in each year of the biennium. The revised CSBG federal receipts for the Division are \$26.9 million in each year of the biennium.

Total Legislative Changes	\$5,199,475 R \$5,461,439 NR	\$7,944,497 R \$8,860,216 NR
Total Position Changes		
Revised Budget	\$197,255,967	\$203,399,766

Public Health Budget Code 14430

General Fund Budget		
	FY 2017-18	FY 2018-19
Base Budget		
Requirements	\$869,485,765	\$869,493,651
Receipts	\$722,778,748	\$722,780,196
Net Appropriation	\$146,707,017	\$146,713,455
Legislative Changes		
Requirements	\$6,946,746	\$7,433,184
Receipts	\$2,395,965	\$4,398,145
Net Appropriation	\$4,550,781	\$3,035,039
Revised Budget		
Requirements	\$876,432,511	\$876,926,835
Receipts	\$725,174,713	\$727,178,341
Net Appropriation	\$151,257,798	\$149,748,494
General Fund FTE		
Base Budget	1,904.26	1,904.26
Legislative Changes	0.00	0.00
Revised Budget	1,904.26	1,904.26

Summary of General Fund Appropriations Fiscal Year 2017-18 2017 Legislative Session

Public Health									
Budget Code 14430	Code 14430 Base Budget			Legislative Changes					
F.m.d			Mat			Net			Net
Fund	B	D into	Net	B	B larta	Net	B	D !	Net
Code Fund Name	Requirements	Receipts	Appropriation	Requirements	Receipts	Appropriation	Requirements	Receipts	Appropriation
1110 Service Support	21,972,920	12,761,512	9,211,408	-	-	-	21,972,920	12,761,512	9,211,408
1151 Forensic Tests for Alcohol	4,324,408	4,323,040	1,368	-	-	-	4,324,408	4,323,040	1,368
1152 Asbestos and Lead-based Paint - Hazard Mgmt	2,012,669	1,716,446	296,223	- (000.005)	-	- (4.0.45.400)	2,012,669	1,716,446	296,223
1153 Environmental Health Regulation	8,378,213	4,973,147	3,405,066	(688,295)	556,865	(1,245,160)	7,689,918	5,530,012	2,159,906
1161 Public Health - Capacity Building	14,483,128	1,360,873	13,122,255	-	-	-	14,483,128	1,360,873	13,122,255
1171 State Center for Health Statistics	5,681,088	2,790,375	2,890,713	-	-	-	5,681,088	2,790,375	2,890,713
1172 Office of Chief Medical Examiner	13,133,667	2,676,795	10,456,872	-	-	-	13,133,667	2,676,795	10,456,872
1173 Vital Records	4,170,660	3,081,820	1,088,840	-	-	•	4,170,660	3,081,820	1,088,840
1174 Public Health - Lab	28,680,563	24,103,611	4,576,952	-	(3,000,000)	3,000,000	28,680,563	21,103,611	7,576,952
1175 Public Health - Surveillance	11,195,460	9,022,143	2,173,317	-	-	-	11,195,460	9,022,143	2,173,317
1261 Public Health - Promotion	6,858,800	5,846,005	1,012,795	-	-	-	6,858,800	5,846,005	1,012,795
1262 Health Disparities	3,156,165	36,443	3,119,722	-	-	-	3,156,165	36,443	3,119,722
1264 Public Health - Preparedness and Response	11,854,567	9,741,478	2,113,089	-	-	-	11,854,567	9,741,478	2,113,089
126C Access Outreach - Chronic Disease	4,605,853	3,755,199	850,654	100,000	-	100,000	4,705,853	3,755,199	950,654
1271 Children and Adult Health Prevention	29,160,286	20,009,922	9,150,364	1,267,000	167,000	1,100,000	30,427,286	20,176,922	10,250,364
1272 Child and Adult Nutrition Services	125,825,146	125,824,614	532	-	-	-	125,825,146	125,824,614	532
1311 HIV/STD Prevention Activities	18,640,702	14,564,149	4,076,553	-	-	-	18,640,702	14,564,149	4,076,553
1312 Medical Evaluation and Risk Assessment	1,331,101	720,949	610,152	-	-	-	1,331,101	720,949	610,152
1313 Wisewoman	1,182,821	1,182,821	-	-	-	-	1,182,821	1,182,821	-
1320 Breast and Cervical Cancer Control	4,794,104	3,186,654	1,607,450	-	-	-	4,794,104	3,186,654	1,607,450
1331 Immunization	9,442,186	8,309,494	1,132,692	-	-	-	9,442,186	8,309,494	1,132,692
1332 Children's Health Services	27,336,804	9,165,299	18,171,505	-	-	-	27,336,804	9,165,299	18,171,505
1370 Refugee Health Assessment	399,134	399,134	-	-	-	-	399,134	399,134	-
13A1 Maternal and Infant Health	51,743,009	39,865,568	11,877,441	-	-	-	51,743,009	39,865,568	11,877,441
13A2 Women, Infants and Children (WIC)	296,895,133	296,537,280	357,853	3,862,321	3,862,321	-	300,757,454	300,399,601	357,853
13B0 Oral Health Preventive Services	4,922,010	1,864,294	3,057,716	-	-	-	4,922,010	1,864,294	3,057,716
1421 Sickle Cell Adult Treatment	1,385,940	331,049	1,054,891	-			1,385,940	331,049	1,054,891
1441 Early Intervention	68,087,441	46,414,313	21,673,128	690,594	-	690,594	68,778,035	46,414,313	22,363,722
1460 Communicable Disease (HIV/AIDS and TB)	80,247,035	63,261,706	16,985,329	-	-		80,247,035	63,261,706	16,985,329
14A0 Sickle Cell Support - Children	2,985,803	353,666	2,632,137	-	-	-	2,985,803	353,666	2,632,137
1991 Federal Indirect Reserve	4,598,949	4,598,949	-	-	-	-	4,598,949	4,598,949	-
			-				-	-	-
Division-wide Items			-						
N/A TANF Block Grant				(572)	(572)	-	(572)	(572)	-
N/A Preventative Health Block Grant			-	1,133,176	1,133,176	-	1,133,176	1,133,176	-
N/A Substance Abuse Block Grant			-	199,980	199,980	-	199,980	199,980	-
N/A Maternal Health Block Grant			-	(522,330)	(522,330)	-	(522,330)	(522,330)	-
N/A Child Development Block Grant			-	(475)	(475)	-	(475)	(475)	-
Undesignated Items			-	, -/	/		` -/	/	
N/A Compensation Increase Reserve			-	662,397	NA	662,397	662,397	NA	662,397
N/A State Retirement Contribution			-	123,969	NA	123,969	123,969	NA	123,969
N/A State Health Plan Reserve	-	-	-	118,981	NA	118,981	118,981	NA	118,981
				,			,		,
Total	\$869,485,765	\$722,778,748	\$146,707,017	\$6,946,746	\$2,395,965	\$4,550,781	\$876,432,511	\$725,174,713	\$151,257,798

Health and Human Services G 41

Summary of General Fund Appropriations Fiscal Year 2018-19 2017 Legislative Session

Public Health									
Budget Code 14430		Base Budget		Le	gislative Change	es		Revised Budget	
Ĭ					,				
Fund			Net	_		Net			Net
Code Fund Name	Requirements	Receipts	Appropriation	Requirements	Receipts	Appropriation	Requirements	Receipts	Appropriation
1110 Service Support	21,972,920	12,761,512	9,211,408	-	-	-	21,972,920	12,761,512	9,211,408
1151 Forensic Tests for Alcohol	4,324,408	4,323,040	1,368	-	-	-	4,324,408	4,323,040	1,368
1152 Asbestos and Lead-based Paint - Hazard Mgmt	2,012,669	1,716,446	296,223	-	-	-	2,012,669	1,716,446	296,223
1153 Environmental Health Regulation	8,378,213	4,973,147	3,405,066	(686,115)	559,045	(1,245,160)	7,692,098	5,532,192	2,159,906
1161 Public Health - Capacity Building	14,483,128	1,360,873	13,122,255	-	-	-	14,483,128	1,360,873	13,122,255
1171 State Center for Health Statistics	5,681,088	2,790,375	2,890,713	-	-	-	5,681,088	2,790,375	2,890,713
1172 Office of Chief Medical Examiner	13,133,667	2,676,795	10,456,872	-	-	-	13,133,667	2,676,795	10,456,872
1173 Vital Records	4,170,660	3,081,820	1,088,840	-	-	-	4,170,660	3,081,820	1,088,840
1174 Public Health - Lab	28,680,563	24,103,611	4,576,952	-	(1,000,000)	1,000,000	28,680,563	23,103,611	5,576,952
1175 Public Health - Surveillance	11,195,460	9,022,143	2,173,317	-	-	-	11,195,460	9,022,143	2,173,317
1261 Public Health - Promotion	6,858,800	5,846,005	1,012,795	-	-	-	6,858,800	5,846,005	1,012,795
1262 Health Disparities	3,156,165	36,443	3,119,722	-	-	-	3,156,165	36,443	3,119,722
1264 Public Health - Preparedness and Response	11,854,567	9,741,478	2,113,089	-	-		11,854,567	9,741,478	2,113,089
126C Access Outreach - Chronic Disease	4,605,853	3,755,199	850,654	-	-		4,605,853	3,755,199	850,654
1271 Children and Adult Health Prevention	29,160,286	20,009,922	9,150,364	1,267,000	167,000	1,100,000	30,427,286	20,176,922	10,250,364
1272 Child and Adult Nutrition Services	125,825,146	125,824,614	532	-	-	-	125,825,146	125,824,614	532
1311 HIV/STD Prevention Activities	18,640,702	14,564,149	4,076,553	-	-	-	18,640,702	14,564,149	4,076,553
1312 Medical Evaluation and Risk Assessment	1,331,101	720,949	610,152	-	-	-	1,331,101	720,949	610,152
1313 Wisewoman	1,182,821	1,182,821	-	-	-	-	1,182,821	1,182,821	-
1320 Breast and Cervical Cancer Control	4,794,104	3,186,654	1,607,450	-	-	-	4,794,104	3,186,654	1,607,450
1331 Immunization	9,442,186	8,309,494	1,132,692	-	-	-	9,442,186	8,309,494	1,132,692
1332 Children's Health Services	27,336,804	9,165,299	18,171,505	-	-	-	27,336,804	9,165,299	18,171,505
1370 Refugee Health Assessment	399,134	399,134	-	-	-	-	399,134	399,134	-
13A1 Maternal and Infant Health	51,743,009	39,865,568	11,877,441	-	-		51,743,009	39,865,568	11,877,441
13A2 Women, Infants and Children (WIC)	296,895,133	296,537,280	357,853	3,862,321	3,862,321	-	300,757,454	300,399,601	357,853
13B0 Oral Health Preventive Services	4,922,010	1,864,294	3,057,716	· · · -	, , , , , , , , , , , , , , , , , , ,	-	4,922,010	1,864,294	3,057,716
1421 Sickle Cell Adult Treatment	1,385,940	331,049	1,054,891	-	-		1,385,940	331,049	1,054,891
1441 Early Intervention	68,095,327	46,415,761	21,679,566	690,594	-	690,594	68,785,921	46,415,761	22,370,160
1460 Communicable Disease (HIV/AIDS and TB)	80,247,035	63,261,706	16,985,329	-	-	-	80,247,035	63,261,706	16,985,329
14A0 Sickle Cell Support - Children	2,985,803	353,666	2,632,137	-	-	-	2,985,803	353,666	2,632,137
1991 Federal Indirect Reserve	4,598,949	4,598,949	-	-	-	-	4,598,949	4,598,949	-
	1,000,010	1,000,010	-				-	-	-
Division-wide Items			-						
N/A TANF Block Grant				(572)	(572)	-	(572)	(572)	-
N/A Preventative Health Block Grant			-	1,133,176	1,133,176	-	1,133,176	1,133,176	-
N/A Substance Abuse Block Grant			_	199,980	199,980		199,980	199,980	-
N/A Maternal Health Block Grant			-	(522,330)	(522,330)		(522,330)	(522,330)	-
N/A Child Development Block Grant			_	(475)	(475)	-	(475)	(475)	-
Undesignated Items	1		-	()	(0)		(0)	(0)	
N/A Compensation Increase Reserve			_	662,397	NA	662,397	662,397	N/A	662,397
N/A State Retirement Contribution			-	575,081	NA NA	575,081	575,081	N/A	575,081
N/A State Health Plan Reserve	_	-	-	252,127	NA NA	252,127	252,127	N/A	252,127
Jaco Froditi Fidit Nosorvo				202,121	14/1	202, 121	202,121	19/1	202,121
Total	\$869,493,651	\$722,780,196	\$146,713,455	\$7,433,184	\$4,398,145	\$3,035,039	\$876,926,835	\$727,178,341	\$149,748,494

Health and Human Services

Summary of General Fund Total Requirement FTE Fiscal Year 2017-18 2017 Legislative Session

Public	Health				
Budget Code 14430		Base	Legislative Changes		Revised
Fund		Total	Net		Total
Code	Fund Name	Requirements	Appropriation	Receipts	Requirements
1110	Service Support	122.00	-	-	122.00
1151	Forensic Tests for Alcohol	31.00	-	-	31.00
1152	Asbestos and Lead-based Paint - Hazard Mgmt	23.00	-	-	23.00
1153	Environmental Health Regulation	54.00	(13.00)	5.00	46.00
1161	Public Health - Capacity Building	24.00	-	-	24.00
1171	State Center for Health Statistics	53.50	-	-	53.50
1172	Office of Chief Medical Examiner	53.50	-	-	53.50
1173	Vital Records	68.00	-	-	68.00
1174	Public Health - Lab	209.00	-	-	209.00
1175	Public Health - Surveillance	38.00	-	-	38.00
1261	Public Health - Promotion	6.00	-	-	6.00
1262	Health Disparities	4.00	-	-	4.00
1264	Public Health - Preparedness and Response	37.00	-	-	37.00
	Access Outreach - Chronic Disease	17.90	-	-	17.90
1271	Children and Adult Health Prevention	62.75	-	-	62.75
1272	Child and Adult Nutrition Services	27.00	-	-	27.00
1311	HIV/STD Prevention Activities	118.00	-	-	118.00
1312	Medical Evaluation and Risk Assessment	12.00	-	-	12.00
1313	Wisewoman	5.01	-	-	5.01
1320	Breast and Cervical Cancer Control	10.01	-	-	10.01
1331	Immunization	48.00	-	-	48.00
1332	Children's Health Services	35.87	-	-	35.87
1370	Refugee Health Assessment	1.00	-	-	1.00
13A1	Maternal and Infant Health	39.00	-	-	39.00
13A2	Women, Infants and Children (WIC)	46.00	-	-	46.00
13B0	Oral Health Preventive Services	39.00	-	-	39.00
1421	Sickle Cell Adult Treatment	3.00	-	-	3.00
	Early Intervention	666.73	8.00	-	674.73
1460	Communicable Disease (HIV/AIDS and TB)	41.00	-	-	41.00
	Sickle Cell Support - Children	9.00	-	-	9.00
			,_		
Total F	TE	1,904.26	(5.00)	5.00	1,904.26

Summary of General Fund Total Requirement FTE Fiscal Year 2018-19 2017 Legislative Session

Public	Health				
Budget Code 14430		<u>Base</u>	Legislative	<u>Changes</u>	Revised
Fund		Total	Net		Total
Code	Fund Name	Requirements	Appropriation	Receipts	Requirements
1110	Service Support	122.00	-	-	122.00
1151	Forensic Tests for Alcohol	31.00	-	-	31.00
1152	Asbestos and Lead-based Paint - Hazard Mgmt	23.00	-	-	23.00
1153	Environmental Health Regulation	54.00	(13.00)	5.00	46.00
	Public Health - Capacity Building	24.00	-	-	24.00
1171	State Center for Health Statistics	53.50	-	-	53.50
1172	Office of Chief Medical Examiner	53.50	-	-	53.50
1173	Vital Records	68.00	-	-	68.00
1174	Public Health - Lab	209.00	-	-	209.00
1175	Public Health - Surveillance	38.00	-	-	38.00
1261	Public Health - Promotion	6.00	-	-	6.00
1262	Health Disparities	4.00	-	-	4.00
1264	Public Health - Preparedness and Response	37.00	-	-	37.00
126C	Access Outreach - Chronic Disease	17.90	-	-	17.90
1271	Children and Adult Health Prevention	62.75	-	-	62.75
1272	Child and Adult Nutrition Services	27.00	-	-	27.00
1311	HIV/STD Prevention Activities	118.00	-	-	118.00
1312	Medical Evaluation and Risk Assessment	12.00	-	-	12.00
1313	Wisewoman	5.01	-	-	5.01
1320	Breast and Cervical Cancer Control	10.01	-	-	10.01
1331	Immunization	48.00	-	-	48.00
1332	Children's Health Services	35.87	-	-	35.87
1370	Refugee Health Assessment	1.00	-	-	1.00
13A1	Maternal and Infant Health	39.00	-	-	39.00
13A2	Women, Infants and Children (WIC)	46.00	-	-	46.00
	Oral Health Preventive Services	39.00	-	-	39.00
1421	Sickle Cell Adult Treatment	3.00	-	-	3.00
	Early Intervention	666.73	8.00	-	674.73
1460	Communicable Disease (HIV/AIDS and TB)	41.00	-	-	41.00
14A0	Sickle Cell Support - Children	9.00	-	-	9.00
Total F	 TE	1,904.26	(5.00)	5.00	1,904.26

Health and Human Services

GENERAL FUND

Recommended Base Budget	FY 17-18 \$146,707,017		FY 18-19 \$146,713,455		
Legislative Changes					
(5.0) Division of Public Health					
56 Compensation Increase Reserve Fund Code: N/A	\$662,397	R	\$662,397	R	
Provides funding for a salary increase equal to the greater of 1.5% of an employee's base salary or \$750. Total revised net appropriations for State and local employee salaries are \$12 billion in FY 2017-18 and \$12.2 billion in FY 2018-19.					
57 State Retirement Contributions Fund Code: N/A	\$123,969	R	\$575,081	R	
Increases the State's contribution for members of the Teachers' and State Employees' Retirement System (TSERS) to fund the actuarially determined contribution and increased retiree medical premiums supported by the General Fund for the 2017-19 fiscal biennium. The revised net General Fund appropriation for TSERS statewide is \$1.7 billion in FY 2017-18 and \$1.8 billion in FY 2018-19, an increase of \$33.5 million for FY 2017-18 and \$169.6 million for FY 2018-19.					
58 State Health Plan Fund Code: N/A	\$118,981	R	\$252,127	R	
Provides additional funding to continue health benefit coverage for enrolled active employees supported by the General Fund for the 2017-19 fiscal biennium. The revised net General Fund appropriation for enrolled active employees statewide is \$1.5 billion in FY 2017-18 and FY 2018-19, an increase of \$52.2 million					

for FY 2017-18 and \$110.7 million for FY 2018-19.

Sena	e Appropriations Committee on Health	n and Human Services	FY 17-18		FY 18-19	
59 Children's Developmental Service Agencies (CDSAs) Fund Code: 1441			\$690,594	R	\$690,594	R
Provides funds to address staffing deficient remaining subject to a federal corrective and Blue Ridge. The revised net appropulation in \$22.4 million in each year following positions are established:		ive action plan: New Bern ropriation for Early	8.00		8.00	
	New Bern CDSA # Title	Cost				
	 2.0 Occupational Therapist 2.0 Physical Therapist 2.0 Speech/Language Pathologist 1.0 Psychologist 	\$173,217 \$191,233 \$161,850 \$ 77,860				
	Blue Ridge CDSA 1.0 Occupational Therapist	\$86,608				
60	Nurse Family Partnership Program Fund Code: 1271		\$600,000	R	\$600,000	R
	Provides funds to expand Nurse Fam home visiting services. The revised n Nurse Family Partnership Program is the biennium.	et appropriation for the				
61	Smoking Cessation Programs Fund Code: 1271		\$500,000	R	\$500,000	R
	Provides funds for QuitlineNC and the You Quit Two Quit smoking cessation programs. The revised net appropriation for Children and Adult Health Prevention is \$10.6 million in each year of the biennium.					
62	State Laboratory of Public Health Fund Code: 1174 Provides funding to address the State budget deficit. The revised net appro Laboratory of Public Health is \$7.6 mi million in FY 2018-19.	priation for the State	\$1,000,000 \$2,000,000	R NR	\$1,000,000	R

Senate Appropriations Committee on Health and Human Services

FY 17-18 FY 18-19

R

63 On-site Water Protection Branch

(\$1,245,160)

-13.00

(\$1,245,160)

Fund Code: 1153

Adjusts the budget to effect a Type 1 transfer of the On-site Water Protection Branch from the Division of Public Health to the Department of Environmental Quality, per G.S.143A-6. One receipt-supported position is included in the transfer. The revised

-13.00

R

net appropriation for Environmental Health Regulation is \$2.2 million in each year of the biennium.

64 Advisory Council on Rare Diseases

Fund Code: 126C

\$100,000 NR

Provides funds to support the start-up costs of the Advisory Council on Rare Diseases established by S.L. 2015-199. The revised net appropriation for Fund 126C is \$950,654 in FY 2017-

18 and \$850,654 in FY 2018-19.

65 Federal Elevated Blood Lead Standard

Fund Code: 1153

Budgets Medicaid receipts to conform the State's elevated blood lead standard with the federal standard. The receipts will fund 6 full-time positions to handle the increased workload. The receipts total \$556,865 in FY 2017-18 and \$559,045 in FY 2018-19.

66 NC WIC Electronics Benefit Transfer

Fund Code: 13A2

Budgets federal Women, Infants, and Children (WIC) Program receipts in the amount of \$3,862,321 to transition WIC from a paper food instrument to an electronic benefits transfer (EBT)

process for purchasing WIC foods.

67 Temporary Assistance for Needy Families (TANF) Block Grant

Fund Code: N/A

Reduces TANF block grant federal receipts in the amount of \$572 in each year of the biennium. The revised TANF block grant federal receipts for the Division are \$3.0 million in each year of the biennium.

68 Child Care Development Fund (CCDF) Block Grant

Fund Code: N/A

Reduces CCDF block grant federal receipts in the amount of \$475 in each year of the biennium. The revised CCDF block grant federal receipts for the Division are \$62,205 in each year of the biennium.

FY 17-18

FY 18-19

69 Substance Abuse Prevention and Treatment (SAPT) Block Grant

Fund Code: N/A

Budgets SAPT block grant federal receipts in the amount of \$199,980 in each year of the biennium. The revised SAPT block grant federal receipts for the Division are \$965,949 in each year of the biennium.

70 Maternal and Child Health (MCH) Block Grant

Fund Code: N/A

Reduces MCH block grant federal receipts in the amount of \$522,330 in each year of the biennium. The revised MCH block grant federal receipts for the Division are \$18.1 million in each year of the biennium.

71 Preventive Health Services Block Grant

Fund Code: N/A

Budgets Preventive Health Services block grant federal receipts in the amount of \$1,133,176 in each year of the biennium. The revised Preventive Health Services block grant federal receipts for the Division are \$6.1 million in each year of the biennium.

Total Legislative Changes	\$2,450,781 R \$2,100,000 NR	\$3,035,039 R
Total Position Changes	-5.00	-5.00
Revised Budget	\$151,257,798	\$149,748,494

Division of Public Health Special Fund

	FY 20)17-18	FY 201	18-19
Beginning Unreserved Fund Balance	\$2,1	11,762		
Recommended Budget				
Requirements	\$1,2	91,139	\$1,291,13 \$1,291,13	
Receipts	\$1,2	91,139		
Positions			:	
Legislative Changes				
Requirements:				
Well Construction (2153)	(\$254,392)	R	(\$254,392)	R
Adjusts the budget to reflect the transfer of the Well Construction Unit from the DHHS Division of Public		NR	\$0	NR
Health to the Department of Environmental Quality as a Type 1 transfer, per G.S. 143A-6.	-2.00		-2.00	
On-site Subsurface Waste (2754)	(\$25,000)	R	(\$25,000)	R
Adjusts the budget to reflect the transfer of the Onsite Subsurface Waste Unit from the DHHS Division		NR	\$0	NR
of Public Health to the Department of Environmental Quality as a Type 1 transfer, per G.S. 143A-6.	0.00		0.00	
Subtotal Legislative Changes	(\$279,392)	R	(\$279,392)	R
		NR	\$0	NR
	-2.00		-2.00	
Pagainta				
Receipts: Well Construction Fund (2153)	(¢ 054.000)	D	(\$ 054.000)	D
Transfers the Well Construction Fund from the	(\$254,392)		(\$254,392)	
DHHS Division of Public Health to the Department of Environmental Quality as a Type 1 transfer, per G.S. 143A-6.	\$0	NR	\$0	NR

Budget Code: 24430

Senate Appropriations Committee on Health and Human Services

	FY 2017-18		FY 2018-19		
On-site Subsurface Waste Fund (2754)	(\$25,000)	R	(\$25,000)	R	
Adjusts the budget to reflect the Type 1 transfer, per G.S. 143A-6, of the On-site Subsurface Waste Fund from the DHHS Division of Public Health to the Department of Environmental Quality. A related item can be found in the General Fund that shows funds transferred to the On-site Wastewater Program.	\$0	NR	\$0	NR	
Subtotal Legislative Changes	(\$279,392)	R	(\$279,392)	R	
	\$0	NR	\$0	NR	
Revised Total Requirements			\$1,0	11,747	
Revised Total Receipts	\$1,011,747		\$1,0	\$1,011,747	
Change in Fund Balance				\$0	
Total Positions		0.00		0.00	

Unappropriated Balance Remaining

Mental Health/Developmental Disabilities/Substance Abuse Services Budget Code 14460

Gene	eral Fund Budget	
	FY 2017-18	FY 2018-19
Base Budget		
Requirements	\$1,487,463,766	\$1,486,234,730
Receipts	\$755,811,078	\$754,582,042
Net Appropriation	\$731,652,688	\$731,652,688
Legislative Changes		
Requirements	(\$53,338,340)	(\$82,098,662)
Receipts	(\$6,104,324)	(\$5,859,626)
Net Appropriation	(\$47,234,016)	(\$76,239,036)
Revised Budget		
Requirements	\$1,434,125,426	\$1,404,136,068
Receipts	\$749,706,754	\$748,722,416
Net Appropriation	\$684,418,672	\$655,413,652
Ge	neral Fund FTE	
Base Budget	11,201.30	11,201.30
Legislative Changes	(25.70)	(25.70)
Revised Budget	11,175.60	11,175.60

Summary of General Fund Appropriations Fiscal Year 2017-18 2017 Legislative Session

Menta	I Health/Developmental Disabilities/Substance Abuse Services									
Budge	et Code 14460		Base Budget		<u>Le</u>	gislative Change	<u>s</u>		Revised Budget	
Fund				Net			Net			Net
	Fund Name	Requirements	Receipts	Appropriation	Requirements	Receipts	Appropriation	Requirements	Receipts	Appropriation
1110	Service Support	24.468.132	7.989.504	16,478,628	400,000	-	400,000	24,868,132	7,989,504	16,878,628
	MH/DD/SA Workforce Development	1,328,819	1,248,674	80,145	-	-	-	1,328,819	1,248,674	80,145
	Enforce Underage Drinking Laws	360,000	360.000	-	-	-	-	360.000	360,000	-
1271	General SA Prevention - Quality Improvement	9,522,255	9,259,532	262,723	-	-	-	9,522,255	9,259,532	262,723
1332	Targeted Substance Abuse Prevention	352,692	337.692	15.000	-	-	-	352,692	337.692	15.000
1422	Community Services - Single Stream Funding	379,737,084	262,728	379,474,356	(69,443,908)	-	(69,443,908)	310,293,176	262,728	310,030,448
1442	Community Substance Abuse Services - Child	3.986.024	3.986.024	-	-	-	-	3,986,024	3.986.024	-
1443	Community Services - Riddle Center - FIPP	2,070,664	2,065,561	5,103	-	-	-	2,070,664	2,065,561	5,103
1444	Community Mental Health Services - Child	10,426,412	8,248,003	2,178,409	-	-	-	10,426,412	8,248,003	2,178,409
1445	Community Developmental Disability Services - Child	205.034	-	205,034	-	-	-	205,034	· · · ·	205,034
1451	Community Services - Traumatic Brain Injury	606,202	246,984	359,218	-	-	-	606,202	246,984	359,218
1452	Path Homelessness	1,379,000	1,379,000	-	-	-	-	1,379,000	1,379,000	-
1461	Community Mental Health Services - Adult	12.918.103	12,195,332	722,771	-	-	-	12,918,103	12,195,332	722,771
1462	Community Developmental Disability Services - Adult	1,915,022	1,480,724	434,298	-	-	-	1,915,022	1,480,724	434,298
1463	Community Substance Abuse Services - Adult	36,449,714	34,253,819	2,195,895	-	-	-	36,449,714	34,253,819	2,195,895
1464	Community Crisis Services	41,457,644	2,606,000	38,851,644	2,500,000	-	2,500,000	43,957,644	2,606,000	41,351,644
1543	Whitaker School	5,320,140	5,320,140	-	-	-	-	5,320,140	5,320,140	-
1546	Wright School - Child	3,090,124	510	3,089,614	(2,317,593)	(383)	(2,317,210)	772,531	127	772,404
1561	Broughton Hospital - Adult	137,589,582	67,775,799	69,813,783	3,500,000	`-	3,500,000	141,089,582	67,775,799	73,313,783
1562	Cherry Hospital - Adult	154,585,941	73,465,063	81,120,878	-	-	-	154,585,941	73,465,063	81,120,878
1563	Central Regional Hospital - Adult	219,563,041	108,180,168	111,382,873	-	-	-	219,563,041	108,180,168	111,382,873
	Caswell Developmental Center - Adult	92,174,277	91,257,753	916,524	-	-	-	92,174,277	91,257,753	916,524
	Murdoch Developmental Center - Adult	105,782,256	104,025,259	1,756,997	-	-	-	105,782,256	104,025,259	1,756,997
	J Iverson Riddle Developmental Center - Adult	61,704,322	60,394,303	1,310,019	-	-	-	61,704,322	60,394,303	1,310,019
	Longleaf Neuro-Medical Treatment Center - Adult	35,899,787	31,778,532	4,121,255	-	-	-	35,899,787	31,778,532	4,121,255
	Black Mountain Neuro-Medical Treatment Center - Adult	29,071,307	27,678,051	1,393,256	-	-		29,071,307	27,678,051	1,393,256
	O'Berry Neuro-Medical Treatment Center - Adult	55,621,003	55,134,138	486,865	-	-		55,621,003	55,134,138	486,865
	Julian F Keith ADATC - Adult	15,813,217	15,812,631	586	-	-	-	15,813,217	15,812,631	586
	RJ Blackley ADATC - Adult	15,357,273	15,357,273	-	-	-	-	15,357,273	15,357,273	-
	Walter B Jones ADATC - Adult	13,711,881	13,711,881	-	-	-	-	13,711,881	13,711,881	-
1910	Reserves and Transfers	14,996,814		14,996,814	7,489,697	(4,367,656)	11,857,353	22,486,511	(4,367,656)	26,854,167
				-						
	on-wide Items			-						
N/A	Mental Health Block Grant			-	63,715	63,715	-	63,715	63,715	-
N/A	Substance Abuse Block Grant			-	(1,800,000)	(1,800,000)	=	(1,800,000)	(1,800,000)	-
							. === ===	. ====		. === ===
	Compensation Increase Reserve			-	4,723,528	N/A	4,723,528	4,723,528	N/A	4,723,528
N/A	State Retirement Contribution			-	688,411	N/A	688,411	688,411	N/A	688,411
N/A	State Health Plan Reserve	-	-	-	857,810	N/A	857,810	857,810	N/A	857,810
Total		\$1.487.463.766	\$755.811.078	\$731.652.688	(\$53,338,340)	(\$6,104,324)	(\$47,234,016)	\$1,434,125,426	\$749.706.754	\$684,418,672

Summary of General Fund Appropriations Fiscal Year 2018-19 2017 Legislative Session

Menta	Health/Developmental Disabilities/Substance Abuse Services									
Budge	t Code 14460		Base Budget		Legislative Changes				Revised Budget	
Fund				Net			Net			Net
	Fund Name	Requirements	Receipts	Appropriation	Requirements	Receipts	Appropriation	Requirements	Receipts	Appropriation
1110	Service Support	24,468,132	7,989,504	16,478,628	550.000	-	550.000	25,018,132	7.989.504	17,028,628
	MH/DD/SA Workforce Development	1,328,819	1,248,674	80,145	-	_	-	1,328,819	1,248,674	80,145
	Enforce Underage Drinking Laws	360.000	360.000	-	_	_		360,000	360,000	-
1271	General SA Prevention - Quality Improvement	9,522,255	9,259,532	262,723	-	-	_	9,522,255	9,259,532	262,723
	Targeted Substance Abuse Prevention	352,692	337.692	15,000	_	-		352,692	337,692	15,000
1422	Community Services - Single Stream Funding	379,737,084	262.728	379,474,356	(101,480,621)	-	(101,480,621)	278,256,463	262,728	277,993,735
1442	Community Substance Abuse Services - Child	3.986.024	3.986.024	-	(101,100,021)	-	(101,100,021)	3,986,024	3,986,024	211,000,100
1443	Community Services - Riddle Center - FIPP	2,070,664	2,065,561	5,103	-	_		2,070,664	2,065,561	5,103
1444	Community Mental Health Services - Child	9,852,876	7.674.467	2,178,409	-	-		9,852,876	7,674,467	2,178,409
	Community Developmental Disability Services - Child	205,034	7,074,407	205,034	-	-		205,034	7,074,407	205.034
	Community Services - Traumatic Brain Injury	606,202	246.984	359,218	-	-		606,202	246,984	359,218
	Path Homelessness			359,216		-	-	1,379,000	1,379,000	339,210
	Community Mental Health Services - Adult	1,379,000 12.918.103	1,379,000 12.195.332	722,771	-		-	12,918,103	12,195,332	722,771
	Community Developmental Disability Services - Adult			434,298	-	-	-	1,915,022	12,195,332	434,298
1462	Community Substance Abuse Services - Adult	1,915,022	1,480,724	2,195,895		-		35,794,214	33,598,319	2,195,895
1463	Community Substance Abuse Services - Adult Community Crisis Services	35,794,214	33,598,319		2,500,000			43,957,644		
	Whitaker School	41,457,644	2,606,000	38,851,644	2,500,000	-	2,500,000	5.320.140	2,606,000	41,351,644
	Wright School - Child	5,320,140	5,320,140		(2.000.424)	- (540)	(2,000,04.4)	5,320,140	5,320,140	-
	Broughton Hospital - Adult	3,090,124	510	3,089,614	(3,090,124)	(510)	(3,089,614)	141.089.582	67.775.799	70.040.700
1561		137,589,582	67,775,799	69,813,783	3,500,000	-	3,500,000			73,313,783
	Cherry Hospital - Adult	154,585,941	73,465,063	81,120,878	-	-	-	154,585,941	73,465,063	81,120,878
	Central Regional Hospital - Adult	219,563,041	108,180,168	111,382,873	-	-	-	219,563,041	108,180,168	111,382,873
	Caswell Developmental Center - Adult	92,174,277	91,257,753	916,524	-	-	-	92,174,277	91,257,753	916,524
	Murdoch Developmental Center - Adult	105,782,256	104,025,259	1,756,997	-	-	-	105,782,256	104,025,259	1,756,997
	J Iverson Riddle Developmental Center - Adult	61,704,322	60,394,303	1,310,019	-	-	-	61,704,322	60,394,303	1,310,019
	Longleaf Neuro-Medical Treatment Center - Adult	35,899,787	31,778,532	4,121,255	-	-	-	35,899,787	31,778,532	4,121,255
	Black Mountain Neuro-Medical Treatment Center - Adult	29,071,307	27,678,051	1,393,256	-	-	-	29,071,307	27,678,051	1,393,256
	O'Berry Neuro-Medical Treatment Center - Adult	55,621,003	55,134,138	486,865	-	-	-	55,621,003	55,134,138	486,865
	Julian F Keith ADATC - Adult	15,813,217	15,812,631	586	-	-	-	15,813,217	15,812,631	586
	RJ Blackley ADATC - Adult	15,357,273	15,357,273	-	-	-	-	15,357,273	15,357,273	-
	Walter B Jones ADATC - Adult	13,711,881	13,711,881	•	-	-	-	13,711,881	13,711,881	-
1910	Reserves and Transfers	14,996,814		14,996,814	7,827,786	(4,122,831)	11,950,617	22,824,600	(4,122,831)	26,947,431
				•						
	on-wide Items			ı						
N/A	Mental Health Block Grant			•	63,715	63,715	-	63,715	63,715	=
N/A	Substance Abuse Block Grant			-	(1,800,000)	(1,800,000)	-	(1,800,000)	(1,800,000)	-
N/A	Compensation Increase Reserve			-	4,819,381	N/A	4,819,381	4,819,381	N/A	4,819,381
	State Retirement Contribution				3,193,460	N/A	3,193,460	3,193,460	N/A N/A	3,193,460
N/A	State Health Plan Reserve			-	1,817,741	N/A N/A	1.817.741	1,817,741	N/A N/A	1,817,741
IN/A	State Featili Fiati Reserve	-	-	-	1,817,741	IN/A	1,817,741	1,817,741	IN/A	1,817,741
Total		\$1,486,234,730	\$754,582,042	\$731,652,688	(\$82,098,662)	(\$5,859,626)	(\$76,239,036)	\$1,404,136,068	\$748,722,416	\$655,413,652

Summary of General Fund Total Requirement FTE Fiscal Year 2017-18 2017 Legislative Session

Budge	t Code 14460	<u>Base</u>	Legislative C	<u>hanges</u>	<u>Revised</u>
Fund		Total	Net		Total
Code	Fund Name	Requirements	Appropriation	Receipts	Requirements
1110	Service Support	202.00	-	-	202.00
1443	Community Services - Riddle Center - FIPP	25.50	-	-	25.50
1543	Whitaker School	71.00	-	-	71.00
1546	Wright School - Child	38.70	(38.70)	-	-
1561	Broughton Hospital - Adult	1,328.50	-	-	1,328.50
1562	Cherry Hospital - Adult	1,350.10	-	-	1,350.10
1563	Central Regional Hospital - Adult	1,858.49	-	-	1,858.49
1565	Caswell Developmental Center - Adult	1,423.50	-	-	1,423.50
1566	Murdoch Developmental Center - Adult	1,675.58	-	-	1,675.58
1567	J Iverson Riddle Developmental Center - Adult	940.75	-	-	940.75
156A	Longleaf Neuro-Medical Treatment Center - Adult	505.80	-	-	505.80
156B	Black Mountain Neuro-Medical Treatment Center - Adult	464.00	-	-	464.00
156C	O'Berry Neuro-Medical Treatment Center - Adult	812.00	-	-	812.00
156D	Julian F Keith ADATC - Adult	195.88	-	-	195.88
156E	RJ Blackley ADATC - Adult	153.00	-	-	153.00
156F	Walter B Jones ADATC - Adult	156.50	-	-	156.50
1910	Reserves and Transfers	-	13.00	-	13.00
Total F	TE	11,201.30	(25.70)	-	11,175.60

Summary of General Fund Total Requirement FTE Fiscal Year 2018-19 2017 Legislative Session

Menta	Health/Developmental Disabilities/Substance Abuse Services						
Budge	t Code 14460	Base	Base Legislative Changes				
Fund		Total	Net		Total		
Code	Fund Name	Requirements	Appropriation	Receipts	Requirements		
1110	Service Support	202.00	-	-	202.00		
1443	Community Services - Riddle Center - FIPP	25.50	-	-	25.50		
1543	Whitaker School	71.00	-	-	71.00		
1546	Wright School - Child	38.70	(38.70)	-	-		
1561	Broughton Hospital - Adult	1,328.50	-	-	1,328.50		
1562	Cherry Hospital - Adult	1,350.10	-	-	1,350.10		
1563	Central Regional Hospital - Adult	1,858.49	-	-	1,858.49		
1565	Caswell Developmental Center - Adult	1,423.50	-	-	1,423.50		
1566	Murdoch Developmental Center - Adult	1,675.58	-	-	1,675.58		
1567	J Iverson Riddle Developmental Center - Adult	940.75	-	-	940.75		
156A	Longleaf Neuro-Medical Treatment Center - Adult	505.80	-	-	505.80		
156B	Black Mountain Neuro-Medical Treatment Center - Adult	464.00	-	-	464.00		
156C	O'Berry Neuro-Medical Treatment Center - Adult	812.00	-	-	812.00		
156D	Julian F Keith ADATC - Adult	195.88	-	-	195.88		
156E	RJ Blackley ADATC - Adult	153.00	-	-	153.00		
156F	Walter B Jones ADATC - Adult	156.50	-	-	156.50		
1910	Reserves and Transfers	-	13.00	-	13.00		
Total F	I TTE	11,201.30	(25.70)	-	11,175.60		

Llaalth	a	Luman	Services
пеаш	anu	numan	Services

GENERAL FUND

\$4,659,925

\$3,193,460

\$4,659,925

\$688.411

	FY 17-18	FY 18-19
Recommended Base Budget	\$731,652,688	\$731,652,688

Legislative Changes

72 Compensation Increase Reserve

(6.0) Division of Mental Health, Developmental Disabilities, and Substance Abuse Services

Fund Code: N/A Provides funding for a salary increase equal to the greater of

1.5% of an employee's base salary or \$750. Total revised net appropriations for State and local employee salaries are \$12 billion in FY 2017-18 and \$12.2 billion in FY 2018-19.

73 Compensation Increase Reserve - State Agency \$63,603 \$159,456 R **Teachers/School Based Administrators**

Provides funding for salary increases provided to educators paid

in accordance with the teacher salary schedule. Total revised net appropriations for State and local employee salaries are \$12 billion in FY 2017-18 and \$12.2 billion in FY 2018-19.

74 State Retirement Contributions

Fund Code: N/A

Fund Code: N/A

Fund Code: N/A

Increases the State's contribution for members of the Teachers' and State Employees' Retirement System (TSERS) to fund the actuarially determined contribution and increased retiree medical premiums supported by the General Fund for the 2017-19 fiscal biennium. The revised net General Fund appropriation for TSERS statewide is \$1.7 billion in FY 2017-18 and \$1.8 billion in FY 2018-19, an increase of \$33.5 million for FY 2017-18 and \$169.6 million for FY 2018-19.

75 State Health Plan \$857.810 \$1,817,741

Provides additional funding to continue health benefit coverage for enrolled active employees supported by the General Fund for the 2017-19 fiscal biennium. The revised net General Fund appropriation for enrolled active employees statewide is \$1.5 billion in FY 2017-18 and FY 2018-19, an increase of \$52.2 million for FY 2017-18 and \$110.7 million for FY 2018-19.

Senate Appropriations Committee on Health and Human Services	FY 17-18		FY 18-19	
Fund Code: 1422 Reduces the single stream funding to Local Management Entities/Managed Care Organizations (LME/MCO) and requires services be maintained at the same level as in FY 2014-15 effective July 1, 2017. Funds remaining represent an increase of \$83,786,540 in FY 2017-18 and \$51,749,827 in FY 2018-19 over the amount that was available in FY 2016-17. The revised net appropriation for single stream services is \$310,030,448 in FY 2017-18 and \$277,993,735 in FY 2018-19.	(\$36,785,931) (\$32,657,977)	R NR	(\$67,713,966) (\$33,766,655)	R NR
77 Wright School Closure Fund Code: 1546 Closes Wright School effective October 1, 2017. The revised net appropriation for Fund 1546 is \$772,404 in FY 2017-18 and \$0 in FY 2018-19.	(\$2,317,210) -38.70	R	(\$3,089,614) -38.70	R
Fund Code: 1910 Provides funding for the specialty treatments and assessments required by the DHHS settlement agreement with Disability Rights of North Carolina to build capacity to better serve children with a dual diagnosis of intellectual/developmentally disabled and behavioral health needs. The funding will provide comprehensive assessments and services, to include home health care, rehabilitative and personal care services and the establishment of an outpatient clinic at the Murdoch Center. Nonrecurring funding provides funding for staff related equipment and start up costs. The revised net appropriation for this Fund is \$6,247,128 in FY 2017-18 and \$6,283,492 in FY 2018-19.	\$6,220,214 \$26,914 13.00	R NR	\$6,283,492 13.00	R
79 Local Inpatient Three-Way Crisis Beds Fund Code: 1464 Provides nonrecurring funding LME/MCOs to use for three way crisis beds effective July 1, 2017. The revised net appropriation for Fund 1464 is \$41,351,644 in both years of the budget biennium.	\$2,500,000	NR	\$2,500,000	NR
80 State Operated Facilities Fund Code: 1910 Adjusts receipts to reflect increasing utilization of State supported psychiatric hospitals by indigent clients. Funds are provided for inflationary increases for essential operations of State operated hospitals and patient care support, including utilities, food and drugs. The revised net appropriation for this Fund is \$26,854,167 in FY 2017-18 and \$24,780,306 in FY 2018-19.	\$5,610,225	R	\$5,667,125	R

Senate Appropriations Committee on Health and Human Services

FY 17-18

FY 18-19

81 Broughton Hospital

Fund Code: 1561

\$3,500,000

\$

\$3,500,000

Provides nonrecurring funds for legal fees incurred by the Department of Health and Human Services should it engage private counsel in accordance with G.S. 147-17 and G.S. 114-2.3 to provide legal services to the Department in anticipated or pending litigation against private third parties arising from delays in the construction of the new Broughton Hospital. Additionally provides nonrecurring funds for administrative costs and costs related to design changes, continued use of the existing hospital for staff, costs associated with changing technology and construction delays and additional one-time funding to equip the new hospital. The revised net appropriation for this Fund is \$73,313,783 in each year of the biennium.

82 Traumatic Brain Injury Pilot

Fund Code: 1110

\$150,000 NR

\$300,000 NR

Provides nonrecurring funding intended to increase compliance with internationally approved evidence-based treatment guidelines. The Division of Mental Health, Developmental Disabilities and Substance Abuse Services shall contract with an external party to assist providers in implementing an interactive quality assessment and quality assurance clinical decision support tool. The revised net appropriation for Fund 1110 is \$16,878,628 in FY 2017-18 and \$17,028,628 in FY 2018-19.

83 Paramedicine Pilot Program

Fund Code: 1110

\$250,000

NR

\$250,000

NR

Provides funding for a paramedicine pilot program at New Hanover Hospital on a nonrecurring basis effective July 1, 2017. The revised net appropriation for Fund 1110 is \$16,878,628 in FY 2017-18 and \$17,028,628 in FY 2018-19.

84 Mental Health Block Grant

Fund Code: N/A

Budgets Mental Health block grant federal receipts in the amount of \$63,715 in each year of the biennium. The revised Mental Health Block Grant federal receipts for the Division are \$17.0 million in each year of the biennium.

FY 17-18

FY 18-19

85 Substance Abuse Prevention and Treatment (SAPT) Block Grant

Fund Code: N/A

Reduces SAPT block grant federal receipts in the amount of \$1,800,000 in each year of the biennium. The revised SAPT federal receipts for the Division are \$43.3 million in each year of the biennium.

Total Legislative Changes	(\$21,002,953) R (\$26,231,063) NR	(\$49,022,381) R (\$27,216,655) NR
Total Position Changes	-25.70	-25.70
Revised Budget	\$684,418,672	\$655,413,652

DHHS - DMH/DD/SAS - Special

	FY 20	017-18	FY 20	18-19	
Beginning Unreserved Fund Balance	\$20,360,147		\$20,36	0,147	
Recommended Budget					
Requirements		\$0		\$0	
Receipts		\$0		\$0	
Positions		0.00		0.00	
Legislative Changes					
Requirements:					
Child Facility-Based Crisis Centers	\$0	R	\$0	R	
Provides funds to the Department of Health and Human Services, Budget Code 24460, for start up	\$2,000,000	NR	\$0	NR	
costs(renovation or construction) to establish new child facility-based crisis centers. Funds will be awarded on a competitive basis. The Department shall establish a process for applying for these grants, criteria for evaluating application, and a process for allocating grants.	0.00		0.00		
Inpatient Behavioral Health Beds	\$0	R	\$0	R	
Transfers funds to the Department of Health and Human Service, Budget Code 24460, for the purpose	\$8,000,000	NR	\$0	NR	
of expanding inpatient capacity in rural areas near counties with limited inpatient capacity relative to their needs through constructing new beds or renovating existing beds to form new inpatient psychiatric units. Of the funds transferred up to \$1.8 million will be used for inpatient beds at the Dix Crisis Intervention Center in Onslow County. Beds converted or constructed with these funds shall be named in honor of Dorothea Dix.	0.00		0.00		
Subtotal Legislative Changes	\$0	R	\$0	R	
	\$10,000,000	NR	\$0	NR	
	0.00		0.00		

Receipts:

Budget Code: 24460

Senate Appropriations Committee on Health and Human Services

	FY 2	017-18	FY 20	18-19
Child Facility-Based Crisis Centers Provides funds to the Department of Health and Human Services, Budget Code 24460, for start up costs(renovation or construction) to establish new child facility-based crisis centers. Funds will be awarded on a competitive basis. The Department shall establish a process for applying for these grants, criteria for evaluating application, and a process for allocating grants.	\$0	R	\$0	R
	\$2,000,000	NR	\$0	NR
Inpatient Behavioral Health Beds Transfers funds to the Department of Health and Human Service, Budget Code 24460, for the purpose of expanding inpatient capacity in rural areas near counties with limited inpatient capacity relative to their needs through constructing new beds or renovating existing beds to form new inpatient psychiatric units. Of the funds transferred up to \$1.8 million will be used for inpatient beds at the Dix Crisis Intervention Center in Onslow County. Beds converted or constructed with these funds shall be named in honor of Dorothea Dix.	\$0	R	\$0	R
	\$8,000,000	NR	\$0	NR
Subtotal Legislative Changes	\$0	R	\$0	R
	\$10,000,000	NR	\$0	NR
Revised Total Requirements Revised Total Receipts Change in Fund Balance Total Positions		,000,000 ,000,000 \$0 0.00		\$0 \$0 \$0
Unappropriated Balance Remaining	\$20	,360,147	\$20,3	60,147

Vocational Rehabilitation Budget Code 14480

General Fund Budget		
	FY 2017-18	FY 2018-19
Base Budget		
Requirements	\$144,601,997	\$144,652,560
Receipts	\$106,199,843	\$106,232,993
Net Appropriation	\$38,402,154	\$38,419,567
Legislative Changes		
Requirements	\$308,869	\$513,159
Receipts	\$0	\$0
Net Appropriation	\$308,869	\$513,159
Revised Budget		
Requirements	\$144,910,866	\$145,165,719
Receipts	\$106,199,843	\$106,232,993
Net Appropriation	\$38,711,023	\$38,932,726
General Fund FTE		
Base Budget	985.25	985.25
Legislative Changes	0.00	0.00
Revised Budget	985.25	985.25

Summary of General Fund Appropriations Fiscal Year 2017-18 2017 Legislative Session

Vocati	onal Rehabilitation									
Budget Code 14480		Base Budget		Legislative Changes			Revised Budget			
Fund				Net			Net			Net
Code	Fund Name	Requirements	Receipts	Appropriation	Requirements	Receipts	Appropriation	Requirements	Receipts	Appropriation
1110	Service Support	8,787,302	6,466,222	2,321,080	-	-	-	8,787,302	6,466,222	2,321,080
1261	Access Outreach - VR and IL Client Advocacy and As	372,704	372,704	-	-	-	-	372,704	372,704	-
1263	Outreach - Service Access Grant	299,400	299,400	-	-	-	-	299,400	299,400	-
1452	Adults Home Support - Independent Living - Rehabilita	16,875,372	3,544,805	13,330,567	-	-	-	16,875,372	3,544,805	13,330,567
1470	Assistive Technology Equipment Loan	1,764,765	803,207	961,558	-	-	-	1,764,765	803,207	961,558
1480	Vocational Rehabilitation - Employment Services	115,555,129	93,766,180	21,788,949	-	-	-	115,555,129	93,766,180	21,788,949
1991	Indirect Reserve	947,325	947,325		-	-	-	947,325	947,325	-
				-						
Divisio	on-wide Items			-						
N/A	Compensation Increase Reserve			-	218,565	N/A	218,565	218,565	N/A	218,565
N/A	State Retirement Contribution			-	40,970	N/A	40,970	40,970	N/A	40,970
N/A	State Health Plan Reserve				49,334	N/A	49,334	49,334	N/A	49,334
Total		\$144,601,997	\$106,199,843	\$38,402,154	\$308,869	\$0	\$308,869	\$144,910,866	\$106,199,843	\$38,711,023

Summary of General Fund Appropriations Fiscal Year 2018-19 2017 Legislative Session

Vocati	onal Rehabilitation									
Budge	t Code 14480	Base Budget			Legislative Changes			Revised Budget		
Fund				Net			Net			Net
Code	Fund Name	Requirements	Receipts	Appropriation	Requirements	Receipts	Appropriation	Requirements	Receipts	Appropriation
	Service Support	8,787,302	6,466,222	2,321,080	-	-	-	8,787,302	6,466,222	2,321,080
1261	Access Outreach - VR and IL Client Advocacy and As	372,704	372,704	-	-	-	-	372,704	372,704	-
1263	Outreach - Service Access Grant	299,400	299,400		-	-		299,400	299,400	-
1452	Adults Home Support - Independent Living - Rehabilita	16,883,030	3,544,805	13,338,225	-	-	-	16,883,030	3,544,805	13,338,225
1470	Assistive Technology Equipment Loan	1,765,548	803,207	962,341	-	-	-	1,765,548	803,207	962,341
1480	Vocational Rehabilitation - Employment Services	115,597,251	93,799,330	21,797,921	-	-	-	115,597,251	93,799,330	21,797,921
1991	Indirect Reserve	947,325	947,325		-	-	-	947,325	947,325	-
				-						
Undes	ignated Items			-						
N/A	Compensation Increase Reserve			-	218,565	N/A	218,565	218,565	N/A	218,565
N/A	State Retirement Contribution			-	190,054	N/A	190,054	190,054	N/A	190,054
N/A	State Health Plan Reserve				104,540	N/A	104,540	104,540	N/A	104,540
Total		\$144,652,560	\$106,232,993	\$38,419,567	\$513,159	\$0	\$513,159	\$145,165,719	\$106,232,993	\$38,932,726

Summary of General Fund Total Requirement FTE

Fiscal Year 2017-18 2017 Legislative Session

Vocati	onal Rehabilitation				
Budge	t Code 14480	<u>Base</u>	Legislative C	Revised	
Fund Code	Fund Name	Total Requirements	Net Appropriation	Receipts	Total Requirements
1110	Service Support	76.76	-	-	76.76
1261	Access Outreach - VR & IL Client Advocacy a& Assistance	4.00	-	-	4.00
1452	Adults Home Support - Ind Living - Rehabilitation	67.00	-	-	67.00
1470	Assistive Technology Equipment Loan	18.00	-	-	18.00
1480	Vocational Rehabilitation - Employment Services	819.50	-	-	819.50
Total F	TE	985.25	-	-	985.25

Summary of General Fund Total Requirement FTE

Fiscal Year 2018-19 2017 Legislative Session

Vocati	onal Rehabilitation				
Budge	Budget Code 14480		Legislative	Revised	
Fund Code	Fund Name	Total Requirements	Net Appropriation	Receipts	Total Requirements
1110	Service Support	76.76	-	=	76.76
1261	Access Outreach - VR & IL Client Advocacy a& Assistance	4.00	-	-	4.00
1452	Adults Home Support - Ind Living - Rehabilitation	67.00	-	-	67.00
1470	Assistive Technology Equipment Loan	18.00	-	-	18.00
1480	Vocational Rehabilitation - Employment Services	819.50	-	-	819.50
Total F	TE	985.25	-	-	985.25

GEI	NERAL	. FUND	
17-18 02,154		FY 18-19 \$38,419,567	
18,565	R	\$218,565	R
40,970	R	\$190,054	R
19,334	R	\$104,540	R

	FY 17-18		FY 18-19	
Recommended Base Budget	\$38,402,154		\$38,419,567	
Legislative Changes				
(7.0) Division of Vocational Rehabilitation				
86 Compensation Increase Reserve Fund Code: N/A	\$218,565	R	\$218,565	R
Provides funding for a salary increase equal to the greater of 1.5% of an employee's base salary or \$750. Total revised net appropriations for State and local employee salaries are \$12 billion in FY 2017-18 and \$12.2 billion in FY 2018-19.				
87 State Retirement Contributions Fund Code: N/A	\$40,970	R	\$190,054	R
Increases the State's contribution for members of the Teachers' and State Employees' Retirement System (TSERS) to fund the actuarially determined contribution and increased retiree medical premiums supported by the General Fund for the 2017-19 fiscal biennium. The revised net General Fund appropriation for TSERS statewide is \$1.7 billion in FY 2017-18 and \$1.8 billion in FY 2018-19, an increase of \$33.5 million for FY 2017-18 and \$169.6 million for FY 2018-19.				
88 State Health Plan Fund Code: N/A	\$49,334	R	\$104,540	R
Provides additional funding to continue health benefit coverage for enrolled active employees supported by the General Fund for the 2017-19 fiscal biennium. The revised net General Fund appropriation for enrolled active employees statewide is \$1.5 billion in FY 2017-18 and FY 2018-19, an increase of \$52.2 million for FY 2017-18 and \$110.7 million for FY 2018-19.				
Total Legislative Changes	\$308,869	R	\$513,159	R
Total Position Changes				
Revised Budget	\$38,711,023		\$38,932,726	

Division of Health Service Regulation Budget Code 14470

General Fund Budget		
	FY 2017-18	FY 2018-19
Base Budget		
Requirements	\$68,617,712	\$68,617,712
Receipts	\$51,171,185	\$51,171,185
Net Appropriation	\$17,446,527	\$17,446,527
Legislative Changes		
Requirements	\$1,245,485	\$2,095,462
Receipts	\$253,913	\$489,545
Net Appropriation	\$991,572	\$1,605,917
Revised Budget		
Requirements	\$69,863,197	\$70,713,174
Receipts	\$51,425,098	\$51,660,730
Net Appropriation	\$18,438,099	\$19,052,444
General Fund FTE		
Base Budget	569.50	569.50
Legislative Changes	7.00	14.00
Revised Budget	576.50	583.50

Summary of General Fund Appropriations Fiscal Year 2017-18 2017 Legislative Session

Divisi	on of Health Service Regulation										
	et Code 14470		Base Budget			Legislative Changes			Revised Budget		
Fund				Net			Net				
Code	Fund Name	Requirements	Receipts	Appropriation	Requirements	Receipts	Appropriation	Requirements	Receipts	Net Appropriation	
1110	Service Support	4,748,736	3,242,504	1,506,232	-	-	-	4,748,736	3,242,504	1,506,232	
1151	Acute and Home Care Licensure and Certification	4,303,649	4,062,437	241,212	309,636	116,184	193,452	4,613,285	4,178,621	434,664	
1152	Nursing Home and Adult Care Licensure and Certification	17,139,631	12,152,169	4,987,462	326,837	137,729	189,108	17,466,468	12,289,898	5,176,570	
1153	Construction	6,477,729	4,897,348	1,580,381	-	-	-	6,477,729	4,897,348	1,580,381	
1154	Health Care Personnel Registry	4,703,698	3,659,028	1,044,670	-	-	-	4,703,698	3,659,028	1,044,670	
1155	Jails and Detention Centers Inspections	167,716		167,716	-	-	-	167,716	-	167,716	
1156	Regulatory - Mental Health Licensure and Certification	6,772,684	4,567,207	2,205,477	-	-	-	6,772,684	4,567,207	2,205,477	
1157	Radiation Protection	4,966,581	4,966,581	-	-	-	-	4,966,581	4,966,581	-	
1161	Preparedness - Statewide Health Planning	2,495,405	2,616	2,492,789	-	-	-	2,495,405	2,616	2,492,789	
1162	Preparedness - Hospital Preparedness	11,685,319	11,685,319	-	-	-	-	11,685,319	11,685,319	-	
1163	Preparedness - Local Emergency Medical Services	3,885,360	664,772	3,220,588	210,000	-	210,000	4,095,360	664,772	3,430,588	
1991	Indirect Reserve	1,271,204	1,271,204	-	-	-	-	1,271,204	1,271,204	-	
				-							
Unde	signated Items			-							
	Compensation Increase Reserve			-	292,990	N/A	292,990	292,990	N/A	292,990	
	State Retirement Contribution			-	54,930	N/A	54,930	54,930	N/A	54,930	
	State Health Plan Reserve	-	-	-	51,092	N/A	51,092	51,092	N/A	51,092	
Total		\$68,617,712	\$51,171,185	\$17,446,527	\$1,245,485	\$253,913	\$991,572	\$69,863,197	\$51,425,098	\$18,438,099	

Summary of General Fund Appropriations Fiscal Year 2018-19 2017 Legislative Session

Division of Health Servi	ce Regulation										
Budget Code 14470			Base Budget			Legislative Changes			Revised Budget		
Fund				Net			Net				
Code Fund Name		Requirements	Receipts	Appropriation	Requirements	Receipts	Appropriation	Requirements	Receipts	Net Appropriation	
1110 Service Support		4,748,736	3,242,504	1,506,232	-	-	-	4,748,736	3,242,504	1,506,232	
1151 Acute and Home	Care Licensure and Certification	4,303,649	4,062,437	241,212	610,522	232,367	378,155	4,914,171	4,294,804	619,367	
1152 Nursing Home an	d Adult Care Licensure and Certification	17,139,631	12,152,169	4,987,462	618,870	257,178	361,692	17,758,501	12,409,347	5,349,154	
1153 Construction		6,477,729	4,897,348	1,580,381	-	-	-	6,477,729	4,897,348	1,580,381	
1154 Health Care Person	onnel Registry	4,703,698	3,659,028	1,044,670	-	-	-	4,703,698	3,659,028	1,044,670	
1155 Jails and Detention	n Centers Inspections	167,716		167,716	-	-	-	167,716	-	167,716	
1156 Regulatory - Ment	al Health Licensure and Certification	6,772,684	4,567,207	2,205,477	-	-	-	6,772,684	4,567,207	2,205,477	
1157 Radiation Protecti	on	4,966,581	4,966,581	-	-	-	-	4,966,581	4,966,581	-	
1161 Preparedness - S	tatewide Health Planning	2,495,405	2,616	2,492,789	-	-	-	2,495,405	2,616	2,492,789	
1162 Preparedness - H	ospital Preparedness	11,685,319	11,685,319	-	-	-	-	11,685,319	11,685,319	-	
1163 Preparedness - Lo	ocal Emergency Medical Services	3,885,360	664,772	3,220,588	210,000	-	210,000	4,095,360	664,772	3,430,588	
1991 Indirect Reserve		1,271,204	1,271,204	-	-	-	-	1,271,204	1,271,204	-	
				-							
Undesignated Items				-							
N/A Compensation Inc	crease Reserve				292,990	N/A	292,990	292,990	N/A	292,990	
N/A State Retirement	Contribution			-	254,814	N/A	254,814	254,814	N/A	254,814	
N/A State Health Plan		-	-	1	108,266	N/A	108,266	108,266	N/A	108,266	
Total		\$68,617,712	\$51,171,185	\$17,446,527	\$2,095,462	\$489,545	\$1,605,917	\$70,713,174	\$51,660,730	\$19,052,444	

Summary of General Fund Total Requirement FTE Fiscal Year 2017-18 2017 Legislative Session

Divisio	n of Health Service Regulation				
Budge	t Code 14470	<u>Base</u>	Legislative C	Revised	
Fund		Total	Net		Total
Code	Fund Name	Requirements	Appropriation	Receipts	Requirements
1110	Service Support	26.00	-	-	26.00
1151	Acute and Home Care Licensure and Certification	47.00	3.00	-	50.00
1152	Certification	199.00	4.00	-	203.00
1153	Construction	55.00	-	-	55.00
1154	Health Care Personnel Registry	50.00	-	-	50.00
1155	Jails and Detention Centers Inspections	2.00	-	-	2.00
1156	Certification	76.00	-	-	76.00
1157	Radiation Protection	48.50	-	-	48.50
1161	Preparedness - Statewide Health Planning	23.00	-	-	23.00
1162	Preparedness - Hospital Preparedness	11.00	-	-	11.00
1163	Preparedness - Local Emergency Medical Services	32.00	-	-	32.00
Total FTE		569.50	7.00	-	576.50

Summary of General Fund Total Requirement FTE Fiscal Year 2018-19 2017 Legislative Session

Divisio	n of Health Service Regulation				
Budge	t Code 14470	<u>Base</u>	Legislative	e Changes_	Revised
Fund		Total	Net		Total
Code	Fund Name	Requirements	Appropriation	Receipts	Requirements
1110	Service Support	26.00	-	-	26.00
1151	Acute and Home Care Licensure and Certification	47.00	7.00	-	54.00
1152	Certification	199.00	7.00	-	206.00
1153	Construction	55.00	-	-	55.00
1154	Health Care Personnel Registry	50.00	-	-	50.00
1155	Jails and Detention Centers Inspections	2.00	-	-	2.00
1156	Certification	76.00	-	-	76.00
1157	Radiation Protection	48.50	-	-	48.50
1161	Preparedness - Statewide Health Planning	23.00	-	-	23.00
1162	Preparedness - Hospital Preparedness	11.00	-	-	11.00
1163	Preparedness - Local Emergency Medical Services	32.00	-	-	32.00
Total F	TE	569.50	14.00	-	583.50

Health and Human Services

GENERAL FUND

Recommended Base Budget	FY 17-18 \$17,446,527		FY 18-19 \$17,446,527	
Legislative Changes				
(8.0) Division of Health Service Regulation				
89 Compensation Increase Reserve Fund Code: N/A	\$292,990	R	\$292,990	R
Provides funding for a salary increase equal to the greater of 1.5% of an employee's base salary or \$750. Total revised net appropriations for State and local employee salaries are \$12 billion in FY 2017-18 and \$12.2 billion in FY 2018-19.				
90 State Retirement Contributions Fund Code: N/A	\$54,930	R	\$254,814	R
Increases the State's contribution for members of the Teachers' and State Employees' Retirement System (TSERS) to fund the actuarially determined contribution and increased retiree medical premiums supported by the General Fund for the 2017-19 fiscal biennium. The revised net General Fund appropriation for TSERS statewide is \$1.7 billion in FY 2017-18 and \$1.8 billion in FY 2018-19, an increase of \$33.5 million for FY 2017-18 and \$169.6 million for FY 2018-19.				
91 State Health Plan Fund Code: N/A	\$51,092	R	\$108,266	R
Provides additional funding to continue health benefit coverage for enrolled active employees supported by the General Fund for the 2017-19 fiscal biennium. The revised net General Fund appropriation for enrolled active employees statewide is \$1.5 billion in FY 2017-18 and FY 2018-19, an increase of \$52.2 million for FY 2017-18 and \$110.7 million for FY 2018-19.				

Senate Appropriations Committee on Health and Human Services

FY 17-18

FY 18-19

92 Adult and Acute Care Inspections

Fund Code: 1151, 1152

\$372,380 R \$729,667 R \$10,180 NR \$10,180 NR 7.00 14.00

Provides funding to increase staff in the Acute and Home Care Section and the Adult Care Section to improve timeliness of inspections of various facilities, including hospitals, hospices, home care agencies, Ambulatory Surgical Centers, End Stage Renal Disease facilities and adult and family care homes. The additional positions will assist in meeting the Center for Medicare and Medicaid Services requirements for inspecting certain facilities. The revised net appropriation for Fund 1151, Acute and Home Care Licensure and Certification, is \$434,664 in FY 2017-18 and \$619,367 in FY 2018-19 and for Fund 1152, Nursing Home and Adult Care Licensure and Certification is \$5.2 million in FY 2017-18 and \$5.3 million in FY 2018-19.

The following positions are established:

FY 2017-18

Fund 1151

1 Nurse Consultant J \$70,000 1 Nurse Consultant C \$60,000 1 Processing Assistant IV \$33,619

Fund 1152

1 Facility Survey Consultant I \$56,000 1 Nurse Consultant J \$64,000 1 Nurse Consultant C \$60,000 1 Facility Branch Manager \$72,000

FY 2018-19

Fund 1151

4 Nurse Consultant C \$60,000

Fund 1152

1 Facility Survey Consultant I \$56,000 2 Nurse Consultant C \$60,000

93 Community Paramedicine Pilot Project

Fund Code: 1163 \$210,000 NR \$210,000 NR

Provides funds to continue the New Hanover Regional Medical Center EMS pilot to expand the role of paramedics to allow them to divert persons to community-based initiatives designed to avoid nonemergency use of hospital emergency departments. The revised net appropriation for the Community Paramedicine Pilot Project is \$210,000 in each year of the biennium.

Senate Appropriations Committee on Health and Human Services	FY 17-18	FY 18-19	
Total Legislative Changes	\$771,392 R	\$1,385,737 R	
	\$220,180 NR	\$220,180 NR	
Total Position Changes	7.00	14.00	
Revised Budget	\$18,438,099	\$19,052,444	

Division of Medical Assistance Budget Code 14445

General Fu	ınd Budget	
	FY 2017-18	FY 2018-19
Base Budget		
Requirements	\$14,253,706,179	\$14,253,706,349
Receipts	\$10,568,910,124	\$10,568,910,209
Net Appropriation	\$3,684,796,055	\$3,684,796,140
Legislative Changes		
Requirements	\$43,181,231	\$387,116,739
Receipts	\$39,964,589	\$269,054,138
Net Appropriation	\$3,216,642	\$118,062,601
Revised Budget		
Requirements	\$14,296,887,410	\$14,640,823,088
Receipts	\$10,608,874,713	\$10,837,964,347
Net Appropriation	\$3,688,012,697	\$3,802,858,741
General	Fund FTE	
Base Budget	416.51	416.51
Legislative Changes	0.00	0.00
Revised Budget	416.51	416.51

Summary of General Fund Appropriations Fiscal Year 2017-18 2017 Legislative Session

Divisio	Division of Medical Assistance									
Budget Code 14445 Base Budget			<u>Le</u>	gislative Change	<u>s</u>		Revised Budget			
Fund				Net			Net			
Code	Fund Name	Requirements	Receipts	Appropriation	Requirements	Receipts	Appropriation	Requirements	Receipts	Net Appropriation
1101	Medical Assistance Administration	41,789,996	24,202,829	17,587,167	-	-	-	41,789,996	24,202,829	17,587,167
1102	Contracts and Agreements	146,950,173	109,403,441	37,546,732	6,208,404	4,656,303	1,552,101	153,158,577	114,059,744	39,098,833
	Health Information Technology	55,235,572	54,704,435	531,137	-		-	55,235,572	54,704,435	531,137
1310	Medical Assistance Payments	12,272,598,208	8,159,249,303	4,113,348,905	350,794,619	362,820,424	(12,025,805)	12,623,392,827	8,522,069,727	4,101,323,100
1311	Community Care North Carolina	208,672,077	141,360,178	67,311,899	(191,187)	3,322,252	(3,513,439)	208,480,890	144,682,430	63,798,460
1320	Medical Assistance Cost Settlements	348,061,840	337,059,826	11,002,014	(60,298,642)	(73,204,780)	12,906,138	287,763,198	263,855,046	23,908,152
1330	Payment Adjustments	(97,495,734)	(71,133,698)	(26,362,036)	13,355,774	15,419,818	(2,064,044)	(84,139,960)	(55,713,880)	(28,426,080)
1331	Rebates	(1,188,015,970)	(797,092,021)	(390,923,949)	(46,470,819)	(43,064,052)	(3,406,767)	(1,234,486,789)	(840,156,073)	(394,330,716)
1337	Consolidated Supplemental Hospital Payments	2,465,910,017	2,611,155,831	(145,245,814)	(159,087,280)	(188,579,174)	29,491,894	2,306,822,737	2,422,576,657	(115,753,920)
1910	Reserves and Transfers	-	-	-	(61,406,202)	(41,406,202)	(20,000,000)	(61,406,202)	(41,406,202)	(20,000,000)
Undes	 ignated Items			-						
N/A	Compensation Increase Reserve			-	202,899		202,899	202,899		202,899
N/A	State Retirement Contribution			-	38,012		38,012	38,012		38,012
N/A	State Health Plan Reserve			-	35,653		35,653	35,653	-	35,653
Total		\$14,253,706,179	\$10,568,910,124	\$3,684,796,055	\$43,181,231	\$39,964,589	\$3,216,642	\$14,296,887,410	\$10,608,874,713	\$3,688,012,697

Summary of General Fund Appropriations Fiscal Year 2018-19 2017 Legislative Session

Division of Medical Assistance										
Budge	t Code 14445		Base Budget		<u>Le</u>	gislative Change	<u>s</u>	Revised Budget		
Fund				Net			Net			
Code	Fund Name	Requirements	Receipts	Appropriation	Requirements	Receipts	Appropriation	Requirements	Receipts	Net Appropriation
1101	Medical Assistance Administration	41,790,166	24,202,914	17,587,252	-	-	-	41,790,166	24,202,914	17,587,252
1102	Contracts and Agreements	146,950,173	109,403,441	37,546,732	8,945,366	6,709,025	2,236,341	155,895,539	116,112,466	39,783,073
1103	Health Information Technology	55,235,572	54,704,435	531,137	-	-	-	55,235,572	54,704,435	531,137
1310	Medical Assistance Payments	12,272,598,208	8,159,249,303	4,113,348,905	788,375,270	662,913,371	125,461,899	13,060,973,478	8,822,162,674	4,238,810,804
1311	Community Care North Carolina	208,672,077	141,360,178	67,311,899	5,524,073	7,673,653	(2,149,580)	214,196,150	149,033,831	65,162,319
1320	Medical Assistance Cost Settlements	348,061,840	337,059,826	11,002,014	(48,738,476)	(60,757,710)	12,019,234	299,323,364	276,302,116	23,021,248
1330	Payment Adjustments	(97,495,734)	(71,133,698)	(26,362,036)	13,355,774	14,971,238	(1,615,464)	(84,139,960)	(56,162,460)	(27,977,500)
1331	Rebates	(1,188,015,970)	(797,092,021)	(390,923,949)	(122,106,778)	(93,168,032)	(28,938,746)	(1,310,122,748)	(890,260,053)	(419,862,695)
1337	Consolidated Supplemental Hospital Payments	2,465,910,017	2,611,155,831	(145,245,814)	(197,287,073)	(227,881,205)	30,594,132	2,268,622,944	2,383,274,626	(114,651,682)
1910	Reserves and Transfers	=	-	-	(61,406,202)	(41,406,202)	(20,000,000)	(61,406,202)	(41,406,202)	(20,000,000)
Undes	ignated Items									
N/A	Compensation Increase Reserve		N/A		202,899	N/A	202,899	202,899	N/A	202,899
	State Retirement Contribution		N/A		176,335	N/A	176,335	176,335	N/A	176,335
N/A	State Health Plan Reserve			=	75,551	N/A	75,551	75,551	N/A	75,551
Total		\$14,253,706,349	\$10,568,910,209	\$3,684,796,140	\$387,116,739	\$269,054,138	\$118,062,601	\$14,640,823,088	\$10,837,964,347	\$3,802,858,741

Summary of General Fund Total Requirement FTE Fiscal Year 2017-18 2017 Legislative Session

Divisio	n of Medical Assistance				
Budget Code 14445		<u>Base</u>	Base Legislative Changes		
Fund Code	Fund Name	Total Requirements	Net Appropriation	Receipts	Total Requirements
	Medical Assistance Administration Health Information Technology	404.51 12.00	-	-	404.51 12.00
Total F	TE	416.51	-	-	416.51

Summary of General Fund Total Requirement FTE Fiscal Year 2018-19 2017 Legislative Session

Divisio	on of Medical Assistance				
Budget Code 14445		<u>Base</u>	Base Legislative Changes		
Fund Code	Fund Name	Total Requirements	Net Appropriation	Receipts	Total Requirements
1101 1103	Medical Assistance Administration Health Information Technology	404.51 12.00	-	-	404.51 12.00
1.00		12.00			12.00
Total F	TE	416.51	-	-	416.51

Health and Human Services

GF	=N	FI	RA		FI	IN	חו
O.	_17	_	\sim	_	ı	JIN	ı

Reco	ommended Base Budget	FY 17-18 \$3,684,796,055		FY 18-19 \$3,684,796,140	
	Legislative Changes				
(9.0)	Division of Medical Assistance				
94	Compensation Increase Reserve Fund Code: N/A	\$202,899	R	\$202,899	R
	Provides funding for a salary increase equal to the greater of 1.5% of an employee's base salary or \$750. Total revised net appropriations for State and local employee salaries are \$12 billion in FY 2017-18 and \$12.2 billion in FY 2018-19.				
95	State Retirement Contributions Fund Code: N/A	\$38,012	R	\$176,335	R
	Increases the State's contribution for members of the Teachers' and State Employees' Retirement System (TSERS) to fund the actuarially determined contribution and increased retiree medical premiums supported by the General Fund for the 2017-19 fiscal biennium. The revised net General Fund appropriation for TSERS statewide is \$1.7 billion in FY 2017-18 and \$1.8 billion in FY 2018-19, an increase of \$33.5 million for FY 2017-18 and \$169.6 million for FY 2018-19.				
96	State Health Plan Fund Code: N/A	\$35,653	R	\$75,551	R
	Provides additional funding to continue health benefit coverage for enrolled active employees supported by the General Fund for the 2017-19 fiscal biennium. The revised net General Fund appropriation for enrolled active employees statewide is \$1.5 billion in FY 2017-18 and FY 2018-19, an increase of \$52.2 million for FY 2017-18 and \$110.7 million for FY 2018-19.				
97	Medicaid Rebase Fund Code: 1310, 1311, 1320, 1330, 1331, 1337	\$66,152,086 (\$62,390,752)	R NR	\$174,982,753 (\$62,390,752)	R NR
	Provides funding for changes in utilization, enrollment, enrollment				

\$3,802,403,956 in FY 2018-19.

mix and prices in the Medicaid base budget. The revised net appropriation for the Division of Medical Assistance from all actions in this report is \$3,687,736,133 in FY 2017-18 and

		_		
Senate Appropriations Committee on Health and Human Services	FY 17-18		FY 18-19	
98 LME/MCO Intergovernmental Transfer Fund Code: 1310	(\$17,736,485)	R	(\$18,028,217)	R
Adjusts the budget to reflect LME/MCO intergovernmental transfers on a recurring basis in each year of the biennium to fund a portion of the State's Medicaid spending for behavioral health services. The revised net appropriation for the Division of Medical Assistance Fund 1310 from all actions in this report is \$4,101,323,100 in FY 2017-18 and \$4,238,810,804 in FY 2018-19.				
99 Developmental Disability Innovation Waiver Slots Fund Code: 1310	\$2,583,360	R	\$5,166,720	R
Provides 250 additional Developmental Disability Innovations Waiver slots effective January 1, 2018. The revised net appropriation for the Division of Medical Assistance Fund 1310 from all actions in this report is \$4,101,323,100 in FY 2017-18 and \$4,238,810,804 in FY 2018-19.				
100 NC TRACKS Changes and Enhancements Fund Code: 1102	\$1,552,101	NR	\$2,236,341	NR
Provides funding for programming the NC TRACKS claims payment system to support critical rate changes, prior approval contracts, improved claims processing and related changes. The revised net appropriation for the Division of Medical Assistance Fund 1102 is \$39,098,833 in FY 2017-18 and \$39,783,073 in FY 2018-19.				
101 Personal Care Services Rate Fund Code: 1310	\$2,650,768	R	\$5,511,971	R
Increases personal care services rate to an effective hourly rate of				

Increases personal care services rate to an effective hourly rate of \$15.76 from an effective rate of \$15.52 per hour for services occurring after December 31, 2017. The revised net appropriation for the Division of Medical Assistance Fund 1310 from all actions in this report is \$4,101,323,100 in FY 2017-18 and \$4,238,810,804 in FY 2018-19.

Senate Appropriations Committee on Health and Human Services	FY 17-18		FY 18-19	
102 Child Medical Evaluation Program Fund Code: 1310	\$129,000	R	\$129,000	R
Increases funding for the Child Medical Evaluation Program (CMEP) in the Division of Medical Assistance to increase the rate paid for medical consultations for children who are Medicaid eligible to the regional average of \$575. The program pays for medical evaluations for children who may have been subjected to physical and sexual abuse. Funding is also provided in the Division of Social Services budget. The revised net appropriation for the Division of Medical Assistance Fund 1310 from all actions in this report is \$4,101,323,100 in FY 2017-18 and \$4,238,810,804 in FY 2018-19.				
103 Graduate Medical Education Fund Code: 1310	\$30,000,000	R	\$30,000,000	R
Reinstates funding to maintain the graduate medical education add on to the inpatient hospital DRG payment effective July 1, 2017. The revised net appropriation for the Division of Medical Assistance Fund 1310 from all actions in this report is \$4,101,323,100 in FY 2017-18 and \$4,238,810,804 in FY 2018-19.				
104 Management Flexibility Reduction Fund Code: 1910	(\$20,000,000)	R	(\$20,000,000)	R
Directs the Department to identify reductions that may include changes in contract, rates, reimbursement methodologies, clinical policies or services to reduce spending by \$20 million on a recurring basis. The revised net appropriation for the Division of Medical Assistance Fund 1910 from all actions in this report is (\$20,000,000) in FY 2017-18 and (\$20,000,000) in FY 2018-19.				
Total Legislative Changes	\$64,055,293	R	\$178,217,012	R
	(\$60,838,651)	NR	(\$60,154,411)	NR
Total Position Changes				
Revised Budget	\$3,688,012,697	•	\$3,802,858,741	

NC Health Choice Budget Code 14446

General Fund Budget		
	FY 2017-18	FY 2018-19
Base Budget	•	.
Requirements	\$184,098,555	\$184,098,555
Receipts	\$140,651,619	\$140,651,619
Net Appropriation	\$43,446,936	\$43,446,936
Legislative Changes		
Requirements	\$797	\$1,313
Receipts	\$42,988,656	\$43,052,011
Net Appropriation	(\$42,987,859)	(\$43,050,698)
Revised Budget		
Requirements	\$184,099,352	\$184,099,868
Receipts	\$183,640,275	\$183,703,630
Net Appropriation	\$459,077	\$396,238
General Fund FTE		
Base Budget	2.00	2.00
Legislative Changes	0.00	0.00
Revised Budget	2.00	2.00

Summary of General Fund Appropriations Fiscal Year 2017-18 2017 Legislative Session

NC Health Choice										
Budget Code 14446		Base Budget			Legislative Changes			Revised Budget		
Fund				Net			Net			
Code	Fund Name	Requirements	Receipts	Appropriation	Requirements	Receipts	Appropriation	Requirements	Receipts	Net Appropriation
1101	Health Choice Administration	172,504	171,264	1,240	-	-	-	172,504	171,264	1,240
1102	Contracts and Agreements	1,880,000	1,868,156	11,844	-	-	-	1,880,000	1,868,156	11,844
1310	Health Choice Payments	177,621,855	135,837,457	41,784,398	-	41,145,574	(41,145,574)	177,621,855	176,983,031	638,824
1311	Community Care North Carolina	8,034,131	6,159,812	1,874,319	-	1,843,082	(1,843,082)	8,034,131	8,002,894	31,237
1320	Settlements	(2,790,285)	(2,790,285)		-	-	-	(2,790,285)	(2,790,285)	-
1330	Payment Adjustments	(417,348)	(298,060)	(119,288)	-	-	-	(417,348)	(298,060)	(119,288)
1331	Rebates	(402,302)	(296,725)	(105,577)	=	-	-	(402,302)	(296,725)	(105,577)
Unde	signated Items			-						
N/A	Compensation Increase Reserve			-	583	N/A	583	583	N/A	583
N/A	State Retirement Contribution			-	109	N/A	109	109	N/A	109
N/A	State Health Plan Reserve	-	-	-	105	N/A	105	105	N/A	105
Total		\$184,098,555	\$140,651,619	\$43,446,936	\$797	\$42,988,656	(\$42,987,859)	\$184,099,352	\$183,640,275	\$459,077

Summary of General Fund Appropriations Fiscal Year 2018-19 2017 Legislative Session

NC He	ealth Choice									
Budget Code 14446		Base Budget			Legislative Changes			Revised Budget		
Fund				Net			Net		·	
Code	Fund Name	Requirements	Receipts	Appropriation	Requirements	Receipts	Appropriation	Requirements	Receipts	Net Appropriation
1101	Health Choice Administration	172,504	171,264	1,240	-	-	-	172,504	171,264	1,240
1102	Contracts and Agreements	1,880,000	1,868,156	11,844	-	-	-	1,880,000	1,868,156	11,844
1310	Health Choice Payments	177,621,855	135,837,457	41,784,398	-	41,206,213	(41,206,213)	177,621,855	177,043,670	578,185
1311	Community Care North Carolina	8,034,131	6,159,812	1,874,319	-	1,845,798	(1,845,798)	8,034,131	8,005,610	28,521
1320	Settlements	(2,790,285)	(2,790,285)	-				(2,790,285)	(2,790,285)	-
1330	Payment Adjustments	(417,348)	(298,060)	(119,288)	-	-	-	(417,348)	(298,060)	(119,288)
1331	Rebates	(402,302)	(296,725)	(105,577)	-	-	-	(402,302)	(296,725)	(105,577)
	signated Items		-	-						
N/A	Compensation Increase Reserve				583	N/A	583	583	N/A	583
N/A	State Retirement Contribution				507	N/A	507	507	N/A	507
N/A	State Health Plan Reserve			-	223	N/A	223	223	N/A	223
Total		\$184,098,555	\$140,651,619	\$43,446,936	\$1,313	\$43,052,011	(\$43,050,698)	\$184,099,868	\$183,703,630	\$396,238

Summary of General Fund Total Requirement FTE Fiscal Year 2017-18 2017 Legislative Session

NC He	alth Choice				
Budget Code 14446		<u>Base</u>	Legislative (Changes_	Revised
Fund Code	Fund Name	Total Requirements	Net Appropriation	Receipts	Total Requirements
1101	Health Choice Administration	2.00	-	-	2.00
Total F	TE	2.00	-	-	2.00

Summary of General Fund Total Requirement FTE Fiscal Year 2018-19 2017 Legislative Session

NC He	alth Choice					
Budget Code 14446		<u>Base</u>	<u>Legislativ</u>	e Changes	Revised	
Fund Code	Fund Name	Total Requirements	Net Appropriation	Receipts	Total Requirements	
1101	Health Choice Administration	2.00	-		2.00	
Total FTE		2.00	-	-	2.00	

Health and Human Services

GENERAL FUND

Recommended Base Budget	FY 17-18 \$43,446,936		FY 18-19 \$43,446,936	
Legislative Changes				
(10.0) NC Health Choice				
105 Compensation Increase Reserve Fund Code: N/A	\$583	R	\$583	R
Provides funding for a salary increase equal to the greater of 1.5% of an employee's base salary or \$750. Total revised net appropriations for State and local employee salaries are \$12 billion in FY 2017-18 and \$12.2 billion in FY 2018-19.				
106 State Retirement Contributions Fund Code: N/A	\$109	R	\$507	R
Increases the State's contribution for members of the Teachers' and State Employees' Retirement System (TSERS) to fund the actuarially determined contribution and increased retiree medical premiums supported by the General Fund for the 2017-19 fiscal biennium. The revised net General Fund appropriation for TSERS statewide is \$1.7 billion in FY 2017-18 and \$1.8 billion in FY 2018-19, an increase of \$33.5 million for FY 2017-18 and \$169.6 million for FY 2018-19.				
107 State Health Plan Fund Code: N/A	\$105	R	\$223	R
Provides additional funding to continue health benefit coverage for enrolled active employees supported by the General Fund for the 2017-19 fiscal biennium. The revised net General Fund appropriation for enrolled active employees statewide is \$1.5 billion in FY 2017-18 and FY 2018-19, an increase of \$52.2 million for FY 2017-18 and \$110.7 million for FY 2018-19.				
108 NC Health Choice Match Rate Fund Code: 1310, 1311	(\$42,988,656)	NR	(\$43,052,011)	NR

Health and Human Services

Reduces net General Fund support for NC Health Choice due to an enhanced federal match rate included in the federal Affordable Care Act that is effective through September 30, 2019. The revised net appropriation for NC Health Choice services is \$458,280 in FY 2017-18 and \$394,925 in FY 2018-19.

Senate Appropriations Committee on Health and Human Services	FY 17-18	FY 18-19
Total Legislative Changes	\$797 R (\$42,988,656) NR	\$1,313 R (\$43,052,011) NR
Total Position Changes		
Revised Budget	\$459,077	\$396,238

Services for the Blind/Deaf/Hard of Hearing Budget Code 14450

General Fund Budget		
	FY 2017-18	FY 2018-19
Base Budget		
Requirements	\$44,560,621	\$44,560,621
Receipts	\$36,227,168	\$36,227,168
Net Appropriation	\$8,333,453	\$8,333,453
Legislative Changes		
Requirements	\$85,379	\$145,219
Receipts	\$0	\$0
Net Appropriation	\$85,379	\$145,219
Revised Budget		
Requirements	\$44,646,000	\$44,705,840
Receipts	\$36,227,168	\$36,227,168
Net Appropriation	\$8,418,832	\$8,478,672
General Fund FTE		
Base Budget	312.84	312.84
Legislative Changes	0.00	0.00
Revised Budget	312.84	312.84

Summary of General Fund Appropriations Fiscal Year 2017-18 2017 Legislative Session

Service	es for the Blind/Deaf/Hard of Hearing									
Budget	t Code 14450		Base Budget		<u>L</u>	egislative Change	es es		Revised Budget	
Fund				Net			Net			Net
Code	Fund Name	Requirements	Receipts	Appropriation	Requirements	Receipts	Appropriation	Requirements	Receipts	Appropriation
1110	Service Support	2,308,819	1,815,355	493,464	-	-	-	2,308,819	1,815,355	493,464
1261	Access and Outreach Deaf Community - Local Agency	3,061,463	3,061,463		-	-	-	3,061,463	3,061,463	•
1410	Deaf and Hard of Hearing - Client Services	11,987,092	11,987,092	-	-		-	11,987,092	11,987,092	•
	Medical Eye Care Services	2,567,215		2,567,215	-	-	-	2,567,215	-	2,567,215
1451	Independent Living Services - Chore and Adjustment S	5,762,160	4,393,831	1,368,329	-	-	-	5,762,160	4,393,831	1,368,329
1452	Independent Living Rehabilitation Services	1,604,014	927,009	677,005	-	-	-	1,604,014	927,009	677,005
1481	Vocational Rehabilitation - Employment	16,125,417	12,897,977	3,227,440	-	-	-	16,125,417	12,897,977	3,227,440
1482	Small Business Employment Services	898,265	898,265		-	-	-	898,265	898,265	•
1991	Federal Indirect Reserve	246,176	246,176		-	-	-	246,176	246,176	•
Undesi	ignated Items									
N/A	Compensation Increase Reserve			-	62,395	N/A	62,395	62,395	N/A	62,395
N/A	State Retirement Contribution				10,807	N/A	10,807	10,807	N/A	10,807
N/A	State Health Plan Reserve	-	-	-	12,177	N/A	12,177	12,177	N/A	12,177
			·							
Total		\$44,560,621	\$36,227,168	\$8,333,453	\$85,379	\$0	\$85,379	\$44,646,000	\$36,227,168	\$8,418,832

Health and Human Services

Summary of General Fund Appropriations Fiscal Year 2018-19 2017 Legislative Session

Service	es for the Blind/Deaf/Hard of Hearing									
Budge	t Code 14450		Base Budget Legislati			egislative Change	e <u>s</u>		Revised Budget	
Fund				Net			Net			Net
Code	Fund Name	Requirements	Receipts	Appropriation	Requirements	Receipts	Appropriation	Requirements	Receipts	Appropriation
1110	Service Support	2,308,819	1,815,355	493,464	-	-	-	2,308,819	1,815,355	493,464
1261	Access and Outreach Deaf Community - Local Agency	3,061,463	3,061,463	•	-	-		3,061,463	3,061,463	-
1410	Deaf and Hard of Hearing - Client Services	11,987,092	11,987,092		-	-		11,987,092	11,987,092	-
	Medical Eye Care Services	2,567,215	-	2,567,215	-	-	-	2,567,215	-	2,567,215
1451	Independent Living Services - Chore and Adjustment \$	5,762,160	4,393,831	1,368,329	-	-	-	5,762,160	4,393,831	1,368,329
1452	Independent Living Rehabilitation Services	1,604,014	927,009	677,005	-	-	-	1,604,014	927,009	677,005
1481	Vocational Rehabilitation - Employment	16,125,417	12,897,977	3,227,440	-	-	-	16,125,417	12,897,977	3,227,440
1482	Small Business Employment Services	898,265	898,265	-	-	-	-	898,265	898,265	-
1991	Federal Indirect Reserve	246,176	246,176	-	-	-	-	246,176	246,176	-
				-						
Undes	ignated Items			-						
N/A	Compensation Increase Reserve		N/A		69,284	N/A	69,284	69,284	N/A	69,284
N/A	State Retirement Contribution		N/A		50,131	N/A	50,131	50,131	N/A	50,131
N/A	State Health Plan Reserve	-	-	-	25,804	N/A	25,804	25,804	N/A	25,804
Total		\$44,560,621	\$36,227,168	\$8,333,453	\$145,219	\$0	\$145,219	\$44,705,840	\$36,227,168	\$8,478,672

Health and Human Services G 93

Summary of General Fund Total Requirement FTE Fiscal Year 2017-18 2017 Legislative Session

Servic	es for the Blind/Deaf/Hard of Hearing				
Budge	t Code 14450	Base	Legislative C	hanges	Revised
Fund Code	Fund Name	Total Requirements	Net Appropriation	Receipts	Total Requirements
1110	Service Support	20.00	-	-	20.00
1160	Deaf and Hard of Hearing - State Capacity Building	5.75	-	-	5.75
1261	Access and Outreach Deaf Community - Local Agence	10.00	-	-	10.00
1262	Access and Outreach Deaf Community - Citizens	9.00	-	-	9.00
1410	Deaf and Hard of Hearing - Client Services	17.00	-	-	17.00
1420	Medical Eye Care Services	7.00	-	-	7.00
1451	Independent Living Services - Chore and Adjustment	72.58	-	-	72.58
1452	Independent Living Rehabilitation Services	14.00	-	-	14.00
1481	Vocational Rehabilitation - Employment	145.51	-	-	145.51
1482	Small Business Employment Services	12.00	-	-	12.00
Total F	TE	312.84	-	-	312.84

Summary of General Fund Total Requirement FTE Fiscal Year 2018-19 2017 Legislative Session

Service	es for the Blind/Deaf/Hard of Hearing				
Budge	t Code 14450	<u>Base</u>	<u>Legislativ</u>	e Changes	Revised
Fund Code	Fund Name	Total Requirements	Net Appropriation	Receipts	Total Requirements
1110	Service Support	20.00	-	-	20.00
1160	Deaf and Hard of Hearing - State Capacity Building	5.75	-	-	5.75
1261	Access and Outreach Deaf Community - Local Agence	10.00	-	-	10.00
1262	Access and Outreach Deaf Community - Citizens	9.00	-	-	9.00
1410	Deaf and Hard of Hearing - Client Services	17.00	-	-	17.00
1420	Medical Eye Care Services	7.00	-	-	7.00
1451	Independent Living Services - Chore and Adjustment	72.58	-	-	72.58
1452	Independent Living Rehabilitation Services	14.00	-	-	14.00
1481	Vocational Rehabilitation - Employment	145.51	-	-	145.51
1482	Small Business Employment Services	12.00	-	-	12.00
Total F	TE	312.84	-	-	312.84

Health and Human Services		GEN	IERAL	_ FUND	
Reco	mmended Base Budget	FY 17-18 \$8,333,453		FY_18-19 \$8,333,453	
	Legislative Changes				
(11.0) Heari	Division of Services for the Blind and Services for the Deaf and Har	d of			
109	Compensation Increase Reserve Fund Code: N/A	\$57,642	R	\$57,642	R
	Provides funding for a salary increase equal to the greater of 1.5% of an employee's base salary or \$750. Total revised net appropriations for State and local employee salaries are \$12 billion in FY 2017-18 and \$12.2 billion in FY 2018-19.				
110	Compensation Increase Reserve - State Agency Teachers/School Based Administrators Fund Code: N/A	\$4,753	R	\$11,642	R
	Provides funding for salary increases provided to educators paid in accordance with the teacher salary schedule. Total revised net appropriations for State and local employee salaries are \$12 billion in FY 2017-18 and \$12.2 billion in FY 2018-19.				
111	State Retirement Contributions Fund Code: N/A	\$10,807	R	\$50,131	R
	Increases the State's contribution for members of the Teachers' and State Employees' Retirement System (TSERS) to fund the actuarially determined contribution and increased retiree medical premiums supported by the General Fund for the 2017-19 fiscal biennium. The revised net General Fund appropriation for TSERS statewide is \$1.7 billion in FY 2017-18 and \$1.8 billion in FY 2018-19, an increase of \$33.5 million for FY 2017-18 and \$169.6 million for FY 2018-19.				
112	State Health Plan Fund Code: N/A	\$12,177	R	\$25,804	R
	Provides additional funding to continue health benefit coverage for enrolled active employees supported by the General Fund for the 2017-19 fiscal biennium. The revised net General Fund appropriation for enrolled active employees statewide is \$1.5 billion in FY 2017-18 and FY 2018-19, an increase of \$52.2 million for FY 2017-18 and \$110.7 million for FY 2018-19.				

Senate Appropriations Committee on Health and Human Services	FY 17-18	FY 18-19
Total Legislative Changes	\$85,379 R	\$145,219 R
Total Position Changes		
Revised Budget	\$8,418,832	\$8,478,672

Division of Health Benefits Budget Code 14447

General Fund Budget		
	FY 2017-18	FY 2018-19
Base Budget		
Requirements	\$9,671,582	\$9,671,582
Receipts	\$0	\$0
Net Appropriation	\$9,671,582	\$9,671,582
Legislative Changes		
Requirements	\$71,080	\$115,118
Receipts	\$0	\$0
Net Appropriation	\$71,080	\$115,118
Revised Budget		
Requirements	\$9,742,662	\$9,786,700
Receipts	\$0	\$0
Net Appropriation	\$9,742,662	\$9,786,700
General Fund FTE		
Base Budget	28.00	28.00
Legislative Changes	0.00	0.00
Revised Budget	28.00	28.00

Summary of General Fund Appropriations Fiscal Year 2017-18 2017 Legislative Session

Division of Health Benefits

Budge	et Code 14447	<u>B</u>	ase Budge	<u>et</u>	<u>Legis</u>	slative Cha	nges	Re	vised Bud	get_
Fund				Net			Net			Net
Code	Fund Name	Requirements	Receipts	Appropriation	Requirements	Receipts	Appropriation	Requirements	Receipts	Appropriation
1101	Administration	9,671,582		9,671,582	-	-	-	9,671,582	-	9,671,582
				-						
Undes	ignated Items			-						
N/A	Compensation Increase Reserve			-	54,906	N/A	54,906	54,906	N/A	54,906
N/A	State Retirement Contribution			-	10,294	N/A	10,294	10,294	N/A	10,294
N/A	State Health Plan Reserve	-	-	-	5,880	N/A	5,880	5,880	N/A	5,880
Total		\$9,671,582	\$0	\$9,671,582	\$71,080	\$0	\$71,080	\$9,742,662	\$0	\$9,742,662

Health and Human Services

Summary of General Fund Appropriations Fiscal Year 2018-19 2017 Legislative Session

Division of Health Benefits

Budge	Budget Code 14447		ase Budge	<u>et</u>	Legislative Changes			Revised Budget		
Fund				Net			Net			Net
Code	Fund Name	Requirements	Receipts	Appropriation	Requirements	Receipts	Appropriation	Requirements	Receipts	Appropriation
1101	Health Choice Administration	9,671,582		9,671,582	-	-	-	9,671,582	-	9,671,582
Undes	ignated Items									
N/A	Compensation Increase Reserve				54,906	N/A	54,906	54,906	N/A	54,906
N/A	State Retirement Contribution				47,752	N/A	47,752	47,752	N/A	47,752
N/A	State Health Plan Reserve	-	-	-	12,460	N/A	12,460	12,460	N/A	12,460
Total	<u> </u>	\$9,671,582	\$0	\$9,671,582	\$115,118	\$0	\$115,118	\$9,786,700	\$0	\$9,786,700

Health and Human Services

Summary of General Fund Requirements FTE Fiscal Year 2017-18 2017 Legislative Session

Division of Health Benefits

Budget Code 14447	Base	Legislative C	<u>Changes</u>	Revised
Fund	Total	Net		Total
Code Fund Name	Requirements	Appropriation	Receipts	Requirements
1101 Health Choice Administration	28.00	-	-	28.00
Total FTE	28.00	-	-	28.00

Health and Human Services G 101

Summary of General Fund Requirements FTE Fiscal Year 2018-19 2017 Legislative Session

Division of Health Benefits


Budget Code 14447			Revised	
Fund	Total	Net		Total
Code Fund Name	Requirements	Appropriation	Receipts	Requirements
1101 Health Choice Administration	28.00	-	-	28.00
Total FTE	28.00	-	-	28.00

Health and Human Services G 102

Health and Human Services	GE	NERA	L FUND	
Recommended Base Budget	FY 17-18 \$9,671,582		FY 18-19 \$9,671,582	
Legislative Changes				
Health Benefits				
113 Compensation Increase Reserve Fund Code: N/A	\$54,906	R	\$54,906	R
Provides funding for a salary increase equal to the greater of 1.5% of an employee's base salary or \$750. Total revised net appropriations for State and local employee salaries are \$12 billion in FY 2017-18 and \$12.2 billion in FY 2018-19.				
114 State Retirement Contributions Fund Code: N/A	\$10,294	R	\$47,752	R
Increases the State's contribution for members of the Teachers' and State Employees' Retirement System (TSERS) to fund the actuarially determined contribution and increased retiree medical premiums supported by the General Fund for the 2017-19 fiscal biennium. The revised net General Fund appropriation for TSERS statewide is \$1.7 billion in FY 2017-18 and \$1.8 billion in FY 2018-19, an increase of \$33.5 million for FY 2017-18 and \$169.6 million for FY 2018-19.				
115 State Health Plan Fund Code: N/A	\$5,880	R	\$12,460	R
Provides additional funding to continue health benefit coverage for enrolled active employees supported by the General Fund for the 2017-19 fiscal biennium. The revised net General Fund appropriation for enrolled active employees statewide is \$1.5 billion in FY 2017-18 and FY 2018-19, an increase of \$52.2 million for FY 2017-18 and \$110.7 million for FY 2018-19.				
Total Legislative Changes	\$71,080	R	\$115,118	R
Total Position Changes				
Revised Budget	\$9,742,662		\$9,786,700	



Agriculture and Natural and Economic Resources Section H



Department of Agriculture and Consumer Services Budget Code 13700

	General Fund Budget								
	FY 2017-18	FY 2018-19							
Base Budget									
Requirements	\$174,507,551	\$174,509,551							
Receipts	\$55,537,775	\$55,537,775							
Net Appropriation	\$118,969,776	\$118,971,776							
Legislative Changes									
Requirements	\$8,513,399	\$6,140,101							
Receipts	\$0	\$0							
Net Appropriation	\$8,513,399	\$6,140,101							
Revised Budget									
Requirements	\$183,020,950	\$180,649,652							
Receipts	\$55,537,775	\$55,537,775							
Net Appropriation	\$127,483,175	\$125,111,877							
	General Fund FTE								
Base Budget	1,811.62	1,811.62							
Legislative Changes	(7.00)	(7.00)							
Revised Budget	1,804.62	1,804.62							

Summary of General Fund Appropriations Fiscal Year 2017-18 2017 Legislative Session

Depar	tment of Agriculture and Consumer Services									
Budge	et Code 13700		Base Budget		Leg	islative Chang	<u>ges</u>	<u> </u>	Revised Budget	
Fund				Net			Net			Net
	Fund Name	Requirements	Receipts	Appropriation	Requirements	Receipts	Appropriation	Requirements	Receipts	Appropriation
1011	General Administration	2,067,777	206,044	1,861,733	-	-	-	2,067,777	206,044	1,861,733
	Administrative Services	2,317,408	846,103	1,471,305	-	_	-	2,317,408	846,103	1,471,305
_	Public Affairs	468,763	-	468,763	-	_	-	468,763	-	468,763
	Human Resources	1,705,350	266,260	1,439,090	-	-	_	1,705,350	266,260	1,439,090
	Emergency Programs Division	1,901,180	337,776	1,563,404	-	-	-	1,901,180	337,776	1,563,404
	Internal Audit	283,564	85,732	197,832	-	_	_	283,564	85,732	197,832
	IT Services	2,169,414	301,539	1,867,875	-	-	_	2,169,414	301,539	1,867,875
	Markets	10,486,014	2,127,659	8.358.355	750.000	-	750.000	11,236,014	2.127.659	9.108.355
	Property and Construction	724,287	198,399	525,888	-	-	-	724,287	198,399	525,888
	Small Farms	284,450	46,789	237,661	(237,661)	-	(237,661)	46,789	46,789	-
	Agronomic Services	4,624,791	1,285,070	3,339,721	(201,001)	_	- (201,001)	4,624,791	1,285,070	3,339,721
	Federal - State Agricultural Statistics	1,083,404	177,149	906,255	-	-	_	1,083,404	177,149	906,255
	Commercial Feed and Pet Food	1,739,966	1.424.092	315.874	_	-	_	1,739,966	1.424.092	315.874
	Commercial Fertilizer Analysis	568,813		568,813	(65,169)	-	(65,169)	503,644		503,644
	Pesticide Control and Analysis	3,837,884	3,744,539	93,345	(00,100)	_	(00,100)	3,837,884	3,744,539	93,345
	Food, Drug, and Cosmetic Analysis	11,131,934	3,328,892	7,803,042	75,000	_	75,000	11,206,934	3,328,892	7,878,042
	Structural Pest	1,212,229	688,462	523,767	-			1,212,229	688,462	523,767
	Veterinary Services	13,023,012	2,571,182	10,451,830	12,056	_	12,056	13,035,068	2,571,182	10,463,886
	Meat and Poultry Inspection	8,331,783	4,184,769	4,147,014	12,000		12,000	8,331,783	4,184,769	4,147,014
	Weights and Measures Inspection	1,293,230	367,000	926,230	_		_	1,293,230	367,000	926,230
	Gasoline and Oil Inspection	5,478,971	5,478,971	320,200	_		_	5.478.971	5.478.971	320,200
	Seed and Fertilizer	1,508,972	807,024	701,948	-		_	1,508,972	807,024	701,948
	Plant Protection	5,651,208	2,298,581	3,352,627	_	_	_	5,651,208	2,298,581	3,352,627
	Research Stations - Operating	14,602,836	2,743,116	11,859,720	400,000		400,000	15,002,836	2,743,116	12,259,720
	NC Forest Service - Linville Gorge - ARRA	14,002,000	2,743,110	11,033,720				13,002,030	2,740,110	12,233,720
	Distribution of USDA Donations	6,287,393	3,918,932	2,368,461	_		_	6,287,393	3,918,932	2,368,461
	NC Forest Service	46,835,654	10,744,639	36,091,015	2,184,914		2,184,914	49,020,568	10,744,639	38,275,929
	NC Forest Service - Dare Bomb Range	1,409,455	1,409,455	30,031,013	2,104,914		2,104,314	1,409,455	1,409,455	30,273,323
	NC Forest Service - Young Offenders Program	1,170,094	200	1,169,894	_			1,170,094	200	1,169,894
	NC Forest Service - Federal Grants	2,607,183	2,607,183	1,109,094	-		-	2,607,183	2,607,183	1,105,054
	Soil and Water Conservation	13,708,901	2,035,091	11,673,810	250,000		250,000	13,958,901	2,035,091	11,923,810
	Reserves and Transfers	4,684,504	2,000,091	4,684,504	3,163,335		3,163,335	7,847,839	2,000,091	7,847,839
1990	Indirect Cost - Reserve	1.307.127	1.307.127	4,004,004	3,103,335		3,103,333	1.307.127	1.307.127	1,041,039
1991	Indirect Cost - Neserve	1,307,127	1,307,127	<u>-</u>	-	-		1,307,127	1,307,127	
Undes	ignated									
	Compensation Increase Reserve	-	-	-	1,477,098	-	1,477,098	1,477,098	-	1,477,098
N/A	State Retirement Contributions	-	-	-	223,386	-	223,386	223,386	-	223,386
N/A	State Health Plan Reserve	-	-	-	280,440	-	280,440	280,440	-	280,440
					·		·	·		
			-							
Total		\$174,507,551	\$55,537,775	\$118,969,776	\$8,513,399	\$0	\$8,513,399	\$183,020,950	\$55,537,775	\$127,483,175

Summary of General Fund Appropriations Fiscal Year 2018-19 2017 Legislative Session

Depart	ment of Agriculture and Consumer Services									
Budge	Code 13700		Base Budget		<u>Le</u>	gislative Chang	<u>ies</u>		Revised Budget	
Fund				Net			Net			Net
	Fund Name	Requirements	Receipts	Appropriation	Requirements	Receipts	Appropriation	Requirements	Receipts	Appropriation
	General Administration	2,067,777	206,044	1,861,733		- Neceipia	Appropriation -	2,067,777	206,044	1,861,733
	Administrative Services	2,317,408	846,103	1,471,305	_		-	2,317,408	846,103	1,471,305
_	Public Affairs	468,763	-	468,763	-	-	-	468,763	-	468,763
	Human Resources	1,705,350	266,260	1,439,090	-		-	1,705,350	266,260	1,439,090
	Emergency Programs Division	1,901,180	337,776	1,563,404	-		-	1,901,180	337.776	1.563.404
	Internal Audit	283,564	85,732	197,832	-	-	_	283,564	85,732	197,832
	IT Services	2,169,414	301,539	1,867,875	_		_	2,169,414	301,539	1.867.875
	Markets	10,486,014	2,127,659	8,358,355	750,000	-	750,000	11,236,014	2,127,659	9,108,355
	Property and Construction	724,287	198,399	525,888	-	-	-	724,287	198,399	525,888
	Small Farms	284,450	46.789	237.661	(237,661)	-	(237,661)	46.789	46.789	-
	Agronomic Services	4,624,791	1,285,070	3,339,721	-	-	(201,001)	4,624,791	1,285,070	3,339,721
	Federal - State Agricultural Statistics	1,083,404	177,149	906,255	-	-	-	1,083,404	177,149	906.255
	Commercial Feed and Pet Food	1,739,966	1,424,092	315,874	-	_	_	1,739,966	1,424,092	315,874
	Commercial Fertilizer Analysis	568,813	-	568,813	(65,169)	_	(65,169)	503,644	-	503,644
1090	Pesticide Control and Analysis	3,837,884	3,744,539	93,345	-	_	-	3.837.884	3,744,539	93,345
	Food, Drug, and Cosmetic Analysis	11,131,934	3,328,892	7,803,042	75,000	-	75,000	11,206,934	3,328,892	7,878,042
	Structural Pest	1,212,229	688,462	523,767	-	-	-	1,212,229	688.462	523.767
1130	Veterinary Services	13,023,012	2,571,182	10,451,830	12,056	-	12,056	13,035,068	2,571,182	10,463,886
	Meat and Poultry Inspection	8,331,783	4,184,769	4,147,014	-	-	-	8,331,783	4,184,769	4,147,014
	Weights and Measures Inspection	1,293,230	367,000	926,230	-	-	-	1,293,230	367.000	926,230
	Gasoline and Oil Inspection	5,478,971	5,478,971	-	-	-	-	5,478,971	5,478,971	-
	Seed and Fertilizer	1,508,972	807,024	701,948	-	-	-	1,508,972	807,024	701,948
1180	Plant Protection	5,651,208	2,298,581	3,352,627	-	-	-	5,651,208	2,298,581	3,352,627
1190	Research Stations - Operating	14,602,836	2,743,116	11,859,720	400,000	-	400,000	15,002,836	2,743,116	12,259,720
11S7	NC Forest Service - Linville Gorge - ARRA	-	-		-	-	-	-	-	-
	Distribution of USDA Donations	6,287,393	3,918,932	2,368,461	-	-	-	6,287,393	3,918,932	2,368,461
1510	NC Forest Service	46,837,654	10,744,639	36,093,015	184,914	-	184,914	47,022,568	10,744,639	36,277,929
1530	NC Forest Service - Dare Bomb Range	1,409,455	1,409,455	-	-	-	-	1,409,455	1,409,455	-
	NC Forest Service - Young Offenders Program	1,170,094	200	1,169,894	-	-	-	1,170,094	200	1,169,894
1610	NC Forest Service - Federal Grants	2,607,183	2,607,183	-	-	-	-	2,607,183	2,607,183	-
1611	Soil and Water Conservation	13,708,901	2,035,091	11,673,810	250,000	-	250,000	13,958,901	2,035,091	11,923,810
1990	Reserves and Transfers	4,684,504	-	4,684,504	1,663,335	-	1,663,335	6,347,839	-	6,347,839
1991	Indirect Cost - Reserve	1,307,127	1,307,127	-	-	-	-	1,307,127	1,307,127	-
Undes	gnated									
	Compensation Increase Reserve	_	-		1,477,098		1,477,098	1,477,098		1,477,098
	State Retirement Contributions	-	-	-	1,477,098		1,477,096	1,477,096	-	1,477,096
	State Retirement Contributions State Health Plan Reserve	-	-		1,036,262 594,266	-	1,036,262 594,266	1,036,262 594,266	-	594,266
IN/A	State Feath Pian Reserve	-	-	-	594,∠66	-	394,266	394,266	-	394,200
Total		\$174,509,551	\$55,537,775	\$118,971,776	\$6,140,101	\$0	\$6,140,101	\$180,649,652	\$55,537,775	\$125,111,877

Summary of General Fund Total Requirement FTE Fiscal Year 2017-18 2017 Legislative Session

Budge	t Code 13700	<u>Base</u>	<u>Legislative</u>	<u>Changes</u>	Revised
Fund Code	Fund Name	Total Requirements	Net Appropriation	Receipts	Total Requirements
1011	General Administration	19.80	-	-	19.80
1012	Administrative Services	30.00	-	-	30.00
1013	Public Affairs	5.00	-	-	5.00
1014	Human Resources	14.00	-	-	14.00
1017	Emergency Programs Division	16.00	-	-	16.00
	Internal Audit	3.00	-	-	3.00
1019	IT Services	20.00	-	-	20.00
1020	Markets	95.00	-	-	95.00
1027	Property and Construction	8.00	-	-	8.00
	Small Farms	3.00	(3.00)	-	-
1040	Agronomic Services	57.00	-	-	57.00
	Federal - State Agricultural Statistics	14.00	-	-	14.00
	Commercial Feed and Pet Food	21.00	-	-	21.00
1080	Commercial Fertilizer Analysis	7.00	(1.00)	-	6.00
	Pesticide Control and Analysis	50.80	-	-	50.80
	Food, Drug, and Cosmetic Analysis	116.00	-	-	116.00
1120	Structural Pest	18.70	-	-	18.70
1130	Veterinary Services	139.00	(1.00)	-	138.00
	Meat and Poultry Inspection	119.00	-	-	119.00
	Weights and Measures Inspection	17.00	-	-	17.00
	Gasoline and Oil Inspection	75.00	-	-	75.00
1175	Seed and Fertilizer	24.00	-	-	24.00
1180	Plant Protection	61.75	-	-	61.75
1190	Research Stations - Operating	163.00	-	-	163.00
11S7	NC Forest Service - Linville Gorge - ARRA	-	-	-	-
1210	Distribution of USDA Donations	44.00	-	-	44.00
1510	NC Forest Service	573.37	(2.00)	-	571.37
1530	NC Forest Service - Dare Bomb Range	13.00	-	-	13.00
	NC Forest Service - Young Offenders Program	17.00	-	-	17.00
	NC Forest Service - Federal Grants	25.00	-	-	25.00
1611	Soil and Water Conservation	42.20	-	-	42.20
1990	Reserves and Transfers	-	-	-	-
1991	Indirect Cost - Reserve	-	-	-	-
			-	-	-
Total I		1,811.62	(7.00)	_	1,804.62

Summary of General Fund Total Requirement FTE Fiscal Year 2018-19 2017 Legislative Session

Budge	t Code 13700	<u>Base</u>	<u>Legislative</u>	<u>Changes</u>	Revised
Fund Code	Fund Name	Total Requirements	Net Appropriation	Receipts	Total Requirements
1011	General Administration	19.80	-	-	19.80
1012	Administrative Services	30.00	-	-	30.00
1013	Public Affairs	5.00	-	-	5.00
1014	Human Resources	14.00	-	-	14.00
1017	Emergency Programs Division	16.00	-	-	16.00
	Internal Audit	3.00	-	-	3.00
1019	IT Services	20.00	-	-	20.00
1020	Markets	95.00	-	-	95.00
1027	Property and Construction	8.00	-	-	8.00
	Small Farms	3.00	(3.00)	-	-
	Agronomic Services	57.00	-	_	57.00
	Federal - State Agricultural Statistics	14.00	-	-	14.00
	Commercial Feed and Pet Food	21.00	-	_	21.00
1080	Commercial Fertilizer Analysis	7.00	(1.00)	-	6.00
	Pesticide Control and Analysis	50.80	-	-	50.80
	Food, Drug, and Cosmetic Analysis	116.00	-	-	116.00
	Structural Pest	18.70	-	-	18.70
	Veterinary Services	139.00	(1.00)	-	138.00
	Meat and Poultry Inspection	119.00	-	-	119.00
	Weights and Measures Inspection	17.00	-	-	17.00
	Gasoline and Oil Inspection	75.00	-	-	75.00
	Seed and Fertilizer	24.00	-	-	24.00
1180	Plant Protection	61.75	-	-	61.75
1190	Research Stations - Operating	163.00	-	-	163.00
	NC Forest Service - Linville Gorge - ARRA	=	-	-	-
	Distribution of USDA Donations	44.00	-	-	44.00
	NC Forest Service	573.37	(2.00)	-	571.37
1530	NC Forest Service - Dare Bomb Range	13.00	-	-	13.00
	NC Forest Service - Young Offenders Program	17.00	-	-	17.00
	NC Forest Service - Federal Grants	25.00	-	-	25.00
1611	Soil and Water Conservation	42.20	-	-	42.20
1990	Reserves and Transfers	-	-	-	-
1991	Indirect Cost - Reserve	-	-	-	-
			-	-	-
Total		1,811.62	(7.00)		1,804.62

Agriculture and Consumer Services **GENERAL FUND** FY 17-18 FY 18-19 Recommended Base Budget \$118,969,776 \$118,971,776 Legislative Changes Reserve for Salaries and Benefits R 1 Compensation Increase Reserve \$1,477,098 \$1,477,098 Fund Code: N/A Provides funding for a salary increase equal to the greater of 1.5% of an employee's base salary or \$750. Total revised net appropriations for State and local employee salaries are \$12 billion in FY 2017-18 and \$12.2 billion in FY 2018-19. 2 State Retirement Contributions \$223,386 \$1,036,262 Fund Code: N/A Increases the State's contribution for members of the Teachers' and State Employees' Retirement System (TSERS) to fund the actuarially determined contribution and increased retiree medical premiums supported by the General Fund for the 2017-19 fiscal biennium. The revised net General Fund appropriation for TSERS statewide is \$1.7 billion in FY 2017-18 and \$1.8 billion in FY 2018-19, an increase of \$33.5 million for FY 2017-18 and \$169.6 million for FY 2018-19. 3 State Health Plan \$280,440 \$594,266 Fund Code: N/A Provides additional funding to continue health benefit coverage for enrolled active employees supported by the General Fund for the 2017-19 fiscal biennium. The revised net General Fund appropriation for enrolled active employees statewide is \$1.5 billion in FY 2017-18 and FY 2018-19, an increase of \$52.2 million for FY 2017-18 and \$110.7 million for FY 2018-19.

Condition / Appropriation of Committee on Agriculture, Natural, and Economic Na		_		
	FY 17-18		FY 18-19	
Food and Drug				
4 Vacant Position Fund Code: 1080	(\$65,169)	R	(\$65,169)	R
Eliminates the salary and benefits of 1 vacant position within the Food and Drug Division that has been vacant for more than 12 months.	-1.00		-1.00	
60011913 - Chemist II (1.0 FTE)				
The revised net appropriation for salaries and benefits of this Division is \$6.9 million in each year of the biennium.				
5 Additional Operating Costs Fund Code: 1100	\$75,000	R	\$75,000	R
Provides funding for ongoing operational costs, including scientific and laboratory supplies, equipment, maintenance agreements, and utility costs. The revised net appropriation to the Division from all changes is \$8.7 million in each year of the biennium.				
Forest Service				
6 Vacant Positions Fund Code: 1510	(\$115,086)	R	(\$115,086)	R
Eliminates the salaries and benefits of 2 vacant positions within the Division that have been vacant for more than 12 months.	-2.00		-2.00	
60031811 - Service Forester (1.0 FTE) 60031747 - District Ranger (1.0 FTE)				
The revised net appropriation for the salaries and benefits for the Forest Service based on this adjustment is \$28.1 million in each year of the biennium.				
7 Firefighting Equipment Fund Code: 1510	\$300,000 \$2,000,000	R NR	\$300,000	R
Provides nonrecurring funds for the purchase of an airplane for firefighting and recurring funds for readiness response and maintenance and operating costs of all firefighting equipment. The revised net appropriation to the Forest Service from all changes is \$39.4 million in FY 2017-18 and \$37.4 million in FY 2018-19.				

	9,	FY 17-18		FY 18-19	
Marke	ets				
8	International Marketing Fund Code: 1020	\$500,000	R	\$500,000	R
	Increases funding for the International Marketing Program to enhance marketing opportunities for agricultural products of the State. The revised net appropriation to the Markets Division from all changes is \$9.1 million in each year of the biennium.				
9	Food Marketing				
	Fund Code: 1020	\$250,000	NR	\$250,000	NR
	Provides funding for food marketing related to the Food Science Processing and Innovation Center in the Core Laboratory of the North Carolina Research Campus. These marketing funds will be used to connect farmers with prospective customers, promote inbound and outbound international trade missions, strengthen existing promotional campaigns around selected commodities, and other related marketing uses. The intent is to provide nonrecurring funding in each year through FY 2020-21. The revised net appropriation to the Markets Division from all changes is \$9.1 million in each year of the biennium.				
Rese	arch Stations				
10	Seasonal Labor For Research Stations Fund Code: 1190	\$400,000	R	\$400,000	R
	Provides additional funding for seasonal labor costs at agricultural research stations. These funds will support the expanded number and scope of research projects across the State. The revised net appropriation to the Research Stations Division is \$12.2 million in each year of the biennium.				
Rese	rves and Transfers				
11	Tobacco Trust Fund Fund Code: 1990	\$663,335	R	\$663,335	R
	Provides additional funding to the Tobacco Trust Fund (TTF), which provides grants to tobacco-related farms and businesses. A corresponding item showing the transfer of these funds can be found in the TTF special fund pages. The revised net appropriation to the TTF based on this adjustment is \$2.6 million in each year of the biennium.				

FY 17-18

FY 18-19

R

\$1,000,000

12 Agricultural Development and Farmland Preservation Trust Fund

Fund Code: 1990

NR \$1,000,000

Provides funding to the Agricultural Development and Farmland Preservation Trust Fund (ADFPTF), which supports the purchase of agricultural conservation easements and funds public and private enterprise programs that will promote profitable and sustainable family farms. A corresponding item showing the transfer of these funds can be found in the ADFPTF special fund pages. The revised net appropriation to ADFPTF is \$3.6 million in FY 2017-18 and \$2.6 million in FY 2018-19.

13 Association of Agricultural Fairs

Fund Code: 1990

NR \$300,000

Provides a grant to the Association of Agricultural Fairs. The revised net appropriation to the Association is \$300,000 in FY

2017-18 only.

14 Healthy Food Small Retailers

Fund Code: 1990

\$200,000 NR

R

\$1,000,000

Provides funds to increase the availability of fresh agricultural products in food deserts located in the State. The revised net appropriation for this program is \$200,000 in FY 2017-18 only.

15 Supplemental Funding

Fund Code: 1990

Provides the Department with funds to offset costs potentially incurred through intervention in federal litigation over the Environmental Protection Agency's Waters of the United States rule. These funds may also be used for any other purpose deemed necessary by the Department. A corresponding special provision provides furthers guidance. The revised net appropriation for the Department is \$127.5 million in FY 2017-18 and \$125.1 million in FY 2018-19.

Senate Appropriations Committee on Agriculture, Natural, and Economic Resources							
		FY 17-18		FY 18-19			
Small	Farms						
16	Small Farms Program Fund Code: 1035	(\$237,661)	R	(\$237,661)	R		
	Eliminates funding for the Small Farms Program, which provides outreach and education to small, limited-resource, and minority farmers. This change includes eliminating the salaries and benefits of 3 filled positions.	-3.00		-3.00			
	60011475 - Agricultural Program Specialist (1.0 FTE) 60011476 - Agricultural Marketing Specialist I (1.0 FTE) 60011477 - Agricultural Marketing Specialist I (1.0 FTE)						
	The revised net appropriation for the Small Farms Program is \$0 in each year of the biennium.						
Soil a	nd Water						
17	Agricultural Water Resources Assistance Program (AgWRAP) Fund Code: 1611	\$250,000	R	\$250,000	R		
	Provides funding to supplement existing cost-share funding for AgWRAP, a program that implements best management practices to conserve and protect water resources, increases water-use efficiency, and increases water storage and availability for agricultural purposes. The revised net appropriation to the AgWRAP program is \$1.2 million in each year of the biennium.						
Veter	nary Services						
18	Vacant Position Fund Code: 1130	(\$62,944)	R	(\$62,944)	R		
	Eliminates the salary and benefits of 1 vacant position within the Division that has been vacant for more than 12 months.	-1.00		-1.00			
	60012109 - Animal Health Technician I (1.0 FTE)						
	The revised net appropriation for the salaries and benefits in this Division is \$9.3 million in each year of the biennium.						
19	Additional Operating Costs Fund Code: 1130	\$75,000	R	\$75,000	R		
	Provides funding for ongoing operational costs, including scientific and laboratory supplies, equipment, maintenance agreements, and utility costs. The revised net appropriation to the Division from all changes is \$10.5 million in each year of the biennium.						

	FY 17-18	FY 18-19	
Total Legislative Changes	\$4,763,399 R	\$5,890,101 R	
Total Edgiolativo Onlingos	\$3,750,000 NR	\$250,000 NR	
Total Position Changes	-7.00	-7.00	
Revised Budget	\$127,483,175	\$125,111,877	

		-	3		
	FY 2	017-18	FY 20	18-19	
Beginning Unreserved Fund Balance	\$11,103,636		\$11,91	\$11,919,405	
Recommended Budget					
Requirements	\$7,2	63,165	\$7,26	3,165	
Receipts	\$8,078,934		\$8,07	8,934	
Positions		38.73	3	38.73	
Legislative Changes					
Requirements:					
Agricultural Development and Farmland Preservation Trust Fund (2108)	\$0	R	\$0	R	
Adjusts the budget to reflect the transfer of an additional \$1 million from the General Fund in FY	\$1,000,000	NR	\$0	NR	
2017-18.	0.00		0.00		
Subtotal Legislative Changes	\$0	R	\$0	R	
	\$1,000,000	NR	\$0	NR	
	0.00		0.00		
Receipts:					
Agricultural Development and Farmland Preservation Trust Fund (2108)	\$0	R	\$0	R	
Adjusts the budget to reflect the transfer of an additional \$1 million from the General Fund in FY 2017-18.	\$1,000,000	NR	\$0	NR	
Subtotal Legislative Changes	\$0	R	\$0	R	
	\$1,000,000	NR	\$0	NR	

Budget Code: 23700

	FY 2017-18	FY 2018-19	
Revised Total Requirements	\$8,263,165	\$7,263,165	
Revised Total Receipts	\$9,078,934	\$8,078,934	
Change in Fund Balance	\$815,769	\$815,769	
Total Positions	38.73	38.73	
Unappropriated Balance Remaining	\$11,919,405	\$12,735,174	

DACS - Tobacco Trust Fund			Budget Code: 23703		
	FY 20	17-18	FY 201	8-19	
Beginning Unreserved Fund Balance	\$8,14	11,248	\$3,904	4,583	
Recommended Budget					
Requirements	\$4,3	41,957	\$4,341,957		
Receipts	\$2,225,292		\$2,225,292		
Positions		3.00		3.00	
Legislative Changes					
Requirements:					
Fund Balance Technical Adjustment (2801)	\$0	R	\$0	R	
Adjusts the fund balance to align to the actual fund	\$4,239,049	NR	\$0	NR	
balance. This is a technical adjustment.	0.00		0.00		
Base Budget Technical Adjustment (2801)	(\$2,334,825)	R	(\$2,334,825)	R	
Adjusts the budget for Tobacco Trust Fund to align	\$0	NR	\$0	NR	
with actual requirements. This is a technical adjustment.	0.00		0.00		
bacco Trust Fund (2801)	\$663,335	R	\$663,335	R	
Adjusts the budget to reflect the transfer of \$663,335	\$0	NR	\$0	NR	
in additional funding from the General Fund in each year of the biennium.	0.00		0.00		
Subtotal Legislative Changes	(\$1,671,490)	R	(\$1,671,490)	R	
	\$4,239,049	NR	\$0	NR	
	0.00		0.00		
Receipts:					
Base Budget Technical Adjustment (2801)	(\$215,776)	R	(\$215,776)	R	
Adjusts the budget for Tobacco Trust Fund to align	Φ0		. , , , ,	NID	

\$0 NR

with actual receipts. This is a technical adjustment.

\$0 NR

	FY 2	017-18	FY 20	18-19
Tobacco Trust Fund (2801)	\$663,335	R	\$663,335	R
Adjusts the budget to reflect the transfer of \$663,335 in additional funding from the General Fund in each year of the biennium.	\$0	NR	\$0	NR
Subtotal Legislative Changes	\$447,559	R	\$447,559	R
	\$0	NR	\$0	NR
Revised Total Requirements	\$6,	909,516	\$2,6	
Revised Total Receipts	\$2,672,851		\$2,672,851	
Change in Fund Balance	(\$4,236,665)		\$2,384	
Total Positions		3.00		3.00
Unappropriated Balance Remaining	\$3,	904,583	\$3,9	06,967

Department of Labor Budget Code 13800

General Fund Budget						
	FY 2017-18	FY 2018-19				
Base Budget						
Requirements	\$32,764,338	\$32,771,935				
Receipts	\$16,242,410	\$16,242,410				
Net Appropriation	\$16,521,928	\$16,529,525				
Legislative Changes						
Requirements	\$1,009,787	\$1,207,162				
Receipts	\$0	\$0				
Net Appropriation	\$1,009,787	\$1,207,162				
Revised Budget						
Requirements	\$33,774,125	\$33,979,097				
Receipts	\$16,242,410	\$16,242,410				
Net Appropriation	\$17,531,715	\$17,736,687				
General Fund FTE						
Base Budget	381.29	381.29				
Legislative Changes	0.00	0.00				
Revised Budget	381.29	381.29				

Summary of General Fund Appropriations Fiscal Year 2017-18 2017 Legislative Session

Depa	tment of Labor										
Budg	et Code 13800		Base Budget		<u>Le</u>	gislative Chang	<u>es</u>	Revised Budget			
Fund	Fund Name	Requirements	Receipts	Net Appropriation	Requirements	Receipts	Net Appropriation	Requirements	Receipts	Net Appropriation	
	Administrative Services	3,324,405	1,754,032	1,570,373	200,000	-	200,000	3,524,405	1,754,032	1,770,373	
	Research and Information Technology	601,772	537,004	64,768	-	-	-	601,772	537,004	64,768	
	Boiler Inspection Division	2,204,107	2,204,107	-	-	-	-	2,204,107	2,204,107	-	
	Elevator Inspection Division	4,261,451	4,261,451	-	-	-	-	4.261.451	4,261,451	-	
	Mine and Quarry Inspection Division	357,311	-	357,311	-	-	-	357,311	-	357,311	
1331	· ·	153,752	153,752	-	-	-	-	153,752	153,752	-	
1340	Wage and Hour Division	2,148,296	-	2,148,296	-	-	-	2,148,296	-	2,148,296	
	Employment Discrimination Bureau	575,001	-	575,001	-	-	-	575,001	-	575,001	
1350	Occupational Health and Safety Administration	7,179,828	3,613,759	3,566,069	-	-	-	7,179,828	3,613,759	3,566,069	
1351	Review Commission	257,729	-	257,729	-	-	-	257,729	-	257,729	
1352	OSHA - State Funds	7,706,143	-	7,706,143	500,000	-	500,000	8,206,143	-	8,206,143	
1353	OSHA - Federal Funds	1,256,197	1,256,197	-	-	-	-	1,256,197	1,256,197	-	
1358	Bureau of Consultative Services	1,460,323	1,314,288	146,035	-	-	-	1,460,323	1,314,288	146,035	
1360	OSHA/BLS Statistical Program	260,406	130,203	130,203	-	-	-	260,406	130,203	130,203	
1991	Indirect Costs - Reserve	1,017,617	1,017,617	-	-	-	-	1,017,617	1,017,617	-	
Unde	signated										
N/A	Compensation Increase Reserve	-	-	-	225,210	-	225,210	225,210	-	225,210	
N/A	State Retirement Contributions	-	-	-	40,767	-	40,767	40,767	-	40,767	
N/A	State Health Plan Reserve	-		-	43,810	-	43,810	43,810	-	43,810	
Tota	FY 2017-18	\$32,764,338	\$16,242,410	\$16,521,928	\$1,009,787	\$0	\$1,009,787	\$33,774,125	\$16,242,410	\$17,531,715	

Summary of General Fund Appropriations Fiscal Year 2018-19 2017 Legislative Session

Depart	ment of Labor									
Budge	t Code 13800		Base Budget		Le	gislative Chang	<u>ges</u>	<u> </u>	Revised Budget	
Fund	Fund Name	Damiiramanta	Donointo	Net	Descripements	Danainta	Net	Dominomonto	Dessints	Net
		Requirements	Receipts	<u> </u>	Requirements	Receipts	Appropriation	Requirements	Receipts	Appropriation
	Administrative Services	3,324,405	1,754,032	1,570,373	200,000	-	200,000	3,524,405	1,754,032	1,770,373
	Research and Information Technology	601,772	537,004	64,768	-	-	-	601,772	537,004	64,768
	Boiler Inspection Division	2,204,107	2,204,107	-	-	-	-	2,204,107	2,204,107	-
	Elevator Inspection Division	4,261,451	4,261,451	-	-	-	-	4,261,451	4,261,451	-
1330	Mine and Quarry Inspection Division	357,311	-	357,311	-	-	-	357,311	-	357,311
1331	Federal Mine Safety and Health Act	153,752	153,752	-	-	-	-	153,752	153,752	-
1340	Wage and Hour Division	2,148,296	-	2,148,296	-	-	-	2,148,296	-	2,148,296
1345	Employment Discrimination Bureau	575,001		575,001	-	-	-	575,001	-	575,001
1350	Occupational Health and Safety Administration	7,179,828	3,613,759	3,566,069	-	-	-	7,179,828	3,613,759	3,566,069
1351	Review Commission	257,729	-	257,729	-	-	-	257,729	-	257,729
1352	OSHA - State Funds	7,713,740	-	7,713,740	500,000	-	500,000	8,213,740	-	8,213,740
1353	OSHA - Federal Funds	1,256,197	1,256,197	-	-	-	-	1,256,197	1,256,197	-
1358	Bureau of Consultative Services	1,460,323	1,314,288	146,035	-	-	-	1,460,323	1,314,288	146,035
1360	OSHA/BLS Statistical Program	260,406	130,203	130,203	-	-	-	260,406	130,203	130,203
1991	Indirect Costs - Reserve	1,017,617	1,017,617	-	-	-	-	1,017,617	1,017,617	-
	ignated									
N/A	Compensation Increase Reserve	-	-	-	225,210	-	225,210	225,210	-	225,210
N/A	State Retirement Contributions	-	-	-	189,116	-	189,116	189,116	-	189,116
N/A	State Health Plan Reserve	-	-	-	92,836	-	92,836	92,836	-	92,836
Total	FY 2017-18	\$32,771,935	\$16,242,410	\$16,529,525	\$1,207,162	\$0	\$1,207,162	\$33,979,097	\$16,242,410	\$17,736,687

Summary of General Fund Total Requirement FTE Fiscal Year 2017-18 2017 Legislative Session

Budge	t Code 13800	<u>Base</u>	<u>Legislative</u>	Revised	
Fund Code	Fund Name	Total Requirements	Net Appropriation	Receipts	Total Requirements
1120	Administrative Services	40.080	-	-	40.08
1210	Research and Information Technology	5.170	-	-	5.17
1310	Boiler Inspection Division	23.000	-	-	23.00
1320	Elevator Inspection Division	49.000	-	-	49.00
1330	Mine and Quarry Inspection Division	4.600	-	=	4.60
1331	Federal Mine Safety and Health Act	1.400	-	=	1.40
1340	Wage and Hour Division	31.000	-	=	31.00
1345	Employment Discrimination Bureau	8.000	-	-	8.00
1350	Occupational Health and Safety Administration	87.770	-	-	87.77
1351	Review Commission	3.000	-	-	3.00
1352	OSHA - State Funds	96.560	-	-	96.56
1353	OSHA - Federal Funds	9.920	-	-	9.92
1358	Bureau of Consultative Services	17.790	-	-	17.79
1360	OSHA/BLS Statistical Program	4.000	-	-	4.00
1991	Indirect Costs - Reserve	-	-	-	-
Total F	TE	381.29	-	-	381.29

Labor Page H 19

Summary of General Fund Total Requirement FTE Fiscal Year 2018-19 2017 Legislative Session

Depart	ment of Labor				
Budge	t Code 13800	Base	<u>Legislative</u>	Revised	
Fund		Total	Net		Total
Code	Fund Name	Requirements	Appropriation	Receipts	Requirements
1120	Administrative Services	40.080	-	-	40.08
1210	Research and Information Technology	5.170	-	=	5.17
1310	Boiler Inspection Division	23.000	-	-	23.00
1320	Elevator Inspection Division	49.000	-	-	49.00
1330	Mine and Quarry Inspection Division	4.600	-	-	4.60
1331	Federal Mine Safety and Health Act	1.400	-	-	1.40
1340	Wage and Hour Division	31.000	-	-	31.00
1345	Employment Discrimination Bureau	8.000	-	-	8.00
1350	Occupational Health and Safety Administration	87.770	-	-	87.77
1351	Review Commission	3.000	-	-	3.00
1352	OSHA - State Funds	96.560	-	-	96.56
1353	OSHA - Federal Funds	9.920	-	-	9.92
1358	Bureau of Consultative Services	17.790	-	-	17.79
1360	OSHA/BLS Statistical Program	4.000	-	-	4.00
1991	Indirect Costs - Reserve	-	-	-	-
			-	-	-
Total F	TE	381.29	-	-	381.29

Labor Page H 20

Labor	GE	NERA	L FUND	
Recommended Base Budget	FY 17-18 \$16,521,928		FY 18-19 \$16,529,525	
Legislative Changes				
Reserve for Salaries and Benefits				
20 Compensation Increase Reserve Fund Code: N/A	\$225,210	R	\$225,210	R
Provides funding for a salary increase equal to the greater 1.5% of an employee's base salary or \$750. Total revised appropriations for State and local employee salaries are \$ billion in FY 2017-18 and \$12.2 billion in FY 2018-19.	net			
21 State Retirement Contributions Fund Code: N/A	\$40,767	R	\$189,116	R
Increases the State's contribution for members of the Tead and State Employees' Retirement System (TSERS) to fundactuarially determined contribution and increased retiree no premiums supported by the General Fund for the 2017-19 biennium. The revised net General Fund appropriation for TSERS statewide is \$1.7 billion in FY 2017-18 and \$1.8 bi FY 2018-19, an increase of \$33.5 million for FY 2017-18 at \$169.6 million for FY 2018-19.	d the nedical fiscal Ilion in			
22 State Health Plan Fund Code: N/A	\$43,810	R	\$92,836	R
Provides additional funding to continue health benefit covered enrolled active employees supported by the General Fund 2017-19 fiscal biennium. The revised net General Fund appropriation for enrolled active employees statewide is \$50 billion in FY 2017-18 and FY 2018-19, an increase of \$52. for FY 2017-18 and \$110.7 million for FY 2018-19.	for the 1.5			

Revised Budget	\$17,531,715		\$17,736,687			
Total Position Changes						
Total Legislative Changes	\$1,009,787	R	\$1,207,162	R		
Provides additional funds to increase OSH staff salaries to a level that more accurately reflects the market rate. The revised net appropriation for the OSH division following this change is \$12.3 million in each year of the biennium.						
24 OSH Compensation Fund Code: 1352	\$500,000	R	\$500,000	R		
Occupational Safety and Health (OSH)						
Provides additional funds to support the increased cost of server maintenance and other fees charged by the Department of Information Technology. The revised net appropriation for the Administrative Services division is \$1.8 million in each year of the biennium.						
23 Information Technology Fund Code: 1120	\$200,000	R	\$200,000	R		
Administrative Services						
	FY 17-18		FY 18-19			

Department of Environmental Quality Budget Code 14300

	General Fund Budget	
	FY 2017-18	FY 2018-19
Base Budget		
Requirements	\$228,135,484	\$228,135,484
Receipts	\$150,280,572	\$150,280,572
Net Appropriation	\$77,854,912	\$77,854,912
Legislative Changes		
Requirements	(\$6,906,474)	(\$6,421,541)
Receipts	\$278,788	\$278,788
Net Appropriation	(\$7,185,262)	(\$6,700,329)
Revised Budget		
Requirements	\$221,229,010	\$221,713,943
Receipts	\$150,559,360	\$150,559,360
Net Appropriation	\$70,669,650	\$71,154,583
	General Fund FTE	
Base Budget	1,110.86	1,110.86
Legislative Changes	(42.50)	(42.50)
Revised Budget	1,068.36	1,068.36

Summary of General Fund Appropriations Fiscal Year 2017-18 2017 Legislative Session

1125 DENR - Coal Ash Management 1.1190 Regional Field Offices Support Services 5.291,069 2.597,509 2.693,560 (1,346,780) . (1,346,780) . (1,346,780) . (346,878)	Depart	ment of Environmental Quality									
	Budge	t Code 14300		Base Budget		<u>Leg</u>	islative Chan	ges	Į.	Revised Budge	
	Fund				Net			Net			Net
1125 DENR - Coal Ash Management		Fund Name	Requirements	Receipts		Requirements	Receipts		Requirements	Receipts	Appropriation
1310 Regional Field Offices Support Services 10,110,486 3,13,4271 6,967,165 (486,878) - (486,878) 9,623,556 3,143,271 6,967,165 (486,878) 6,233,567 9,623,556 3,143,271 6,967,165 (486,878) 6,233,576 9,623,556 3,143,271 329,307 2,294,904 100,000 100,000 2,724,211 329,307 2,394,300 13,300 Marine Fisheries - Research and Management 11,190,493 3,531,516 7,588,977 1,239,169 - 1,239,169 1,242,965 3,331,516 8,898,113,255 3,301,400 1,239,169 - 1,239,169 - 1,239,169 - 1,239,169 1,242,965 3,351,516 8,898,113,255 3,301,400 1,239,169 - 1,239,169	1125	DENR - Coal Ash Management	-	-		-		-	-	•	-
1140 Administrative Services 10,110,436 3,143,271 6,967,165 (486,878) 9,623,658 3,143,271 6,480,2 3,151 5mine Fisheries - Administration 2,624,211 323,9307 2,394 3130 Marine Fisheries - Research and Management 11,190,493 3,531,516 7,658,977 1,239,159 1,239,159 1,242,9652 3,331,516 4,233,445 1,233,455			5.291.069	2.597.509	2.693.560	(1.346.780)	-	(1.346.780)	3.944.289	2.597.509	1,346,780
1315 Marine Fisheries - Administration 2,624,211 329,307 2,294,904 100,000 - 100,000 2,724,211 329,307 2,394,91320 Marine Fisheries - Research and Management 11,904,93 3,531,516 7,658,977 1,239,159 - 1,239,159 1,242,915 12,429,625 3,361,516 8,898,131,320 Marine Fisheries - Law Enforcement 7,297,026 3,063,561 4,233,456 - 10,249,1628 82,152,550 20,207,6378 - 102,491,628 82,152,550 20,207,6378 - 102,491,628 82,152,550 20,207,6378 - 102,491,628 82,152,550 20,207,6378 - 102,491,628 82,152,550 20,207,6378 - 102,491,628 82,152,550 20,207,6378 - 102,491,628 82,152,550 20,207,6378 - 102,491,628 82,152,550 20,207,6378 - 102,491,628 82,152,550 20,207,6378 - 10,249,635,550 149,351,545 -							-				6,480,287
1320 Marine Fisheries - Research and Management 11,190,493 3,531,516 7,688,977 1,239,159 1,239,159 12,429,652 3,531,516 8,888,1 1,325 Marine Fisheries - Law Enforcement 7,297,026 3,063,561 4,233,465 102,491,628 82,215,250 20,276,378 102,491,628 82,215,250 20,276,378 102,491,628 82,215,250 20,276,378 102,491,628 82,215,250 20,276,378 102,491,628 82,215,250 20,276,378 102,491,628 82,215,250 20,276,378 102,491,628 82,215,250 20,276,378 102,491,628 82,215,250 20,276,378 10,48,94 322,945 1,722,939 10,48,94 322,945 1,722,939 10,48,94 322,945 1,722,939			, ,			, , ,	-	, , ,	, ,		2,394,904
1325 Marine Fisheries - Law Enforcement 7.297,026 3.063,561 4.233,465	1320	Marine Fisheries - Research and Management	11.190.493	3.531.516		1.239.159	-	1.239.159	12.429.652	3.531.516	8,898,136
1460 WIF - Water Infrastructure			7,297,026				-	-		3,063,561	4,233,465
1490 Water Supply Protection						-	-	-			20,276,378
1495 Shellish Sanitation 2,045,884 322,945 1,722,939 - - 2,045,884 322,946 1,722,946 1610 LWS - Natural Resource Planning and Construction 712,949 563,590 149,339 - - - 712,949 563,590 149,336 12,945 1615 Division of Env. Asst. and Customer Sv. (DEACS) 3,148,056 237,461 2,910,595 (2,910,595) - (2,910,595) 237,461 2,97,461 237,461 1620 Division of Water Resources Water Planning 5,241,054 1,958,612 3,332,42 - - - 5,241,054 1,958,612 3,332,42 - - - 5,241,054 1,958,612 3,332,42 - - - 5,241,054 1,958,612 3,332,42 - - - 5,241,054 1,958,612 3,332,42 - - - 5,241,054 1,958,612 3,332,42 - - - 5,240,044 1,958,612 3,332,42 - - - 5,240,044 1,958,41 1,342,94 1,342,94 1,342,94 1,342,94 1,342,94 1,342,94 1,342,94 1,342,94 1,342,94 1,342,94 1,342,94 1,342,94 1,342,94 1,342,94 1,342,94 1,342,94 1,344,852 9,692 1,245,604 2,208,791 963,531 1,245,16 1,444,94	1490	Water Supply Protection				-	118,060	(118,060)	5,460,394		117,394
1610 LWS - Natural Resource Planning and Construction 712,949 563,590 149,359 - 712,949 563,590 149,351 1615 Division of Erw. Asst. and Customer Srv. (DEACS) 3,148,056 237,461 2,910,595 (2,910,595) - 2,105,595 237,461 2,910,595 (2,910,595) - - 5,291,054 1,958,612 3,332,442 - - - 5,291,054 1,958,612 3,332,442 - - - 5,291,054 1,958,612 3,332,442 - - - 5,291,054 1,958,612 3,332,442 - - - 5,291,054 1,958,612 3,332,442 - - - 2,486,644 733,475 1,753,169 - - 2,486,644 733,475 1,753,169 - - 2,486,644 733,475 1,753,169 - - 2,486,644 733,475 1,753,169 - - 2,486,644 733,475 1,753,169 - - 2,486,644 733,475 1,753,169 - - 2,486,644 733,475 1,753,169 - - 2,486,644 733,475 1,753,169 - - 2,486,644 733,475 1,753,169 - - 2,486,644 733,475 1,753,169 - - 2,486,644 733,475 1,753,169 - - - 2,486,644 733,475 1,753,169 - - - 2,486,644 733,475 1,753,169 - - - - - - - - -						-	-	` ' '			1,722,939
1615 Division of Env. Asst. and Customer Siv. (DEACS) 3,148,056 237,461 2,910,595 (2,910,595) . (2,910,595) . (2,910,595) . 237,461 237,461	1610	LWS - Natural Resource Planning and Construction	712,949	563,590	149,359	-	-	-	712,949	563,590	149,359
1620 Division of Water Resources Water Planning 5,291,054 1,958,612 3,332,442 - - 5,291,054 1,958,612 3,332,416 1,958,612 3,332,416 1,958,612 3,332,416 1,958,612 3,3345 1,958,612 3,3475 1,753,169 - - 2,486,644 733,475 1,753,169 - - 2,486,644 733,475 1,753,169 - - 2,486,644 733,475 1,753,169 - - 2,486,644 733,475 1,753,169 - - 2,486,644 733,475 1,753,169 - - 2,485,600 2,208,791 963,631 1,245,1666 Groundwater Strage Tanks - Leaking 3,645,694 3,645,542 62 - - - - - - - - - - - - - - - - - - - - - - - - - - - - - - - - - - - - -	1615	Division of Env. Asst. and Customer Srv. (DEACS)				(2,910,595)	-	(2,910,595)			-
1625 Coastal Management				1,958,612		-	-	-	5,291,054	1,958,612	3,332,442
1635 DWR - Laboratory Services Water Sciences Section 2,486,644 733,475 1,753,169			6,162,823	4,792,662		-	27,172	(27,172)	6,162,823	4,819,834	1,342,989
1860 Groundwater Protection 863,939 863,939 - 1,344,852 99,692 1,245,160 2,208,791 963,631 1,245,1665 Groundwater Storage Tanks - Leaking 3,645,604 3,645,604 3,645,604 3,645,604 3,645,604 3,645,542 62						-	-				1,753,169
1656 Groundwater Storage Tanks - Leaking 3,645,604 3,645,542 62 - - 3,645,604 3,645,642 1,084,757 - - 5,346,712 4,261,955 1,084,757 - - 5,346,712 4,261,955 1,084,757 - - - 5,346,712 4,261,955 1,084,757 - - - - - - - - -	1660	Groundwater Protection	863,939	863,939	-	1,344,852	99,692	1,245,160	2,208,791	963,631	1,245,160
1671 UST - Compliance, Inspection 5,346,712 4,261,955 1,084,757 - - 5,346,712 4,261,955 1,084,755 1,084,	1665	Groundwater Storage Tanks - Leaking	3,645,604	3,645,542	62	-	-	-	3,645,604		62
1590 Water Resources - Control 12,942,923 6,421,589 6,521,334 - 33,864 (33,864) 12,942,923 6,455,453 6,487,4	1671	UST - Compliance, Inspection			1,084,757	-	-	-	5,346,712		1,084,757
1695 Water Resources - Permit Fee	1685	State Revolving Fund	41,361	41,361	-	-	-	-	41,361	41,361	-
1705 Water Resources - Albemarle/Pamlico Sounds	1690	Water Resources - Control	12,942,923	6,421,589	6,521,334	-	33,864	(33,864)	12,942,923	6,455,453	6,487,470
1710 Water Resources - EPA Grant 273,038 273,038 - 273,038 273,038 - 273,038 273,038 - 273,038 273,038 - 273,038 273,038 - 3,684,095 3,684,095 - 3,684,095 3,684,095 - 3,684,095 3,684,095 - 1,073 1,073 1,073 1,073 1,073 1,073 1,073 1,073 1,073 1,073 1,073 1,073 1,073 1,073 1,073 1,073 1,073 1,073 1,073 1,052,127 99,657 952,470 1,052,12	1695	Water Resources - Permit Fee	4,213,462	4,213,462	-	-	-	-	4,213,462	4,213,462	-
1720 Water Resources - Non-Point Source 3,684,095 3,684,095 - - - 3,684,095 3,684,095 - - - 3,684,095 3,684,095 - - - - 3,684,095 3,684,095 - - - - 1,073 1,073 - - - - 1,073 1,073 - - - - 1,073 1,073 - - - - 1,073 1,073 - - - - 1,073 1,073 - - - - 1,073 1,073 - - - - 1,073 1,073 - - - - - 1,073 1,073 - - - - - 1,073 1,073 - - - - - - 1,075 - - - - - - - - -	1705	Water Resources - Albemarle/Pamlico Sounds	1,187,006	1,187,006	-	-	-	-	1,187,006	1,187,006	-
1725 Wetlands-Program Development	1710	Water Resources - EPA Grant	273,038	273,038	-	-	-	-	273,038	273,038	-
1730 Land Resources-Administration 359,750 - 359,750 (134,598) - (134,598) 225,152 - 225,1173 (134,598) 225,152 - 225,1173 (134,598) 225,152 - 225,1173 (134,598) 225,152 - 225,1173 (134,598) 225,152 - 225,1173 (134,598) 225,152 - 225,1173 (134,598) 225,152 - 225,1173 (134,598) 225,152 - 225,1173 (134,598) 225,152 225,1173 (134,598) 225,152 - 225,1173 (134,598) 225,152 225,1173 (134,598) 225,152 225,1173 (134,598) 225,152 225,1173 (134,598) 225,152 225,1173 (134,598)	1720	Water Resources - Non-Point Source	3,684,095	3,684,095	-	-	-	-	3,684,095	3,684,095	-
1735 Geological Survey	1725	Wetlands-Program Development	1,073	1,073	-	-	-	-	1,073	1,073	-
1740 Land Quality 5,400,890 1,560,581 3,840,309 47,605 - 47,605 5,448,495 1,560,581 3,887,9 1749 DENR-Energy Office 1,693,173 - 1,693,173 (1,056,933) - (1,056,933) 636,240 - 636,2 1760 Solid Waste Management 11,578,052 8,260,100 3,317,952 - - - 11,578,052 8,260,100 3,317,952 1770 Air Quality Control 4,198,773 4,198,773 - - - - 4,198,773 4,198,773 - 1910 Reserves and Transfers 4,486,537 - 4,486,537 (4,500,000) - (4,500,000) (13,463) - (13,4 1940 Federal-Special-Indirect 2,854,302 2,854,302 - - - - 2,854,302 2,854,302 - Undesignated N/A State Retirement Contributions - - - 589,737 - 589,737 -	1730	Land Resources-Administration	359,750	-	359,750	(134,598)	-	(134,598)	225,152	-	225,152
1749 DENR-Energy Office	1735	Geological Survey	1,052,127	99,657	952,470	-	-	-	1,052,127	99,657	952,470
1760 Solid Waste Management 11,578,052 8,260,100 3,317,952 - - - 11,578,052 8,260,100 3,317,95 1770 Air Quality Control 4,198,773 4,198,773 - - - - 4,198,773 4,198,773 - 1910 Reserves and Transfers 4,486,537 - 4,486,537 (4,500,000) - (4,500,000) (13,463) - (13,4 1940 Federal-Special-Indirect 2,854,302 2,854,302 - - - - 2,854,302 2,854,302 - Undesignated N/A Compensation Increase Reserve - - - 589,737 - 589,737 - 589,737 - 589,737 - 589,737 - 589,737 - 100,093 - 100,093 - 100,093 - 100,093 - 100,093 - 100,083 - 107,864 - 107,864 - 107,864 - 107,864 - <			5,400,890	1,560,581	3,840,309	47,605	-	47,605	5,448,495	1,560,581	3,887,914
1770 Air Quality Control 4,198,773 4,198,773 - - - 4,198,773 4,198,773 - - 4,198,773 4,198,773 - - - - 4,198,773 4,198,773 - - - - - - 4,198,773 - - (13,4 - <td></td> <td></td> <td>1,693,173</td> <td>-</td> <td>1,693,173</td> <td>(1,056,933)</td> <td>-</td> <td>(1,056,933)</td> <td>636,240</td> <td>-</td> <td>636,240</td>			1,693,173	-	1,693,173	(1,056,933)	-	(1,056,933)	636,240	-	636,240
1910 Reserves and Transfers	1760	Solid Waste Management	11,578,052	8,260,100	3,317,952	-	-	-	11,578,052	8,260,100	3,317,952
1940 Federal-Special-Indirect 2,854,302 2,854,302 - - - 2,854,302 2,854,302 - -			4,198,773	4,198,773	-	-	-	-	4,198,773	4,198,773	-
Undesignated N/A Compensation Increase Reserve - - 589,737 - 100,093 - 100,093 - 100,093 -	1910	Reserves and Transfers	4,486,537	-	4,486,537	(4,500,000)	-	(4,500,000)	(13,463)	-	(13,463)
N/A Compensation Increase Reserve - - - 589,737 - 100,093 - 100,093 - 100,093 - 100,093 - 100,093 - 100,093 - 100,093 - 100,093 - 100,093 - 100,093 - 100,093 - 100,093 - 100,093 - 100,09	1940	Federal-Special-Indirect	2,854,302	2,854,302	-	-	-	-	2,854,302	2,854,302	-
N/A Compensation Increase Reserve - - - 589,737 - 100,093 - 100,093 - 100,093 - 100,093 - 100,093 - 100,093 - 100,093 - 100,093 - 100,093 - 100,093 - 100,093 - 100,093 - 100,093 - 100,09	Undes	ignated									
N/A State Retirement Contributions - - - 100,093 - 100,0			-	-	-	589,737	-	589,737	589,737	-	589,737
N/A State Health Plan Reserve 107,864 - 107,864 - 107,864 - 107,864			-	-	-		-	,		-	100,093
			-	-	-		-			-	107,864
Total \$229.425.494 \$450.290.572 \$77.954.042 (\$6.006.474) \$279.799 (\$7.195.262) \$224.220.040 \$450.550.260 \$70.660.4						,		, , , , ,	,301		,
	Total		\$228,135,484	\$150,280,572	\$77,854,912	(\$6,906,474)	\$278,788	(\$7,185,262)	\$221,229,010	\$150,559,360	\$70,669,650

Environmental Quality

Summary of General Fund Appropriations Fiscal Year 2018-19 2017 Legislative Session

Department of Environmental Quality									
Budget Code 14300		Base Budget		Le	gislative Chang	es	<u>R</u>	evised Budget	
Fund			Net			Net			Net
Code Fund Name	Requirements	Receipts	Appropriation	Requirements	Receipts	Appropriation	Requirements	Receipts	Appropriation
1125 DENR - Coal Ash Management	-	-	-	-	-	-	-	-	-
1130 Regional Field Offices Support Services	5,291,069	2,597,509	2,693,560	(1,346,780)	-	(1,346,780)	3,944,289	2,597,509	1,346,780
1140 Administrative Services	10,110,436	3,143,271	6,967,165	(486,878)	-	(486,878)	9,623,558	3,143,271	6,480,287
1315 Marine Fisheries - Administration	2.624.211	329,307	2,294,904	100,000	-	100.000	2,724,211	329.307	2,394,904
1320 Marine Fisheries - Research and Management	11,190,493	3,531,516	7,658,977	1,239,159	-	1,239,159	12,429,652	3,531,516	8,898,136
1325 Marine Fisheries - Law Enforcement	7,297,026	3,063,561	4,233,465	-	-	-	7,297,026	3,063,561	4,233,465
1460 WIF - Water Infrastructure	102,491,628	82,215,250	20,276,378	-	-	_	102,491,628	82,215,250	20,276,378
1490 Water Supply Protection	5,460,394	5,224,940	235,454	-	118,060	(118,060)	5,460,394	5,343,000	117,394
1495 Shellfish Sanitation	2,045,884	322,945	1,722,939	-	-	-	2,045,884	322,945	1,722,939
1610 LWS - Natural Resource Planning and Construction	712,949	563,590	149,359	-	-	-	712,949	563,590	149,359
1615 Division of Env. Asst. and Customer Srv. (DEACS)	3,148,056	237,461	2,910,595	(2,910,595)	-	(2,910,595)	237,461	237,461	-
1620 Division of Water Resources Water Planning	5,291,054	1,958,612	3,332,442	-	-	-	5,291,054	1,958,612	3,332,442
1625 Coastal Management	6,162,823	4,792,662	1,370,161	-	27,172	(27,172)	6,162,823	4,819,834	1,342,989
1635 DWR - Laboratory Services Water Sciences Section	2,486,644	733,475	1,753,169	-	-	-	2,486,644	733,475	1,753,169
1660 Groundwater Protection	863,939	863,939	· · ·	1,344,852	99,692	1,245,160	2,208,791	963,631	1,245,160
1665 Groundwater Storage Tanks - Leaking	3,645,604	3,645,542	62	-	-	-	3,645,604	3,645,542	62
1671 UST - Compliance, Inspection	5,346,712	4,261,955	1,084,757	-	-	-	5,346,712	4,261,955	1,084,757
1685 State Revolving Fund	41,361	41,361	-	-	-	-	41,361	41,361	-
1690 Water Resources - Control	12,942,923	6,421,589	6,521,334	-	33,864	(33,864)	12,942,923	6,455,453	6,487,470
1695 Water Resources - Permit Fee	4,213,462	4,213,462	-	-	-	-	4,213,462	4,213,462	-
1705 Water Resources - Albemarle/Pamlico Sounds	1,187,006	1,187,006	-	-	-	-	1,187,006	1,187,006	-
1710 Water Resources - EPA Grant	273,038	273,038	-	-	-	-	273,038	273,038	-
1720 Water Resources - Non-Point Source	3,684,095	3,684,095	-	-	-	-	3,684,095	3,684,095	-
1725 Wetlands-Program Development	1,073	1,073	-	-	-	-	1,073	1,073	-
1730 Land Resources-Administration	359,750	-	359,750	(134,598)	-	(134,598)	225,152	-	225,152
1735 Geological Survey	1,052,127	99,657	952,470	-	-	-	1,052,127	99,657	952,470
1740 Land Quality	5,400,890	1,560,581	3,840,309	47,605	-	47,605	5,448,495	1,560,581	3,887,914
1749 DENR-Energy Office	1,693,173	-	1,693,173	(1,056,933)	-	(1,056,933)	636,240	-	636,240
1760 Solid Waste Management	11,578,052	8,260,100	3,317,952	-	-	-	11,578,052	8,260,100	3,317,952
1770 Air Quality Control	4,198,773	4,198,773	-	-	-	-	4,198,773	4,198,773	-
1910 Reserves and Transfers	4,486,537	-	4,486,537	(4,500,000)	-	(4,500,000)	(13,463)	-	(13,463)
1940 Federal-Special-Indirect	2,854,302	2,854,302	-	-	-	-	2,854,302	2,854,302	-
Undesignated									
N/A Compensation Increase Reserve			-	589,737	-	589,737	589,737	-	589,737
N/A State Retirement Contributions	-	-	-	464,320	-	464,320	464,320	-	464,320
N/A State Health Plan Reserve	-	-	-	228,570	-	228,570	228,570	-	228,570
						,			
Total	\$228,135,484	\$150,280,572	\$77,854,912	(\$6,421,541)	\$278,788	(\$6,700,329)	\$221,713,943	\$150,559,360	\$71,154,583

Environmental Quality Page H 25

Summary of General Fund Total Requirement FTE Fiscal Year 2017-18 2017 Legislative Session

Budge	t Code 14300	<u>Base</u>	<u>Legislative</u>	<u>Changes</u>	Revised
Fund Code	Fund Name	Total Requirements	Net Appropriation	Receipts	Total Requirements
1125	DENR - Coal Ash Management	(3.28)	-	-	(3.28)
	Regional Field Offices Support Services	39.00	(14.00)	-	25.00
	Administrative Services	68.45	(5.00)	-	63.45
1315	Marine Fisheries - Administration	26.47	-	-	26.47
1320	Marine Fisheries - Research and Management	111.53	(1.00)	-	110.53
	Marine Fisheries - Law Enforcement	81.00	-	-	81.00
	WIF - Water Infrastructure	7.00	-	-	7.00
1490	Water Supply Protection	59.00	(1.50)	1.50	59.00
	Shellfish Sanitation	24.00	-	-	24.00
1610	LWS - Natural Resource Planning and Construction	7.00	-	-	7.00
	Division of Env. Asst. and Customer Srv. (DEACS)	34.95	(32.50)	-	2.45
	Division of Water Resources Water Planning	32.44	-	-	32.44
	Coastal Management	48.65	-	-	48.65
	DWR - Laboratory Services Water Sciences Section	28.50	-	-	28.50
	Groundwater Protection	11.33	13.00	1.00	25.33
1665	Groundwater Storage Tanks - Leaking	30.20	-	-	30.20
1671	UST - Compliance, Inspection	61.15	-	-	61.15
	State Revolving Fund	-	-	-	-
	Water Resources - Control	138.97	(0.50)	0.50	138.97
1695	Water Resources - Permit Fee	50.74	-	-	50.74
1705	Water Resources - Albemarle/Pamlico Sounds	14.00	-	-	14.00
1710	Water Resources - EPA Grant	2.00	-	-	2.00
1720	Water Resources - Non-Point Source	22.50	-	-	22.50
1725	Wetlands-Program Development	-	-	-	-
1730	Land Resources-Administration	3.04	(1.00)	-	2.04
1735	Geological Survey	12.05	-	-	12.05
	Land Quality	57.02	(3.00)	-	54.02
	DENR-Energy Office	5.00	-	-	5.00
	Solid Waste Management	112.32	-	-	112.32
	Air Quality Control	25.83	-	-	25.83
	Reserves and Transfers	-	-	-	-
1940	Federal-Special-Indirect	-	-	-	-
Total F	TE	1,110.86	(45.50)	3.00	1,068.36

Summary of General Fund Total Requirement FTE Fiscal Year 2018-19 2017 Legislative Session

Budge	t Code 14300	<u>Base</u>	<u>Legislative</u>	<u>Changes</u>	Revised
Fund Code	Fund Name	Total Requirements	Net Appropriation	Receipts	Total Requirements
1125	DENR - Coal Ash Management	(3.28)	-	-	(3.28)
	Regional Field Offices Support Services	39.00	(14.00)	-	25.00
	Administrative Services	68.45	(5.00)	-	63.45
1315	Marine Fisheries - Administration	26.47	-	-	26.47
1320	Marine Fisheries - Research and Management	111.53	(1.00)	-	110.53
	Marine Fisheries - Law Enforcement	81.00	-	-	81.00
	WIF - Water Infrastructure	7.00	-	-	7.00
1490	Water Supply Protection	59.00	(1.50)	1.50	59.00
	Shellfish Sanitation	24.00	-	-	24.00
1610	LWS - Natural Resource Planning and Construction	7.00	-	-	7.00
	Division of Env. Asst. and Customer Srv. (DEACS)	34.95	(32.50)	-	2.45
	Division of Water Resources Water Planning	32.44	-	-	32.44
	Coastal Management	48.65	-	-	48.65
	DWR - Laboratory Services Water Sciences Section	28.50	-	-	28.50
	Groundwater Protection	11.33	13.00	1.00	25.33
1665	Groundwater Storage Tanks - Leaking	30.20	-	-	30.20
1671	UST - Compliance, Inspection	61.15	-	-	61.15
	State Revolving Fund	-	-	-	-
	Water Resources - Control	138.97	(0.50)	0.50	138.97
1695	Water Resources - Permit Fee	50.74	-	-	50.74
1705	Water Resources - Albemarle/Pamlico Sounds	14.00	-	-	14.00
1710	Water Resources - EPA Grant	2.00	-	-	2.00
1720	Water Resources - Non-Point Source	22.50	-	-	22.50
1725	Wetlands-Program Development	-	-	-	-
1730	Land Resources-Administration	3.04	(1.00)	-	2.04
1735	Geological Survey	12.05	-	-	12.05
	Land Quality	57.02	(3.00)	-	54.02
	DENR-Energy Office	5.00	-	-	5.00
	Solid Waste Management	112.32	-	-	112.32
	Air Quality Control	25.83	-	-	25.83
	Reserves and Transfers	-	-	-	-
1940	Federal-Special-Indirect	-	-	-	-
Total F	TE	1,110.86	(45.50)	3.00	1,068.36

Environmental Quality	GEN	NERA	L FUND	
Recommended Base Budget	FY 17-18 \$77,854,912		FY 18-19 \$77,854,912	
Legislative Changes				
Reserve for Salaries and Benefits				
25 Compensation Increase Reserve Fund Code: N/A	\$589,737	R	\$589,737	R
Provides funding for a salary increase equal to the greater of 1.5% of an employee's base salary or \$750. Total revised net appropriations for State and local employee salaries are \$12 billion in FY 2017-18 and \$12.2 billion in FY 2018-19.				
26 State Retirement Contributions Fund Code: N/A	\$100,093	R	\$464,320	R
Increases the State's contribution for members of the Teachers' and State Employees' Retirement System (TSERS) to fund the actuarially determined contribution and increased retiree medical premiums supported by the General Fund for the 2017-19 fiscal biennium. The revised net General Fund appropriation for TSERS statewide is \$1.7 billion in FY 2017-18 and \$1.8 billion in FY 2018-19, an increase of \$33.5 million for FY 2017-18 and \$169.6 million for FY 2018-19.				
27 State Health Plan Fund Code: N/A	\$107,864	R	\$228,570	R
Provides additional funding to continue health benefit coverage for enrolled active employees supported by the General Fund for the 2017-19 fiscal biennium. The revised net General Fund appropriation for enrolled active employees statewide is \$1.5 billion in FY 2017-18 and FY 2018-19, an increase of \$52.2 million for FY 2017-18 and \$110.7 million for FY 2018-19.				

FY 18-19 FY 17-18 Department-wide 28 Management Flexibility Reduction (\$4,500,000)R (\$4,500,000)Fund Code: 1910 Reduces funds available to the Department and provides the Secretary discretion to find efficiencies. A portion of these funds is redirected to the Department of Agriculture and Consumer Services to offset costs potentially incurred through intervention in federal litigation over the Environmental Protection Agency's Waters of the United States rule. The Secretary may not reduce funds in the Division of Marine Fisheries, the Division of Water Infrastructure, or the Public Water Supply Section of the Division of Water Resources to meet this requirement. The revised net appropriation for the Department following this change is \$73.4 million in each year of the biennium. Administrative Services 29 Administrative Positions (\$321,625)(\$321,625)Fund Code: 1140 -3.00 -3.00 Eliminates the salaries and benefits of 3 filled positions in the Administrative Services division. Per G.S. 143B-9, the Secretary shall identify another existing position to act as Chief Deputy. 60010378 - Legislative Affairs Program Manager (1.0 FTE) 60035434 - Information/Communications Spec. III (1.0 FTE) 60035619 - DENR Chief Deputy (1.0 FTE) The revised net appropriation for Administrative Services including all changes is \$6.5 million in each year of the biennium. 30 Environmental Education R (\$165,253)(\$165,253)Fund Code: 1140 -2.00 -2.00 Eliminates the Environmental Education program and the salaries and benefits of its 2 filled positions. This program provides educational resources related to natural resource stewardship.

60036086 - Program Development Coordinator (1.0 FTE) 60036087 - Educational Development Consultant (1.0 FTE)

The revised net appropriation for Administrative Services including all changes is \$6.5 million in each year of the biennium.

	J	FY 17-18		FY 18-19	
Coastal	I Management				
	Operating Expenses Fund Code: 1625	(\$27,172)	R	(\$27,172)	R
N fe	Shifts funding for operating expenses for the Division of Coastal Management from net appropriations to federal funds and permit ee receipts. The revised net appropriation for the Division is \$1.3 million in each year of the biennium.				
Energy	Office				
	Jniversity Energy Centers Fund Code: 1749	(\$1,056,933)	R	(\$1,056,933)	R
fo a fo	Eliminates energy research funding provided to the Department or the energy centers at NC State University, NC A&T University, and Appalachian State University. The revised net appropriation or the Energy Office administration following this change is \$636,240 in each year of the biennium.				
Energy	, Mineral, and Land Resources (DEMLR)				
	/acant Positions Fund Code: 1740	(\$202,395)	R	(\$202,395)	R
E	Eliminates the salaries and benefits of 3 positions within DEMLR.	-3.00		-3.00	
6	50032488 - Environmental Specialist (1.0 FTE) 50032436 - Engineer (1.0 FTE) 50032440 - Environmental Specialist (1.0 FTE)				
fo a	As of the end of February 2017, these positions had been vacant or over 10 months. The remaining net appropriation for salaries and benefits in the Land Quality program following this change is 63.2 million in each year of the biennium.				
	Senior Advisor for Policy and Innovation Fund Code: 1730	(\$134,598)	R	(\$134,598)	R
	Eliminates the salary and benefits of the filled Senior Advisor for Policy and Innovation position.	-1.00		-1.00	
6	60014877 - Sr. Advisor, Policy & Innovation (1.0 FTE)				
	The revised net appropriation for DEMLR administration following his change is \$225,152 in each year of the biennium.				

		FY 17-18		FY 18-19	
35	Dam Safety Program Fund Code: 1740	\$250,000	R	\$250,000	R
	Continues funding for the Dam Safety Program at the same level as FY 2015-17 and makes the funding recurring. These funds will be used to hire contract or temporary positions to manage and conduct the annual reviews of the emergency action plans and associated dam safety inspections and technical assistance for intermediate- and high-hazard dams as required by Part 5 of S.L. 2014-122, the Coal Ash Management Act of 2014. The revised net appropriation for miscellaneous contracts in the Land Quality program following this change is \$315,475 in each year of the biennium.				
Enviro	onmental Assistance and Customer Srv. (DEACS)				
36	DEACS Programs Fund Code: 1615	(\$2,910,595)	R	(\$2,910,595)	R
	Eliminates funding for DEACS programs including waste reduction and increased recycling efforts. The revised net appropriation for DEACS programs following this change is \$0 in each year of the biennium.	-32.50		-32.50	
37	Regional Office Support Fund Code: 1130	(\$1,346,780)	R	(\$1,346,780)	R
	Reduces funding for DEACS support in DEQ's regional offices by 50%. To achieve this reduction, DEQ shall eliminate 2 positions from each of the 7 Regional Offices and may reduce operating expenses and/or salary reserve to achieve the remainder. The revised net appropriation for DEACS Regional Offices following this change is \$1.3 million in each year of the biennium.	-14.00		-14.00	
Marin	e Fisheries				
38	Vacant Position Fund Code: 1320	(\$60,841)	R	(\$60,841)	R
	Eliminates the salary and benefits of 1 vacant position within Marine Fisheries.	-1.00		-1.00	
	60032574 - Stock Assessment Scientist (1.0 FTE)				
	As of the end of February 2017, this position had been vacant for over 17 months. The revised net appropriation for salaries and benefits within the Research and Management Section of Marine Fisheries is \$4.1 million in each year of the biennium.				

		FY 17-18		FY 18-19	
39	Fisheries Information Network Maintenance Fund Code: 1315	\$100,000	R	\$100,000	R
	Provides funding for annual licensing and hosting fees needed to support an upgraded Fisheries Information Network (FIN). FIN is the Division's database for collecting and managing statistical data and information on North Carolina's commercial fisheries. The revised net appropriation for maintenance of FIN is \$100,000 in each year of the biennium.				
40	Oyster Sanctuaries Fund Code: 1320	\$1,000,000	R	\$1,000,000	R
	Continues funding for oyster sanctuaries at the same level as FY 2016-17 and makes the funding recurring. The revised net appropriation for oyster sanctuaries is \$1.4 million in each year of the biennium.				
41	Shellfish Rehabilitation Fund Code: 1320	\$150,000	R	\$300,000	R
	Continues funding for cultch planting at the FY 2016-17 level and makes the funding recurring. The revised net appropriation for cultch planting is \$1.1 million in FY 2017-18 and \$1.2 million in FY 2018-19.				
42	Oyster Study and Shellfish Mariculture Plan Fund Code: 1320	\$150,000	NR		
	Provides \$150,000 on a nonrecurring basis for Division of Marine Fisheries to contract with the North Carolina Policy Collaboratory to study and advance efforts to ecologically restore and achieve economic stability of the shellfish industry and to develop a Shellfish Mariculture Plan. The revised net appropriation for this study and plan development is \$150,000 in FY 2017-18 only.				
Wate	Resources				
43	Water Quality Position Fund Code: 1690	(\$33,864)	R	(\$33,864)	R
	Shifts funding for 0.5 positions to federal receipts. The revised net appropriation for the Water Quality Control program following this change is \$6.5 million in each year in the biennium.	-0.50		-0.50	

	FY 17-18		FY 18-19	Í
 Water Supply Positions Fund Code: 1490 Shifts funding for 1.5 positions to federal grants and other receipts. The revised net appropriation for the Water Supply Protection program following this change is \$117,394 in each year of the biennium. 	(\$118,060) -1.50	R	(\$118,060) -1.50	R
45 On-Site Wastewater Program Fund Code: 1660	\$1,245,160	R	\$1,245,160	R
Adjusts the budget to reflect the transfer of the On-Site Water Protection Unit from the Department of Health and Human Services to the Department of Environmental Quality as a Type I transfer, per G.S. 143A-6. Two corresponding items can be found in the special fund pages that show the transfer of related funds into Well Construction and On-Site Subsurface Waste. A corresponding special provision provides additional detail. The revised net appropriation for the On-Site Wastewater program is \$1.2 million in each year of the biennium.	13.00		13.00	
Total Legislative Changes	(\$7,335,262)	R	(\$6,700,329)	R
	\$150,000	NR		
Total Position Changes	-45.50		-45.50	
Revised Budget	\$70,669,650		\$71,154,583	

Recommended Budget Requirements Requirements Receipts Requirements: Requirements: Well Construction (Fund: TBD) Requirements: Well Construction (Fund: TBD) Requirements: Well Construction (Fund: TBD) Requirements: Separate Requirements: Well Construction (Fund: TBD) Requirements: Requirements: Well Construction (Fund: TBD) Requirements: Separate Requirements	DENR - Special			Budget Code: 2	24300
Recommended Budget Requirements \$73,786,686 \$73,786,686 Receipts \$73,763,049 \$73,763,049 Positions 198.00 198.00 Legislative Changes Requirements: Well Construction (Fund: TBD) \$254,392 R \$254,392 R Adjusts the budget to reflect the transfer of special funds related to well construction for the On-Site Water Protection Unit from the Department of Health and Human Services to the Department of Environmental Quality as a Type I transfer, per G.S. 143A-6. A related item can be found in the General Fund pages that shows the transfer of special funds related to on-site subsurface waste for the On-Site Water Protection Unit from the Department of Health and Human Services to the Department of Hum		FY 20	017-18	FY 20 ⁻	18-19
Receipts \$73,763,049 \$73,763,049 Positions 198.00 198.00 Legislative Changes Requirements: Well Construction (Fund: TBD) \$254,392 R \$254,392 R Adjusts the budget to reflect the transfer of special funds related to well construction for the On-Site Water Protection Unit from the Department of Environmental Quality as a Type I transfer, per G.S. 143A-6. A related item can be found in the General Fund pages that shows the transfer of related funds to the On-Site Wastewater Program. On-Site Subsurface Waste (Fund: TBD) \$25,000 R \$25,000 R Adjusts the budget to reflect the transfer of special funds related to on-site subsurface waste for the On-Site Wastewater Program. On-Site Water Protection Unit from the Department of Health and Human Services to the Department of Environmental Quality as a Type I transfer, per G.S. 143A-6. A related item can be found in the General Fund pages that shows the transfer of related funds to the On-Site Wastewater Program. Subtotal Legislative Changes \$279,392 R \$279,392 R	Beginning Unreserved Fund Balance	\$47,2	51,591	\$47,22	7,954
Receipts \$73,763,049 \$73,763,049 Positions 198.00 198.00 Legislative Changes Requirements: Well Construction (Fund: TBD) \$254,392 R \$254,392 R Adjusts the budget to reflect the transfer of special funds related to well construction for the On-Site Water Protection Unit from the Department of Environmental Quality as a Type I transfer, per G.S. 143A-6. A related item can be found in the General Fund pages that shows the transfer of special funds related to on-site Wastewater Program. On-Site Subsurface Waste (Fund: TBD) \$25,000 R \$25,000 R Adjusts the budget to reflect the transfer of special funds to the On-Site Wastewater Program. On-Site Water Protection Unit from the Department of Health and Human Services to the Department of Environmental Quality as a Type I transfer, per G.S. 143A-6. A related item can be found in the General Fund pages that shows the transfer of related funds to the On-Site Wastewater Program. Subtotal Legislative Changes \$279,392 R \$279,392 R	Recommended Budget				
Positions 198.00 198.00 Legislative Changes Requirements: Well Construction (Fund: TBD) Adjusts the budget to reflect the transfer of special funds related to well construction for the On-Site Water Protection Unit from the Department of Health and Human Services to the Department of Environmental Quality as a Type I transfer, per G.S. 143A-6. A related item can be found in the General Fund pages that shows the transfer of special funds related to on-site subsurface waste for the On-Site Water Protection Unit from the Department of Health and Human Services to the Department of Health and Human Services to the Department of Health and Human Services to the Department of Environmental Quality as a Type I transfer, per G.S. 143A-6. A related item can be found in the General Fund pages that shows the transfer of related funds to the On-Site Wastewater Program. Subtotal Legislative Changes 198.00 \$254,392 R \$25,000 R	Requirements	\$73,7	86,686	\$73,78	6,686
Legislative Changes Requirements: Well Construction (Fund: TBD) \$254,392 R \$254,392 R Adjusts the budget to reflect the transfer of special funds related to well construction for the On-Site Water Protection Unit from the Department of Health and Human Services to the Department of Environmental Quality as a Type I transfer, per G.S. 143A-6. A related item can be found in the General Fund pages that shows the transfer of special funds to the On-Site Wastewater Program. On-Site Subsurface Waste (Fund: TBD) \$25,000 R \$25,000 R Adjusts the budget to reflect the transfer of special funds related to on-site subsurface waste for the On-Site Water Protection Unit from the Department of Health and Human Services to the Department of Environmental Quality as a Type I transfer, per G.S. 143A-6. A related item can be found in the General Fund pages that shows the transfer of related funds to the On-Site Wastewater Program. Subtotal Legislative Changes \$279,392 R \$279,392 R	Receipts	\$73,7	63,049	\$73,76	3,049
Well Construction (Fund: TBD) Adjusts the budget to reflect the transfer of special funds related to well construction for the On-Site Water Protection Unit from the Department of Health and Human Services to the Department of Environmental Quality as a Type I transfer, per G.S. 143A-6. A related item can be found in the General Fund pages that shows the transfer of related funds to the On-Site Wastewater Program. On-Site Subsurface Waste (Fund: TBD) Adjusts the budget to reflect the transfer of special funds related to on-site subsurface waste for the On-Site Water Protection Unit from the Department of Health and Human Services to the Department of Environmental Quality as a Type I transfer, per G.S. 143A-6. A related item can be found in the General Fund pages that shows the transfer of related funds to the On-Site Wastewater Program. Subtotal Legislative Changes \$25,000 R \$25,000 R \$25,000 R \$0.00 0.00 R \$25,000 R \$25,000 R \$25,000 R \$25,000 R \$25,000 R \$27,000 R	Positions	1	98.00	19	00.86
Well Construction (Fund: TBD) Adjusts the budget to reflect the transfer of special funds related to well construction for the On-Site Water Protection Unit from the Department of Health and Human Services to the Department of Environmental Quality as a Type I transfer, per G.S. 143A-6. A related item can be found in the General Fund pages that shows the transfer of special funds related to on-site subsurface waste (Fund: TBD) Adjusts the budget to reflect the transfer of special funds related to on-site subsurface waste for the On-Site Water Protection Unit from the Department of Health and Human Services to the Department of Environmental Quality as a Type I transfer, per G.S. 143A-6. A related item can be found in the General Fund pages that shows the transfer of related funds to the On-Site Wastewater Program. Subtotal Legislative Changes \$254,392 R \$0 NR \$25,000 R \$25,000 R \$0 NR \$0 NR \$0 NR \$0 OND \$25,000 R \$25	_egislative Changes				
Adjusts the budget to reflect the transfer of special funds related to well construction for the On-Site Water Protection Unit from the Department of Health and Human Services to the Department of Environmental Quality as a Type I transfer, per G.S. 143A-6. A related item can be found in the General Fund pages that shows the transfer of related funds to the On-Site Wastewater Program. On-Site Subsurface Waste (Fund: TBD) Adjusts the budget to reflect the transfer of special funds related to on-site subsurface waste for the On-Site Water Protection Unit from the Department of Health and Human Services to the Department of Environmental Quality as a Type I transfer, per G.S. 143A-6. A related item can be found in the General Fund pages that shows the transfer of related funds to the On-Site Wastewater Program. Subtotal Legislative Changes \$279,392 R \$0 NR \$25,000 R \$25,000 R \$0 NR \$0 N	Requirements:				
funds related to well construction for the On-Site Water Protection Unit from the Department of Health and Human Services to the Department of Environmental Quality as a Type I transfer, per G.S. 143A-6. A related item can be found in the General Fund pages that shows the transfer of related funds to the On-Site Wastewater Program. On-Site Subsurface Waste (Fund: TBD) Adjusts the budget to reflect the transfer of special funds related to on-site subsurface waste for the On- Site Water Protection Unit from the Department of Health and Human Services to the Department of Environmental Quality as a Type I transfer, per G.S. 143A-6. A related item can be found in the General Fund pages that shows the transfer of related funds to the On-Site Wastewater Program. Subtotal Legislative Changes \$2.00 2.00 2.00 8 \$25,000 R \$0 NR \$0 NR \$0 NR \$0 NR \$0 NR \$10.00 9	Well Construction (Fund: TBD)	\$254,392	R	\$254,392	R
Water Protection Unit from the Department of Health and Human Services to the Department of Environmental Quality as a Type I transfer, per G.S. 143A-6. A related item can be found in the General Fund pages that shows the transfer of related funds to the On-Site Wastewater Program. On-Site Subsurface Waste (Fund: TBD) Adjusts the budget to reflect the transfer of special funds related to on-site subsurface waste for the On-Site Water Protection Unit from the Department of Health and Human Services to the Department of Environmental Quality as a Type I transfer, per G.S. 143A-6. A related item can be found in the General Fund pages that shows the transfer of related funds to the On-Site Wastewater Program. Subtotal Legislative Changes \$2.00 2.00 2.00 8 \$25,000 R \$0 NR \$0 NR \$0 O.00 0.00 8 \$25,000 R \$0 NR \$0 NR \$0 NR \$10		\$0	NR	\$0	NR
Adjusts the budget to reflect the transfer of special \$0 NR \$0 NR funds related to on-site subsurface waste for the On-Site Water Protection Unit from the Department of Health and Human Services to the Department of Environmental Quality as a Type I transfer, per G.S. 143A-6. A related item can be found in the General Fund pages that shows the transfer of related funds to the On-Site Wastewater Program. Subtotal Legislative Changes \$0 NR \$0 NR 0.00 0.00 80 NR \$0 NR \$	Water Protection Unit from the Department of Health and Human Services to the Department of Environmental Quality as a Type I transfer, per G.S. 143A-6. A related item can be found in the General Fund pages that shows the transfer of related funds	2.00		2.00	
funds related to on-site subsurface waste for the On- Site Water Protection Unit from the Department of Health and Human Services to the Department of Environmental Quality as a Type I transfer, per G.S. 143A-6. A related item can be found in the General Fund pages that shows the transfer of related funds to the On-Site Wastewater Program. Subtotal Legislative Changes \$279,392 R \$279,392 R	On-Site Subsurface Waste (Fund: TBD)	\$25,000	R	\$25,000	R
Site Water Protection Unit from the Department of Health and Human Services to the Department of Environmental Quality as a Type I transfer, per G.S. 143A-6. A related item can be found in the General Fund pages that shows the transfer of related funds to the On-Site Wastewater Program. Subtotal Legislative Changes \$279,392 R \$279,392 R		\$0	NR	\$0	NR
	Site Water Protection Unit from the Department of Health and Human Services to the Department of Environmental Quality as a Type I transfer, per G.S. 143A-6. A related item can be found in the General Fund pages that shows the transfer of related funds	0.00		0.00	
\$0 NR \$0 NR	Subtotal Legislative Changes	\$279,392	R	\$279,392	R
2.00 2.00		•	NR	•	NR

Receipts:

	FY 2	FY 2017-18		FY 2018-19		
Well Construction (Fund: TBD)	\$254,392	R	\$254,392	R		
Adjusts the budget to reflect the transfer of special funds related to well construction for the On-Site Water Protection Unit from the Department of Health and Human Services to the Department of Environmental Quality as a Type I transfer, per G.S. 143A-6. A related item can be found in the General Fund pages that shows the transfer of related funds to the On-Site Wastewater Program.	\$0	NR	\$0	NR		
On-Site Subsurface Waste (Fund: TBD)	\$25,000	R	\$25,000	R		
Adjusts the budget to reflect the transfer of special funds related to well construction for the On-Site Water Protection Unit from the Department of Health and Human Services to the Department of Environmental Quality as a Type I transfer, per G.S. 143A-6. A related item can be found in the General Fund pages that shows the transfer of related funds to the On-Site Wastewater Program.	\$0	NR	\$0	NR		
Subtotal Legislative Changes	\$279,392	R	\$279,392	R		
	\$0	NR	\$0	NR		
Revised Total Requirements	\$74,066,078 \$74,042,441 (\$23,637)		\$74,066,078			
Revised Total Receipts			\$74,0)42,441		
Change in Fund Balance			(\$23,637)			
Total Positions		200.00	200.0			
Unappropriated Balance Remaining	\$47	,227,954	\$47,204,317			

Wildlife Resources Commission Budget Code 14350

	General Fund Budget	
	FY 2017-18	FY 2018-19
Base Budget		
Requirements	\$73,141,239	\$73,141,239
Receipts	\$61,813,030	\$61,813,030
Net Appropriation	\$11,328,209	\$11,328,209
Legislative Changes		
Requirements	\$299,407	\$413,961
Receipts	\$949,565	\$949,565
Net Appropriation	(\$650,158)	(\$535,604)
Revised Budget		
Requirements	\$73,440,646	\$73,555,200
Receipts	\$62,762,595	\$62,762,595
Net Appropriation	\$10,678,051	\$10,792,605
	General Fund FTE	
Base Budget	647.81	647.81
Legislative Changes	1.00	1.00
Revised Budget	648.81	648.81

Summary of General Fund Appropriations Fiscal Year 2017-18 2017 Legislative Session

Wildlif	e Resources Commission										
Budge	t Code 14350		Base Budget		Legislative Changes		<u>jes</u>	Revised Bude		<u>lget</u>	
Fund				Net			Net			Net	
	Fund Name	Requirements	Receipts	Appropriation	Requirements	Receipts	Appropriation	Requirements	Receipts	Appropriation	
1101	Administrative Policy and Regulation	1,438,307	1,315,008	123,299	-	-	-	1,438,307	1,315,008	123,299	
1111	Controller's Office	888,650	802,414	86,236	-	-	-	888,650	802,414	86,236	
1112	Customer Support Services	1,875,815	1,711,323	164,492	-	-	-	1,875,815	1,711,323	164,492	
	Information Technology	2,131,803	1,702,339	429,464	-	-	-	2,131,803	1,702,339	429,464	
1114	Watercraft Registration and Titling	1,178,847	1,043,472	135,375	-	-	-	1,178,847	1,043,472	135,375	
1115	Purchasing and Distribution	522,164	474,135	48,029	-	-	-	522,164	474,135	48,029	
1116	Budget, Planning, and Audit	210,823	186,808	24,015	-	-	-	210,823	186,808	24,015	
1117	Human Resources	476,309	427,743	48,566	-	-	-	476,309	427,743	48,566	
1121	Enforcement	22,035,367	17,470,587	4,564,780	-	-	-	22,035,367	17,470,587	4,564,780	
1131	Wildlife Education	4,074,780	3,134,886	939,894	-	-	-	4,074,780	3,134,886	939,894	
	Pisgah Education Center	(3,267)	(2,450)	(817)	-	-	-	(3,267)	(2,450)	(817)	
1133	Centennial Education Center	(450)	(338)	(112)	-	-	-	(450)	(338)	(112)	
1134	Outer Banks Education Center	(320)		(320)	-	-	-	(320)	-	(320)	
1135	Publications	1,009,346	1,030,798	(21,452)	-	-	-	1,009,346	1,030,798	(21,452)	
1141	Inland Fisheries	7,790,054	7,537,908	252,146	-	-	-	7,790,054	7,537,908	252,146	
1142	Habitat Conservation and Aquatic NGME	929,891	826,776	103,115	-	-	-	929,891	826,776	103,115	
1151	Wildlife Management	5,260,908	4,756,514	504,394	-	-	-	5,260,908	4,756,514	504,394	
1152	Wildlife Diversity Program	1,605,854	1,310,395	295,459	-	-	-	1,605,854	1,310,395	295,459	
	Waterfowl Program	256,632	240,607	16,025	-	-	-	256,632	240,607	16,025	
	Engineering Water Access	7,160,452	6,717,506	442,946	-	-	-	7,160,452	6,717,506	442,946	
1162	Engineering and Facilities Management	481,885	464,390	17,495	-	-	-	481,885	464,390	17,495	
1166	Gamelands Operations and Maintenance	12,602,885	9,645,733	2,957,152	-	-	-	12,602,885	9,645,733	2,957,152	
1171	Wildlife Appropriations	4,593		4,593	-	949,565	(949,565)	4,593	949,565	(944,972)	
1181	Habitat Conservation	1,209,911	1,016,476	193,435	-	-	-	1,209,911	1,016,476	193,435	
1191	Outdoor Heritage Advisory Council	-	-	-	112,000	-	112,000	112,000	-	112,000	
Undes	ignated										
N/A	Compensation Increase Reserve	-	-	-	137,476	-	137,476	137,476	-	137,476	
N/A	State Retirement Contributions	-		-	23,286	-	23,286	23,286	-	23,286	
N/A	State Health Plan Reserve	-	-	-	26,645	-	26,645	26,645	-	26,645	
Total		\$73,141,239	\$61,813,030	\$11,328,209	\$299.407	\$949,565	(\$650,158)	\$73,440,646	\$62,762,595	\$10,678,051	

Wildlife Resources Commission Page H 37

Summary of General Fund Appropriations Fiscal Year 2018-19 2017 Legislative Session

Wildlif	e Resources Commission									
Budge	t Code 14350		Base Budget		<u>Le</u>	gislative Chan	ges	<u>R</u>	evised Budget	
Fund				Net			Net			Net
Code	Fund Name	Requirements	Receipts	Appropriation	Requirements	Receipts	Appropriation	Requirements	Receipts	Appropriation
1101	Administrative Policy and Regulation	1,438,307	1,315,008	123,299	-	-	-	1,438,307	1,315,008	123,299
1111	Controller's Office	888,650	802,414	86,236	-	-	-	888,650	802,414	86,236
1112	Customer Support Services	1,875,815	1,711,323	164,492	-	-	-	1,875,815	1,711,323	164,492
1113	Information Technology	2,131,803	1,702,339	429,464	-	-	-	2,131,803	1,702,339	429,464
	Watercraft Registration and Titling	1,178,847	1,043,472	135,375	-	-	-	1,178,847	1,043,472	135,375
1115	Purchasing and Distribution	522,164	474,135	48,029	-	-	-	522,164	474,135	48,029
1116	Budget, Planning, and Audit	210,823	186,808	24,015	-	-	-	210,823	186,808	24,015
1117	Human Resources	476,309	427,743	48,566	-	-	-	476,309	427,743	48,566
1121	Enforcement	22,035,367	17,470,587	4,564,780	-	-	-	22,035,367	17,470,587	4,564,780
	Wildlife Education	4,074,780	3,134,886	939,894	-	-	-	4,074,780	3,134,886	939,894
1132	Pisgah Education Center	(3,267)	(2,450)	(817)	-	-	-	(3,267)	(2,450)	(817)
1133	Centennial Education Center	(450)	(338)	(112)	-	-	-	(450)	(338)	(112)
1134	Outer Banks Education Center	(320)	-	(320)	-	-	-	(320)	-	(320)
1135	Publications	1,009,346	1,030,798	(21,452)	-	-	-	1,009,346	1,030,798	(21,452)
1141	Inland Fisheries	7,790,054	7,537,908	252,146	-	-	-	7,790,054	7,537,908	252,146
1142	Habitat Conservation and Aquatic NGME	929,891	826,776	103,115	-	-	-	929,891	826,776	103,115
	Wildlife Management	5,260,908	4,756,514	504,394	-	-	-	5,260,908	4,756,514	504,394
1152	Wildlife Diversity Program	1,605,854	1,310,395	295,459	-	-	-	1,605,854	1,310,395	295,459
1154	Waterfowl Program	256,632	240,607	16,025	-	-	-	256,632	240,607	16,025
1161	Engineering Water Access	7,160,452	6,717,506	442,946	-	-	-	7,160,452	6,717,506	442,946
1162	Engineering and Facilities Management	481,885	464,390	17,495	-	-	-	481,885	464,390	17,495
1166	Gamelands Operations and Maintenance	12,602,885	9,645,733	2,957,152	-	-	-	12,602,885	9,645,733	2,957,152
1171	Wildlife Appropriations	4,593	-	4,593	-	949,565	(949,565)	4,593	949,565	(944,972)
	Habitat Conservation	1,209,911	1,016,476	193,435	-	-	-	1,209,911	1,016,476	193,435
1191	Outdoor Heritage Advisory Council	-	-	-	112,000	-	112,000	112,000	-	112,000
	ignated									
	Compensation Increase Reserve	-	-	-	137,476	-	137,476	137,476	-	137,476
	State Retirement Contributions	-	-	-	108,023	-	108,023	108,023	-	108,023
N/A	State Health Plan Reserve	-	-	-	56,462	-	56,462	56,462	-	56,462
Total		\$73,141,239	\$61,813,030	\$11,328,209	\$413,961	\$949,565	(\$535,604)	\$73,555,200	\$62,762,595	\$10,792,605

Wildlife Resources Commission Page H 38

Summary of General Fund Total Requirement FTE Fiscal Year 2017-18 2017 Legislative Session

Wildlif	e Resources Commission				
Budge	t Code 14350	<u>Base</u>	<u>Legislative</u>	<u>Changes</u>	Revised
Fund	Fund Name	Total	Net		Total
		Requirements	Appropriation	Receipts	Requirements
1101	Administrative Policy and Regulation	11.00	-	-	11.00
	Controller's Office	10.00	-	-	10.00
	Customer Support Services	17.00	-	-	17.00
	Information Technology	19.00	-	-	19.00
	Watercraft Registration and Titling	14.00	-	=	14.00
	Purchasing and Distribution	7.00	-	-	7.00
	Budget, Planning, and Audit	2.00	-	-	2.00
	Human Resources	6.00	-	-	6.00
1121	Enforcement	233.00	-	-	233.00
1131	Wildlife Education	43.00	-	-	43.00
	Pisgah Education Center	-	-	-	-
1133	Centennial Education Center	-	=	-	-
1134	Outer Banks Education Center	-	-	-	-
1135	Publications	8.00	-	-	8.00
1141	Inland Fisheries	60.00	-	-	60.00
1142	Habitat Conservation and Aquatic NGME	9.00	-	-	9.00
		39.00	-	-	39.00
	Wildlife Diversity Program	16.00	-	-	16.00
1154	Waterfowl Program	1.00	-	-	1.00
1161	Engineering Water Access	59.55	-	-	59.55
1162	Engineering and Facilities Management	3.00	-	-	3.00
1166	Gamelands Operations and Maintenance	77.26	-	-	77.26
1171	Wildlife Appropriations	-	-	-	-
	Habitat Conservation	13.00	-	-	13.00
1191	Outdoor Heritage Advisory Council	-	1.00	-	1.00
Total F	TE	647.81	1.00		648.81

Summary of General Fund Total Requirement FTE Fiscal Year 2018-19 2017 Legislative Session

Wildlif	e Resources Commission				
Budge	t Code 14350	<u>Base</u>	<u>Legislative</u>	<u>Changes</u>	Revised
Fund		Total	Net		Total
Code	Fund Name	Requirements	Appropriation	Receipts	Requirements
1101	Administrative Policy and Regulation	11.00	-	-	11.00
1111	Controller's Office	10.00	-	-	10.00
	Customer Support Services	17.00	-	-	17.00
	Information Technology	19.00	-	-	19.00
1114	Watercraft Registration and Titling	14.00	-	-	14.00
	Purchasing and Distribution	7.00	-	-	7.00
1116	Budget, Planning, and Audit	2.00	-	-	2.00
1117	Human Resources	6.00	-	-	6.00
1121	Enforcement	233.00	-	-	233.00
1131	Wildlife Education	43.00	-	-	43.00
1132	Pisgah Education Center	-	-	-	-
1133	Centennial Education Center	-	-	-	-
1134	Outer Banks Education Center	-	-	-	-
1135	Publications	8.00	-	-	8.00
1141	Inland Fisheries	60.00	-	-	60.00
1142	Habitat Conservation and Aquatic NGME	9.00	-	-	9.00
1151	Wildlife Management	39.00	-	-	39.00
1152	Wildlife Diversity Program	16.00	-	-	16.00
1154	Waterfowl Program	1.00	-	-	1.00
1161	Engineering Water Access	59.55	-	-	59.55
1162	Engineering and Facilities Management	3.00	-	-	3.00
1166	Gamelands Operations and Maintenance	77.26	-	-	77.26
1171	Wildlife Appropriations	-	-	-	-
1181	Habitat Conservation	13.00	-	-	13.00
1191	Outdoor Heritage Advisory Council	-	1.00	-	1.00
Total F	I TE	647.81	1.00	_	648.81

Wildlife Resources Commission	GE	GENERAL FUND		
Recommended Base Budget	FY 17-18 \$11,328,209		FY 18-19 \$11,328,209	
Legislative Changes				
Reserve for Salaries and Benefits				
46 Compensation Increase Reserve Fund Code: N/A	\$137,476	R	\$137,476	R
Provides funding for a salary increase equal to the greater of 1.5% of an employee's base salary or \$750. Total revised net appropriations for State and local employee salaries are \$12 billion in FY 2017-18 and \$12.2 billion in FY 2018-19.				
47 State Retirement Contributions Fund Code: N/A	\$23,286	R	\$108,023	R
Increases the State's contribution for members of the Teachers' and State Employees' Retirement System (TSERS) to fund the actuarially determined contribution and increased retiree medical premiums supported by the General Fund for the 2017-19 fiscal biennium. The revised net General Fund appropriation for TSERS statewide is \$1.7 billion in FY 2017-18 and \$1.8 billion in FY 2018-19, an increase of \$33.5 million for FY 2017-18 and \$169.6 million for FY 2018-19.				
48 State Health Plan Fund Code: N/A	\$26,645	R	\$56,462	R
Provides additional funding to continue health benefit coverage for enrolled active employees supported by the General Fund for the 2017-19 fiscal biennium. The revised net General Fund appropriation for enrolled active employees statewide is \$1.5 billion in FY 2017-18 and FY 2018-19, an increase of \$52.2 million for FY 2017-18 and \$110.7 million for FY 2018-19.				
Outdoor Heritage Advisory Council				
49 Outdoor Heritage Advisory Council Director Fund Code: 1191	\$112,000	R	\$112,000	R
Establishes a Director for the Outdoor Heritage Advisory Council. The position shall transition to receipt-support beginning in FY 2020-21. The revised net appropriation for the Outdoor Heritage Advisory Council is \$112,000 in each year of the biennium.	1.00		1.00	

	FY 17-18		FY 18-19	-
Reserves				
50 Agency-wide Reduction Fund Code: 1171	(\$949,565)	R	(\$949,565)	R
Reduces funding for the Wildlife Resources Commission by approximately 8.4%. This reduction is based on over-realized receipts and positions that have been vacant 12 months or more as of the end of February 2017. The revised net appropriation for the Wildlife Resources Commission including all changes is \$10.5 million in each year of the biennium.				
Total Legislative Changes	(\$650,158)	R	(\$535,604)	R
Total Position Changes	1.00		1.00	
Revised Budget	\$10,678,051		\$10,792,605	

Department of Commerce Budget Code 14600

General Fund Budget							
	FY 2017-18	FY 2018-19					
Base Budget							
Requirements	\$197,506,855	\$197,506,855					
Receipts	\$63,091,924	\$63,091,924					
Net Appropriation	\$134,414,931	\$134,414,931					
Legislative Changes							
Requirements	\$16,232,804	\$321,729					
Receipts	\$10,000,000	\$0					
Net Appropriation	\$6,232,804	\$321,729					
Revised Budget							
Requirements	\$213,739,659	\$197,828,584					
Receipts	\$73,091,924	\$63,091,924					
Net Appropriation	\$140,647,735	\$134,736,660					
General Fund FTE							
Base Budget	332.50	332.50					
Legislative Changes	(3.80)	(3.80)					
Revised Budget	328.70	328.70					

Summary of General Fund Appropriations Fiscal Year 2017-18 2017 Legislative Session

Department of Commerce									
Budget Code 14600		Base Budget		Lec	gislative Chan	ges		Revised Budget	
Fund			Net			Net			Net
Code Fund Name	Requirements	Receipts	Appropriation	Requirements	Receipts	Appropriation	Requirements	Receipts	Appropriation
1111 Administrative Services	4,626,117	1,920,369	2,705,748	750,000	-	750,000	5,376,117	1,920,369	3,455,748
1113 Science and Technology	332,505	-	332,505	(166,252)	-	(166,252)	166,253	-	166,253
1114 Economic Development Partnership	17,853,551	120,000	17,733,551	4,084,000	-	4,084,000	21,937,551	120,000	21,817,551
1120 Management Information System Division	885,167	-	885,167	-	-	-	885,167	-	885,167
1130 Labor and Economic Analysis	5,341,939	4,578,706	763,233	-	-	-	5,341,939	4,578,706	763,233
1477 NC BRIM - Operating	-	-	-	-	-	-	-	-	-
1520 Commerce Graphics	186,708	99,293	87,415	-	-	-	186,708	99,293	87,415
1531 Business and Industry Development	-	-	-	-	-	-	-	-	-
1533 NC Business Service Center	-		-	-	-	-	-	-	-
1534 Rural Economic Development Division	12,838,155	-	12,838,155	2,670,906	-	2,670,906	15,509,061	-	15,509,061
1541 International Trade Division	-	-	-	-	-	-	-	-	-
1551 Travel Inquiry Section	547,343	122,844	424,499	-	-	-	547,343	122,844	424,499
1552 Welcome Centers	2,128,587	-	2,128,587	(127,655)	-	(127,655)	2,000,932	-	2,000,932
1561 Wanchese - Marine Industrial Park	-	-	-	-	-	-	-	-	-
1581 Industrial Finance Center	8,160,402		8,160,402	13,760,373	10,000,000	3,760,373	21,920,775	10,000,000	11,920,775
1620 Community Assistance	1,659,207	26,000	1,633,207	1,000,000	-	1,000,000	2,659,207	26,000	2,633,207
1631 Community Development Block Grants	44,223,172	43,620,782	602,390	-	-	-	44,223,172	43,620,782	602,390
1632 Community Assistance - NSP	2,008,908	2,008,908	-	-	-	-	2,008,908	2,008,908	-
1831 Industrial Commission Administration	15,136,653	10,595,022	4,541,631	(46,508)	-	(46,508)	15,090,145	10,595,022	4,495,123
1912 Reserves and Transfers	81,578,441		81,578,441	(5,955,688)	-	(5,955,688)	75,622,753	-	75,622,753
Undesignated									
N/A Compensation Increase Reserve	-	-	-	197,618	-	197,618	197,618	-	197,618
N/A State Retirement Contributions	-		-	32,267	-	32,267	32,267	-	32,267
N/A State Health Plan Reserve	-	-	-	33,743		33,743	33,743	-	33,743
Total	\$197,506,855	\$63,091,924	\$134,414,931	\$16,232,804	\$10,000,000	\$6,232,804	\$213,739,659	\$73,091,924	\$140,647,735

Summary of General Fund Appropriations Fiscal Year 2018-19 2017 Legislative Session

Depart	ment of Commerce									
Budge	t Code 14600		Base Budget		Le	gislative Chang	ges_		Revised Budget	
Fund	Fund Name	Requirements	Receipts	Net	Requirements	Dossinto	Net	Daguiramanta	Receipts	Not Annuantiation
	Administrative Services	4.626.117	1,920,369	Appropriation 2,705,748	250.000	Receipts	Appropriation 250.000	Requirements 4,876,117	1,920,369	Net Appropriation 2,955,748
	Science and Technology	332,505	1,920,369	332,505	(332,505)	<u> </u>	(332,505)	4,070,117	1,920,369	2,955,746
	Economic Development Partnership	,	120,000		1,084,000			18,937,551	120,000	18,817,551
	<u> </u>	17,853,551	120,000	17,733,551	1,084,000	-	1,084,000		120,000	+ · · · · · · · · · · · · · · · · · · ·
	Management Information System Division	885,167	4 570 700	885,167	-	-	-	885,167	4 570 700	885,167
	Labor and Economic Analysis	5,341,939	4,578,706	763,233	-	-	-	5,341,939	4,578,706	763,233
	NC BRIM - Operating				-	-	-	-		
	Commerce Graphics	186,708	99,293	87,415	-	-	-	186,708	99,293	87,415
	Business and Industry Development	-	-	-	-	-	-	-	-	-
	NC Business Service Center	-	-	-	-	-	-	-	-	-
	Rural Economic Development Division	12,838,155	-	12,838,155	(89,094)	-	(89,094)	12,749,061	-	12,749,061
	International Trade Division	-	-	-	-	-	-	-	-	-
	Travel Inquiry Section	547,343	122,844	424,499	-	-	-	547,343	122,844	424,499
	Welcome Centers	2,128,587	-	2,128,587	(127,655)	-	(127,655)	2,000,932	-	2,000,932
	Wanchese - Marine Industrial Park	-	-	-	-	-	-	-	-	-
	Industrial Finance Center	8,160,402	-	8,160,402	-	-	-	8,160,402	-	8,160,402
1620	Community Assistance	1,659,207	26,000	1,633,207	-	-	-	1,659,207	26,000	1,633,207
1631	Community Development Block Grants	44,223,172	43,620,782	602,390	-	-	-	44,223,172	43,620,782	602,390
1632	Community Assistance - NSP	2,008,908	2,008,908	-	-	-	-	2,008,908	2,008,908	-
1831	Industrial Commission Administration	15,136,653	10,595,022	4,541,631	(46,508)	-	(46,508)	15,090,145	10,595,022	4,495,123
1912	Reserves and Transfers	81,578,441	-	81,578,441	(835,315)	-	(835,315)	80,743,126	-	80,743,126
l lucata a	tana ata at									
	ignated				407.040		407.040	407.040		407.040
	Compensation Increase Reserve	-	-	-	197,618	-	197,618	197,618	-	197,618
	State Retirement Contributions	-	-	-	149,685	-	149,685	149,685	-	149,685
N/A	State Health Plan Reserve	-	-	-	71,503	-	71,503	71,503	-	71,503
Total		\$197,506,855	\$63,091,924	\$134,414,931	\$321,729	\$0	\$321,729	\$197,828,584	\$63,091,924	\$134,736,660

Summary of General Fund Total Requirement FTE Fiscal Year 2017-18 2017 Legislative Session

Depart	ment of Commerce				
Budge	t Code 14600	<u>Base</u>	Legislative	Changes	Revised
Fund		Total	Net		Total
Code	Fund Name	Requirements	Appropriation	Receipts	Requirements
1111	Administrative Services	39.50	1.00	-	40.50
1113	Science and Technology	2.80	(2.80)	-	-
1114	Economic Development Partnership	-	-	-	-
1120	Management Information System Division	6.00	-	-	6.00
1130	Labor and Economic Analysis	44.00	-	-	44.00
	NC BRIM - Operating	-	-	-	-
1520	Commerce Graphics	2.00	-	-	2.00
1531	Business and Industry Development	-	-	-	-
1533	NC Business Service Center	-	-	-	-
1534	Rural Economic Development Division	6.00	(1.00)	-	5.00
1541	International Trade Division	-	-	-	-
1551	Travel Inquiry Section	3.00	-	-	3.00
1552	Welcome Centers	42.50	-	-	42.50
1561	Wanchese - Marine Industrial Park	-	-	-	-
1581	Industrial Finance Center	5.45	-	-	5.45
1620	Community Assistance	18.00	-	-	18.00
1631	Community Development Block Grants	8.00	-	-	8.00
1632	Community Assistance - NSP	3.00	-	-	3.00
1831	Industrial Commission Administration	152.25	(1.00)	-	151.25
1912	Reserves and Transfers	-	-	-	-
Total F	TE	332.50	(3.80)	-	328.70

Summary of General Fund Total Requirement FTE Fiscal Year 2018-19 2017 Legislative Session

Depart	ment of Commerce				
Budge	t Code 14600	<u>Base</u>	<u>Legislative</u>	<u>Changes</u>	Revised
Fund		Total	Net		Total
Code	Fund Name	Requirements	Appropriation	Receipts	Requirements
1111	Administrative Services	39.50	1.00	-	40.50
1113	Science and Technology	2.80	(2.80)	-	-
1114	Economic Development Partnership	-	-	-	-
1120	Management Information System Division	6.00	-	-	6.00
1130	Labor and Economic Analysis	44.00	-	=	44.00
1477	NC BRIM - Operating	-	-	=	-
1520	Commerce Graphics	2.00	-	-	2.00
1531	Business and Industry Development	-	-	-	-
1533	NC Business Service Center	-	-	-	-
1534	Rural Economic Development Division	6.00	(1.00)	-	5.00
1541	International Trade Division	-	-	-	-
1551	Travel Inquiry Section	3.00	-	-	3.00
1552	Welcome Centers	42.50	-	-	42.50
1561	Wanchese - Marine Industrial Park	-	-	-	-
1581	Industrial Finance Center	5.45	-	-	5.45
1620	Community Assistance	18.00	-	-	18.00
1631	Community Development Block Grants	8.00	-	-	8.00
1632	Community Assistance - NSP	3.00	-	-	3.00
1831	Industrial Commission Administration	152.25	(1.00)	-	151.25
1912	Reserves and Transfers	-	-	-	-
Total F	TE	332.50	(3.80)	-	328.70

Commerce	GE	NERA	L FUND	
Recommended Base Budget	FY 17-18 \$134,414,931		FY 18-19 \$134,414,931	
Legislative Changes				
Reserve for Salaries and Benefits				
51 Compensation Increase Reserve Fund Code: N/A	\$197,618	R	\$197,618	R
Provides funding for a salary increase equal to the greater of 1.5% of an employee's base salary or \$750. Total revised net appropriations for State and local employee salaries are \$12 billion in FY 2017-18 and \$12.2 billion in FY 2018-19.				
52 State Retirement Contributions Fund Code: N/A	\$32,267	R	\$149,685	R
Increases the State's contribution for members of the Teachers' and State Employees' Retirement System (TSERS) to fund the actuarially determined contribution and increased retiree medical premiums supported by the General Fund for the 2017-19 fiscal biennium. The revised net General Fund appropriation for TSERS statewide is \$1.7 billion in FY 2017-18 and \$1.8 billion in FY 2018-19, an increase of \$33.5 million for FY 2017-18 and \$169.6 million for FY 2018-19.				
53 State Health Plan Fund Code: N/A	\$33,743	R	\$71,503	R
Provides additional funding to continue health benefit coverage for enrolled active employees supported by the General Fund for the 2017-19 fiscal biennium. The revised net General Fund appropriation for enrolled active employees statewide is \$1.5 billion in FY 2017-18 and FY 2018-19, an increase of \$52.2 million for FY 2017-18 and \$110.7 million for FY 2018-19.				

OCITA	te Appropriations committee on Agriculture, Natural, and Economic Ne	,3001003			
		FY 17-18		FY 18-19	
Admi	nistration				
54	Outdoor Recreation Recruitment Fund Code: 1111	\$250,000	R	\$250,000	R
	Provides funding for salary and benefits to establish an Outdoor Recreation Recruitment Director position and the operating costs related to this function. This position shall report directly to the Secretary of Commerce and shall work with the Department and other State agencies to promote North Carolina's outdoor recreation economy and to assist in the recruitment of new businesses to the State. The revised net appropriation for this function is \$250,000 in each year of the biennium.	1.00		1.00	
55	Department of Commerce Website Fund Code: 1111	\$500,000	NR		
	Provides funds to contract for the replacement of the current departmental website with a state-of-the-art website. The revised net appropriation for the Administrative Services Division based on all changes is \$3.5 million in FY 2017-18 and \$3.0 million in FY 2018-19.				
Comr	nerce Finance Center				
56	Job Maintenance and Capital (JMAC) Development Fund Fund Code: 1581	\$1,261,405	NR		
	Provides funds for JMAC payments to Bridgestone, Domtar, Evergreen, and Goodyear. A corresponding item showing the transfer of these funds into the JMAC Fund can be found in the special fund pages. The revised net appropriation for JMAC funds is \$8.8 million in FY 2017-18 and \$7.5 million in FY 2018-19.				
57	Site and Building Development Fund				
	Fund Code: 1581	\$2,498,968	NR		

Provides funds for the new Site and Building Development Fund, which will support site acquisition and onsite preparation for attracting major manufacturing employers. Funding also includes \$10.0 million in receipts transferred from the Industrial Development Fund Utility Account (24609-2568) to this new fund. A corresponding item showing the transfer of these funds from the Utility Account can be found in the special fund pages. Total requirements for this program are \$12.5 million in FY 2017-18. The revised net appropriation for the Site and Building Development Fund is \$2.5 million in FY 2017-18 only.

		FY 17-18		FY 18-19	
Econo	omic Development Partnership of NC (EDPNC)				
58	Tourism Advertising Fund Code: 1114	\$1,000,000 \$1,000,000	R NR	\$1,000,000 R	l .
	Provides additional funding to the Economic Development Partnership of North Carolina (EDPNC) for tourism advertising and marketing. In accordance with G.S. 143B-431.01.(b), these funds are restricted to a research-based comprehensive marketing program directed toward consumers in key markets most likely to travel to North Carolina and shall not be used for ancillary activities, such as statewide branding and business development marketing. The revised net appropriation to EDPNC from all changes is \$21.8 million in FY 2017-18 and \$18.8 million in FY 2018-19.				
59	Domestic and International Advertising Fund Code: 1114	\$2,000,000	NR		
	Provides funds for marketing and advertising of the State to promote economic development, business development, and job recruitment. The revised net appropriation to EDPNC from all changes is \$21.8 million in FY 2017-18 and \$18.8 million in FY 2018-19.				
60	Access NC Replacement Fund Code: 1114	\$84,000	R	\$84,000 R	ł.
	Provides funding to support the development and administration of a new tool to replace the buildings and sites database component of Access NC. The revised net appropriation to EDPNC from all changes is \$21.8 million in FY 2017-18 and \$18.8 million in FY 2018-19.				
Indus	trial Commission				
61	Vacant Position Fund Code: 1831	(\$46,508)	R	(\$46,508) R	!
	Eliminates the salary and benefits of 1 vacant position that has been vacant for more than 12 months.	-1.00		-1.00	
	60080769 - Processing Assistant V (1.0 FTE)				
	The revised net appropriation for the salaries and benefits of the Industrial Commission is \$4.4 million in each year of the biennium.				

FY 17-18

FY 18-19

Office of Science, Technology and Innovation

62 Office of Science, Technology and Innovation Elimination

(\$166,252)

-2.80

R

(\$332,505)

-2.80

Fund Code: 1113

Eliminates the Office of Science, Technology and Innovation, which administers policies and programs relating to the development of next-generation technology companies and the adoption of technology across existing industries. This also eliminates the salaries and benefits of 3 filled positions, effective January 1, 2018, allowing the Office to complete its remaining work.

60081266 - Executive Director (1.0 FTE) 60081265 - Associate Director (1.0 FTE) 60081012 - Administrator (0.8 FTE)

The revised net appropriation for the Office from all changes is \$166,253 in FY 2017-18 and \$0 in FY 2018-19.

Reserves and Transfers

63 Job Development Investment Grants (JDIG)

Fund Code: 1912

(\$4,163,999) NR

Reduces funding for the Job Development Investment Grants (JDIG) Fund based on the Department's assessment of estimated needs for FY 2017-18 and the projected fund balance available to meet these needs. This adjustment does not affect any of the operations of the JDIG Program per Chapter 143B, Part 2G of the North Carolina General Statutes. The revised net appropriation for the JDIG program is \$67.6 million in FY 2017-18 and \$71.7 million

in FY 2018-19.

64 One North Carolina Fund

Fund Code: 1912

(\$8,956,374) NR

Reduces funding for the One North Carolina Fund based on the Department's assessment of estimated needs for FY 2017-18 and the projected fund balance available to meet those needs. This adjustment does not affect any of the operations of the One North Carolina Fund per Chapter 143B, Part 2H of the North Carolina General Statutes. The revised net appropriation for the Fund is \$43,626 in FY 2017-18 and \$9.0 million in FY 2018-19.

FY 17-18 FY 18-19

R

-1.00

65 Regional Wastewater Funding

NR Fund Code: 1912 \$5,000,000

Provides funds to be used for the construction of public infrastructure and improvements to public wastewater facilities, including pretreatment facilities. These funds are for economic development related to addressing the needs of pharmaceutical, biotech processing, telecommunications, and other industries located in the Johnston County Research and Training Zone established pursuant to Chapter 153A of the General Statutes. The revised net appropriation for the project is \$5.0 million.

66 International Recruiting Coordination Office

R \$15,000 \$15,000 Fund Code: 1912

Provides funding to support the operations of the International Recruiting Coordination Office (IRCO). These funds, including \$250,000 in recurring funds for the Office, shall be transferred to a new fund code unique to the IRCO. The revised net appropriation to the Office is \$265,000 in each year of the biennium.

67 Lift Fan Facility Project

Fund Code: 1912 \$3,000,000 NR

Provides funding for a grant-in-aid to assist with costs related to the Lift Fan Facility at Cherry Point Marine Corps Air Station. The revised net appropriation for the Lift Fan Facility Project is \$3.0 million in FY 2017-18 only.

Rural Economic Development Division

68 Vacant Position (\$89,094)(\$89,094)Fund Code: 1534

Eliminates the salary and benefits of 1 vacant position that has been vacant for more than 12 months.

65020258 - Rural Econ. Development Div. Associate (1.0 FTE)

The revised net appropriation for the salaries and benefits in this Division is \$2.3 million in each year of the biennium.

-1.00

FY 17-18

FY 18-19

69 Downtown Revitalization and Economic Development Grants

Fund Code: 1534

NR \$2,760,000

Provides funding for grants-in-aid for revitalization and economic development projects in municipalities across the State. A corresponding special provision directs the use of these funds. The revised net appropriation for Downtown Revitalization and Economic Development Grants is \$2.8 million in FY 2017-18 only.

70 Main Street Solutions

Fund Code: 1620

NR

\$1,000,000

Provides funds to offer reimbursable matching grants to local governments to assist planning agencies and small businesses with efforts to revitalize downtown areas. A corresponding special provision directs the use of these funds. The revised net appropriation for Main Street Solutions is \$1.0 million in FY 2017-18 only.

Welcome Centers

71 Operating Budget Fund Code: 1552

(\$127,655)

 R

(\$127,655)

Reduces the operating budget for the Welcome Centers Division by 5%. The revised net appropriation to the Division is \$2.4 million in each year of the biennium.

Workforce Solutions

72 Apprenticeship Program Fund Code: 1912

of the biennium.

(\$850,315)

(\$850,315)

Adjusts the budget to reflect the transfer of the Apprenticeship Program from the Division of Workforce Solutions at the Department of Commerce to the Community College System as a Type I transfer, per G.S. 143A-6. A corresponding item showing the transfer of special funds can be found in the special fund pages. A corresponding special provision provides additional detail. The revised net appropriation for the Apprenticeship Program in the Division of Workforce Solutions is \$0 in each year

	FY 17-18 FY 18-19				
Total Legislative Changes	\$332,804 R	\$321,729 R			
•	\$5,900,000 NR				
Total Position Changes	-3.80	-3.80			
Revised Budget	\$140,647,735	\$134,736,660			

Commerce - Special Revenue - GF	
---------------------------------	--

FY 2017-18			_		
Requirements \$51,491,496 \$51,491,496 Requirements \$55,540,922 \$55,540,922 Positions \$3.25 \$3		FY 2017-18		FY 20	18-19
Requirements \$51,491,496 \$51,491,496 Receipts \$55,540,922 \$55,540,922 \$55,540,922 \$255,540,922	Beginning Unreserved Fund Balance	\$172,0	66,460	\$166,11	5,886
Receipts \$55,540,922 \$55,540,922	Recommended Budget				
Positions 3.25 3.25	Requirements	\$51,4	91,496	\$51,49	1,496
Legislative Changes Requirements: Substitute Su	Receipts	\$55,5	40,922	\$55,54	0,922
Solid National Capital Development Fund (JMAC) (2586) R Solid R Soli	Positions		3.25		3.25
Job Maintenance and Capital Development Fund (JMAC) (2586) Adjusts the budget to reflect the increased requirements for FY 2017-18 as estimated by the Department of Commerce. Industrial Development Fund Utility Account (2568) Transfers \$10.0 million in FY 2017-18 to the Commerce Finance Center (14600-1581) to be used for the Site and Building Infrastructure Fund. Subtotal Legislative Changes Receipts: Job Maintenance and Capital Development Fund (JMAC) (2586) Adjusts the budget to reflect the transfer of increased receipts from the General Fund for FY 2017-18. Subtotal Legislative Changes \$0 R \$0 R \$11,261,405 NR \$0 NR \$0 NR \$0 NR \$0 NR \$11,261,405 NR \$0 NR \$0 NR \$0 NR \$0 NR \$0 NR \$0 NR \$0 NR \$0 NR \$0 NR \$0 NR \$0 NR \$0 NR \$0 NR \$0 NR \$0 NR \$0 NR \$0 NR \$0 NR \$0 NR \$0 NR	Legislative Changes				
Adjusts the budget to reflect the increased requirements for FY 2017-18 as estimated by the Department of Commerce. Industrial Development Fund Utility Account (2568) Transfers \$10.0 million in FY 2017-18 to the Commerce Finance Center (14600-1581) to be used for the Site and Building Infrastructure Fund. Subtotal Legislative Changes Receipts: Job Maintenance and Capital Development Fund (JMAC) (2586) Receipts: Job Maintenance and Capital Development Fund (JMAC) (2586) Adjusts the budget to reflect the transfer of increased receipts from the General Fund for FY 2017-18. Subtotal Legislative Changes \$0 R \$11,261,405 NR \$0 NR \$0 NR \$0 NR \$0 NR \$0 NR \$0 NR \$1,261,405 NR \$0 R \$0 R \$0 R \$0 R \$0 R \$0 R	Requirements:				
requirements for FY 2017-18 as estimated by the Department of Commerce. Industrial Development Fund Utility Account (2568)		\$0	R	\$0	R
Industrial Development Fund Utility Account (2568) Transfers \$10.0 million in FY 2017-18 to the Commerce Finance Center (14600-1581) to be used for the Site and Building Infrastructure Fund. Subtotal Legislative Changes Receipts: Job Maintenance and Capital Development Fund (JMAC) (2586) Adjusts the budget to reflect the transfer of increased receipts from the General Fund for FY 2017-18. Subtotal Legislative Changes \$0 R \$0 R \$11,261,405 NR \$0 NR 0.00 Receipts: \$1,261,405 NR \$0 NR		\$1,261,405	NR	\$0	NR
(2568) Transfers \$10.0 million in FY 2017-18 to the Commerce Finance Center (14600-1581) to be used for the Site and Building Infrastructure Fund. Subtotal Legislative Changes Receipts: Job Maintenance and Capital Development Fund (JMAC) (2586) Adjusts the budget to reflect the transfer of increased receipts from the General Fund for FY 2017-18. Subtotal Legislative Changes \$10,000,000		0.00		0.00	
Commerce Finance Center (14600-1581) to be used for the Site and Building Infrastructure Fund. Subtotal Legislative Changes \$0 R \$11,261,405 NR \$0.00 Receipts: Job Maintenance and Capital Development Fund (JMAC) (2586) Adjusts the budget to reflect the transfer of increased receipts from the General Fund for FY 2017-18. Subtotal Legislative Changes \$0 R \$0		\$0	R	\$0	R
for the Site and Building Infrastructure Fund. Subtotal Legislative Changes \$0 R \$11,261,405 NR 0.00 NR 0.00 Receipts: Job Maintenance and Capital Development Fund (JMAC) (2586) Adjusts the budget to reflect the transfer of increased receipts from the General Fund for FY 2017-18. Subtotal Legislative Changes \$0 R \$0	·	\$10,000,000	NR	\$0	NR
\$11,261,405 NR 0.00 NR 0.00 Receipts: Job Maintenance and Capital Development \$0 R \$0 R Fund (JMAC) (2586) Adjusts the budget to reflect the transfer of increased receipts from the General Fund for FY 2017-18. Subtotal Legislative Changes \$0 R \$0 R		0.00		0.00	
Receipts: Job Maintenance and Capital Development \$0 R \$0 R Fund (JMAC) (2586) Adjusts the budget to reflect the transfer of increased receipts from the General Fund for FY 2017-18. Subtotal Legislative Changes \$0 R \$0 R	Subtotal Legislative Changes	\$0	R	\$0	R
Receipts: Job Maintenance and Capital Development \$0 R \$0 R Fund (JMAC) (2586) Adjusts the budget to reflect the transfer of increased receipts from the General Fund for FY 2017-18. Subtotal Legislative Changes \$0 R \$0 R			NR	•	NR
Job Maintenance and Capital Development \$0 R \$0 Adjusts the budget to reflect the transfer of increased receipts from the General Fund for FY 2017-18. Subtotal Legislative Changes \$0 R \$0 R		0.00		0.00	
Fund (JMAC) (2586) Adjusts the budget to reflect the transfer of increased receipts from the General Fund for FY 2017-18. Subtotal Legislative Changes \$ 1,261,405 NR \$ NR	Receipts:				
increased receipts from the General Fund for FY \$1,261,405 NR \$0 NR 2017-18. Subtotal Legislative Changes \$0 R \$0 R	Fund (JMAC) (2586)	\$0	R	\$0	R
	increased receipts from the General Fund for FY	\$1,261,405	NR	\$0	NR
\$1,261,405 NR \$0 NR	Subtotal Legislative Changes	\$0	R	\$0	R
		\$1,261,405	NR	\$0	NR

Budget Code: 24609

	FY 2017-18	FY 2018-19
Revised Total Requirements	\$62,752,901	\$51,491,496
Revised Total Receipts	\$56,802,327	\$55,540,922
Change in Fund Balance	(\$5,950,574)	\$4,049,426
Total Positions	3.25	3.25
Unappropriated Balance Remaining	\$166,115,886	\$170,165,312

Commerce - Special - Interest Earn	Budget Code: 24613		
	FY 2	017-18	FY 2018-19
Beginning Unreserved Fund Balance	\$1,357,963		\$1,278,509
Recommended Budget			
Requirements	\$	82,412	\$82,412
Receipts		\$2,958	\$2,958
Positions		0.50	0.50
Legislative Changes			
Requirements:			
Main Street Solutions (2622)	\$0	R	\$0 R
Adjusts the budget to reflect increased requirements in FY 2017-18.	\$1,000,000	NR	\$0 NR
IN FY 2017-18.	0.00		0.00
Subtotal Legislative Changes	\$0	R	\$0 R
	\$1,000,000	NR	\$0 NR
	0.00		0.00
Receipts:			
Main Street Solutions (2622)	\$0	R	\$0 R
Adjusts the budget to reflect the transfer of \$1.0 million from the General Fund in FY 2017-18.	\$1,000,000	NR	\$0 NR
Subtotal Legislative Changes	\$0	R	\$0 R
	\$1,000,000	NR	\$0 NR

	FY 2017-18	FY 2018-19
Revised Total Requirements	\$1,082,412	\$82,412
Revised Total Receipts	\$1,002,958	\$2,958
Change in Fund Balance	(\$79,454)	(\$79,454)
Total Positions	0.50	0.50
Unappropriated Balance Remaining	\$1,278,509	\$1,199,055

Commerce - Special - Workforce So	Budget Code: 24651				
Beginning Unreserved Fund Balance	FY 2017-18 \$2,015,554		FY 20 ² \$2,01		
Recommended Budget	¥-,•	,	~_, ° :	-,	
Requirements Receipts Positions	\$139,440,750 \$128,917,784 1,026.75		\$139,44 \$128,91 1,02		
Legislative Changes					
Requirements:					
Base Budget Technical Adjustment (2001) Reduces the requirements of the Division of Workforce Solutions to align with actual anticipated receipts. This is a technical adjustment.	(\$10,522,966) \$0 0.00	R NR	(\$10,522,966) \$0 0.00	R NR	
Apprenticeship (2001) Adjusts the budget to reflect the transfer of the Apprenticeship Program from the Division of Workforce Solutions in the Department of Commerce to the Community College System as a Type I transfer, per G.S. 143A-6. A related item can be found in the General Fund pages that shows the transfer of related funds.	(\$2,041,785) \$0 -17.00	R NR	(\$2,041,785) \$0 -17.00	R NR	
Subtotal Legislative Changes	(\$12,564,751) \$0 -17.00	R NR	(\$12,564,751) \$0 -17.00	R NR	
Receipts: Apprenticeship (2001)	(\$2,041,785)	R	(\$2,041,785)	R	
Adjusts the budget to reflect the transfer of the Apprenticeship Program from the Division of Workforce Solutions in the Department of Commerce to the Community College System as a Type I transfer, per G.S. 143A-6. A related item can be found in the General Fund pages that shows the transfer of related funds.	\$0	NR	\$0	NR	

	FY 2017-18	FY 2018-19
Subtotal Legislative Changes	(\$2,041,785) R	(\$2,041,785) R
	\$0 NR	\$0 NR
Revised Total Requirements	\$126,875,999	\$126,875,999
Revised Total Receipts	\$126,875,999	\$126,875,999
Change in Fund Balance	\$0	\$0
Total Positions	1,009.75	1,009.75
Unappropriated Balance Remaining	\$2,015,554	\$2,015,554

Commerce State-Aid Budget Code 14601

General Fund Budget						
	FY 2017-18	FY 2018-19				
Base Budget						
Requirements	\$15,955,810	\$15,955,810				
Receipts	\$0	\$0				
Net Appropriation	\$15,955,810	\$15,955,810				
Legislative Changes						
Requirements	(\$680,017)	(\$780,017)				
Receipts	\$0	\$0				
Net Appropriation	(\$680,017)	(\$780,017)				
Revised Budget						
Requirements	\$15,275,793	\$15,175,793				
Receipts	\$0	\$0				
Net Appropriation	\$15,275,793	\$15,175,793				
	General Fund FTE					
Base Budget	0.00	0.00				
Legislative Changes	0.00	0.00				
Revised Budget	-	-				

Summary of General Fund Appropriations Fiscal Year 2017-18 2017 Legislative Session

Depart	ment of Commerce - State Aid									
Budge	t Code 14601	<u> </u>	Base Budget		Leg	islative Chan	<u>ges</u>	<u> </u>	Revised Budget	
Fund				Net			Net			Net
Code	Fund Name	Requirements	Receipts	Appropriation	Requirements	Receipts	Appropriation	Requirements	Receipts	Appropriation
1121	Biotechnology Center	13,600,338	-	13,600,338	(680,017)	-	(680,017)	12,920,321	-	12,920,321
1913	State Aid to Non-State Entities	2,355,472	-	2,355,472	-	-	-	2,355,472	-	2,355,472
			-							
Undes	ignated									
N/A	Compensation Increase Reserve	-	-	-	-	-	-	-	-	-
N/A	State Retirement Contributions	-	-	-	-	-	-	-	-	-
N/A	State Health Plan Reserve	-	-	-	-	-	-	-	-	-
Total		\$15,955,810	\$0	\$15,955,810	(\$680,017)	\$0	(\$680,017)	\$15,275,793	\$0	\$15,275,793

Summary of General Fund Appropriations Fiscal Year 2018-19 2017 Legislative Session

Department of Commerce - State Aid									
Budget Code 14601		Base Budget		Leg	gislative Char	nges	<u>R</u>	Revised Budget	
Fund			Net			Net			Net
Code Fund Name	Requirements	Receipts	Appropriation	Requirements	Receipts	Appropriation	Requirements	Receipts	Appropriation
1121 Biotechnology Center	13,600,338	-	13,600,338	(680,017)	-	(680,017)	12,920,321	-	12,920,321
1913 State Aid to Non-State Entities	2,355,472	-	2,355,472	(100,000)	-	(100,000)	2,255,472	-	2,255,472
Undesignated									
N/A Compensation Increase Reserve	-	-	-	-	-	-	-	-	-
N/A State Retirement Contributions	-	-	-	-	-	-	-	-	-
N/A State Health Plan Reserve	-	-	-	-	-	-	-	-	-
Total	\$15,955,810	\$0	\$15,955,810	(\$780,017)	\$0	(\$780,017)	\$15,175,793	\$0	\$15,175,793

Summary of General Fund Total Requirement FTE Fiscal Year 2017-18 2017 Legislative Session

Depart	Department of Commerce - State Aid								
Budge	t Code 14601	<u>Base</u>	<u>Legislativ</u>	e Changes	Revised				
Fund Code	Fund Name	Total Requirements	Net Appropriation	Receipts	Total Requirements				
1121	Biotechnology Center	-	-	-	-				
1913	State Aid to Non-State Entities	-	-	-	-				
Total F	TE	-	-	-	-				

Summary of General Fund Total Requirement FTE Fiscal Year 2018-19 2017 Legislative Session

Depart	Department of Commerce - State Aid								
Budget Code 14601		<u>Base</u>	<u>Legislativ</u>	e Changes	Revised				
Fund Code	Fund Name	Total Requirements	Net Appropriation	Receipts	Total Requirements				
1121	Biotechnology Center	-	-	-	-				
1913	State Aid to Non-State Entities	-	-	-	-				
Total F	TE	-	-	-	-				

Commerce - State Aid

GENERAL FUND

Recommended Base Budget \$15,955,810

FY 17-18 FY 18-19 \$15,955,810 \$15,955,810

Legislative Changes

Biotechnology Center

73 Biotechnology Center

(\$680,017) R

(\$680,017)

R

Fund Code: 1121

Reduces funding to the Biotechnology Center by 5%. The Center works to develop the State's life sciences and biotechnology industries. The revised net appropriation for the Center following this change is \$12.9 million in each year of the biennium.

High Point Market Authority

74 High Point Market Authority

\$200,000

R

\$200,000 R

Fund Code: 1913

Continues funding for the High Point Market Authority at the same level as FY 2016-17 and makes the funding recurring. These funds support marketing efforts, including the expansion of the Bluedot technology-based smartphone application. The revised net appropriation for the Authority following this change is \$1.8 million in each year of the biennium.

North Carolina Coastal Federation

75 Crab Pot Cleanup

Fund Code: 1913 \$100,000 N

Continues the Crab Pot Cleanup Program piloted in FY 2016-17. The North Carolina Coastal Federation shall use the funds to contract with commercial fishermen to aid in derelict crab pot cleanup efforts. The Coastal Federation is encouraged to find ways to reuse recovered crab pots. The revised net appropriation to the Coastal Federation is \$100,000 in FY 2017-18 only.

	FY 17-18	FY 18-19
RTI International		
76 RTI International Fund Code: 1913	(\$300,000) R	(\$300,000) R
Reduces funding to RTI International to the level funded in FY 2014-15. These funds match grants from the U.S. Department of Energy to support energy research. The revised net appropriation for RTI following this change is \$500,000 in each year of the biennium.		
Total Legislative Changes	(\$780,017) R \$100,000 NR	(\$780,017) R
Total Position Changes	¥ 100,000	
Revised Budget	\$15,275,793	\$15,175,793

Department of Natural and Cultural Resources Budget Code 14800

	General Fund Budget	
	FY 2017-18	FY 2018-19
Base Budget		
Requirements	\$206,116,340	\$206,120,342
Receipts	\$39,842,884	\$39,842,884
Net Appropriation	\$166,273,456	\$166,277,458
Legislative Changes		
Requirements	\$9,298,604	\$7,576,097
Receipts	\$227,621	\$227,621
Net Appropriation	\$9,070,983	\$7,348,476
Revised Budget		
Requirements	\$215,414,944	\$213,696,439
Receipts	\$40,070,505	\$40,070,505
Net Appropriation	\$175,344,439	\$173,625,934
	General Fund FTE	
Base Budget	1,806.78	1,806.78
Legislative Changes	(2.00)	(2.00)
Revised Budget	1,804.78	1,804.78

Summary of General Fund Appropriations Fiscal Year 2017-18 2017 Legislative Session

Depart	ment of Natural and Cultural Resources									
Budge	t Code 14800		Base Budget		Leg	islative Char	<u>iges</u>		Revised Budget	
Fund				Net			Net			
Code	Fund Name	Requirements	Receipts	Appropriation	Requirements	Receipts	Appropriation	Requirements	Receipts	Net Appropriation
1110	Office of the Secretary	3,899,821	250	3,899,571	(197,288)	-	(197,288)	3,702,533	250	3,702,283
1115	LWS-CLEAN WATER MANAGEMENT TRUST	13,835,981	-	13,835,981	3,514,000	-	3,514,000	17,349,981	-	17,349,981
1116	NHP-ADMINISTRATION	755,969	-	755,969	-	-	-	755,969	-	755,969
1120	Administrative Services	6,757,570	80,350	6,677,220	101,895	-	101,895	6,859,465	80,350	6,779,115
1210	Archives and History - Administration	952,570	131,791	820,779	(5,660)	-	(5,660)	946,910	131,791	815,119
1220	Historical Publications	257,430		257,430	185,000	-	185,000	442,430	-	442,430
1230	Archives and Records	3,178,425	146,780	3,031,645	-	-	-	3,178,425	146,780	3,031,645
1241	State Historic Sites	7,354,578	620	7,353,958	600,000	-	600,000	7,954,578	620	7,953,958
1242	Tryon Palace - Historic Sites and Gardens	2,956,581	353,587	2,602,994	-	-	-	2,956,581	353,587	2,602,994
1243	State Capitol	338,093	200	337,893	-	-	-	338,093	200	337,893
1245	NC Maritime Museum	1,750,210	-	1,750,210	32,052	-	32,052	1,782,262	-	1,782,262
1250	Historic Preservation	1,358,128	86,905	1,271,223	-	-	-	1,358,128	86,905	1,271,223
1255	Historic Preservation - Federal	978,818	978,818	-	-	-	-	978,818	978,818	-
1260	Office of State Archaeology	1,229,919	113,334	1,116,585	-	-	-	1,229,919	113,334	1,116,585
1290	Western Office	218,418	8,040	210,378	-	-	-	218,418	8,040	210,378
1320	Museum of Art	7,183,024	544,455	6,638,569	206,325	-	206,325	7,389,349	544,455	6,844,894
1330	NC Arts Council	7,364,728	10,711	7,354,017	938,550	-	938,550	8,303,278	10,711	8,292,567
1340	NC Symphony	2,116,589	39,191	2,077,398	350,000	-	350,000	2,466,589	39,191	2,427,398
1355	NC Arts Council - Federal Funds	937,113	937,113	-	-	-	-	937,113	937,113	-
1410	State Library Services	4,592,380	29,181	4,563,199	176,436	-	176,436	4,768,816	29,181	4,739,635
	Statewide Library Programs and Grants	15,653,812	-	15,653,812	500,000	-	500,000	16,153,812	-	16,153,812
1495	State Library - Federal	4,313,118	4,313,118	-	-	-	-	4,313,118	4,313,118	-
	Museum of History	6,087,695	1,400	6,086,295	-	-	-	6,087,695	1,400	6,086,295
1610	LWS Natural Resource Planning	210,796	210,796	-	-	-	-	210,796	210,796	-
1680	North Carolina Division of Parks and Recreation	56,316,095	8,526,750	47,789,345	112,100	150,000	(37,900)	56,428,195	8,676,750	47,751,445
1760	North Carolina Museum of Natural Science	14,948,200	489,045	14,459,155	(39,040)	-	(39,040)	14,909,160	489,045	14,420,115
1805	North Carolina Zoological Park	20,378,155	9,597,796	10,780,359	(139,017)	-	(139,017)	20,239,138	9,597,796	10,641,342
1855	North Carolina Aquariums Fund	19,970,623	13,021,152	6,949,471	-	77,621	(77,621)	19,970,623	13,098,773	6,871,850
1991	Indirect Reserve	221,501	221,501	-	-	-	-	221,501	221,501	-
1992	Continuation Reserve	-	-	-	-	-	-	•	-	-
Undes	ignated									
N/A	Compensation Increase Reserve	-	-	-	2,375,084	-	2,375,084	2,375,084	-	2,375,084
N/A	State Retirement Contributions	-	-	-	244,877	-	244,877	244,877	-	244,877
N/A	State Health Plan Reserve	-	-	-	343,290	-	343,290	343,290	-	343,290
Total		\$206,116,340	\$39,842,884	\$166,273,456	\$9,298,604	\$227,621	\$9,070,983	\$215,414,944	\$40,070,505	\$175,344,439

Natural and Cultural Resources

Summary of General Fund Appropriations Fiscal Year 2018-19 2017 Legislative Session

Department of Natural and Cultural Resources	=								
Budget Code 14800		Base Budget		Leg	islative Chan	ges	<u>_</u>	Revised Budget	
Fund			Net			Net			
Code Fund Name	Requirements	Receipts	Appropriation	Requirements	Receipts	Appropriation	Requirements	Receipts	Net Appropriation
1110 Office of the Secretary	3,899,821	250	3,899,571	(197,288)	-	(197,288)	3,702,533	250	3,702,283
1115 LWS-CLEAN WATER MANAGEMENT TRUST	13,835,981	-	13,835,981	850,000	-	850,000	14,685,981	-	14,685,981
1116 NHP-ADMINISTRATION	755,969	-	755,969	-	-	-	755,969	-	755,969
1120 Administrative Services	6,757,570	80,350	6,677,220	268,148	-	268,148	7,025,718	80,350	6,945,368
1210 Archives and History - Administration	952,570	131,791	820,779	(5,660)	-	(5,660)	946,910	131,791	815,119
1220 Historical Publications	257,430	-	257,430	185,000	-	185,000	442,430	-	442,430
1230 Archives and Records	3,178,425	146,780	3,031,645	-	-	-	3,178,425	146,780	3,031,645
1241 State Historic Sites	7,354,578	620	7,353,958	600,000	-	600,000	7,954,578	620	7,953,958
1242 Tryon Palace - Historic Sites and Gardens	2,956,581	353,587	2,602,994	-	-	-	2,956,581	353,587	2,602,994
1243 State Capitol	338,093	200	337,893	-	-	-	338,093	200	337,893
1245 NC Maritime Museum	1,750,210	-	1,750,210	32,052	-	32,052	1,782,262	-	1,782,262
1250 Historic Preservation	1,358,128	86,905	1,271,223	-	-	-	1,358,128	86,905	1,271,223
1255 Historic Preservation - Federal	978,818	978,818	-	-	-	-	978,818	978,818	-
1260 Office of State Archaeology	1,229,919	113,334	1,116,585	-	-	-	1,229,919	113,334	1,116,585
1290 Western Office	218,418	8,040	210,378	-	-	-	218,418	8,040	210,378
1320 Museum of Art	7,183,024	544,455	6,638,569	206,325	-	206,325	7,389,349	544,455	6,844,894
1330 NC Arts Council	7,364,728	10,711	7,354,017	938,550	-	938,550	8,303,278	10,711	8,292,567
1340 NC Symphony	2,116,589	39,191	2,077,398	350,000	-	350,000	2,466,589	39,191	2,427,398
1355 NC Arts Council - Federal Funds	937,113	937,113	-	-	-	-	937,113	937,113	-
1410 State Library Services	4,596,382	29,181	4,567,201	176,436	-	176,436	4,772,818	29,181	4,743,637
1480 Statewide Library Programs and Grants	15,653,812	-	15,653,812	-	-	-	15,653,812	-	15,653,812
1495 State Library - Federal	4,313,118	4,313,118	-	-	-	-	4,313,118	4,313,118	-
1500 Museum of History	6,087,695	1,400	6,086,295	-	-	-	6,087,695	1,400	6,086,295
1610 LWS Natural Resource Planning	210,796	210,796	-	-	-	-	210,796	210,796	-
1680 North Carolina Division of Parks and Recreation	56,316,095	8,526,750	47,789,345	112,100	150,000	(37,900)	56,428,195	8,676,750	47,751,445
1760 North Carolina Museum of Natural Science	14,948,200	489,045	14,459,155	(39,040)	-	(39,040)	14,909,160	489,045	14,420,115
1805 North Carolina Zoological Park	20,378,155	9,597,796	10,780,359	(139,017)	-	(139,017)	20,239,138	9,597,796	10,641,342
1855 North Carolina Aquariums Fund	19,970,623	13,021,152	6,949,471	-	77,621	(77,621)	19,970,623	13,098,773	6,871,850
1991 Indirect Reserve	221,501	221,501	-	-	-	-	221,501	221,501	-
1992 Continuation Reserve	-	-	-	-	-	-	-	-	-
Undesignated									
N/A Compensation Increase Reserve	-	-	-	2,375,084	-	2,375,084	2,375,084	-	2,375,084
N/A State Retirement Contributions	-	-	-	1,135,958	-	1,135,958	1,135,958	-	1,135,958
N/A State Health Plan Reserve	-	-	-	727,449	-	727,449	727,449	-	727,449
Total	\$206,120,342	\$39,842,884	\$166,277,458	\$7,576,097	\$227,621	\$7,348,476	\$213,696,439	\$40,070,505	\$173,625,934

Natural and Cultural Resources

Summary of General Fund Total Requirement FTE Fiscal Year 2017-18 2017 Legislative Session

Budge	t Code 14800	<u>Base</u>	<u>Legislative Changes</u>		Revised
Fund		Total	Net		Total
Code	Fund Name	Requirements	Appropriation	Receipts	Requirements
	Office of the Secretary	46.00	(2.00)	-	44.00
1115	LWS-CLEAN WATER MANAGEMENT TRUST	10.00	-	-	10.00
1116	NHP-ADMINISTRATION	9.10	-	-	9.10
1120	Administrative Services	33.00	-	-	33.00
1210	Archives and History - Administration	11.00	(1.00)	-	10.00
1220	Historical Publications	4.00	2.00	-	6.00
1230	Archives and Records	50.76	-	-	50.76
1241	State Historic Sites	125.80	-	-	125.80
1242	Tryon Palace - Historic Sites and Gardens	44.00	-	-	44.00
1243	State Capitol	6.00	-	-	6.00
1245	NC Maritime Museum	27.00	-	-	27.00
1250	Historic Preservation	18.05	-	-	18.05
1255	Historic Preservation - Federal	10.70	-	-	10.70
1260	Office of State Archaeology	14.76	-	-	14.76
1290	Western Office	2.00	-	-	2.00
1320	Museum of Art	119.30	3.00	-	122.30
1330	NC Arts Council	21.11	(1.00)	-	20.11
1340	NC Symphony	8.01	-	-	8.01
1355	NC Arts Council - Federal Funds	0.79	-	-	0.79
1410	State Library Services	63.00	(1.00)	-	62.00
1480	Statewide Library Programs and Grants	-	-	-	=
1495	State Library - Federal	13.00	-	-	13.00
	Museum of History	93.00	-	-	93.00
1610	LWS Natural Resource Planning	2.90			2.90
1680	North Carolina Division of Parks and Recreation	480.50	2.00	-	482.50
	North Carolina Museum of Natural Science	152.00	(2.00)	-	150.00
	North Carolina Zoological Park	263.25	(2.00)	-	261.25
	North Carolina Aquariums Fund	177.75	-	-	177.75
1991	Indirect Reserve	-	-	-	-
1992	Continuation Reserve	-	-	-	-
Total F	I TE	1,806.78	(2.00)	-	1,804.78

Summary of General Fund Total Requirement FTE Fiscal Year 2018-19 2017 Legislative Session

Budge	t Code 14800	Base	<u>Legislative</u>	<u>Changes</u>	Revised
Fund		Total	Net		Total
Code	Fund Name	Requirements	Appropriation	Receipts	Requirements
1110	Office of the Secretary	46.00	(2.00)	-	44.00
1115	LWS-CLEAN WATER MANAGEMENT TRUST	10.00	- 1	-	10.00
1116	NHP-ADMINISTRATION	9.10	-	-	9.10
1120	Administrative Services	33.00	-	-	33.00
1210	Archives and History - Administration	11.00	(1.00)	-	10.00
1220	Historical Publications	4.00	2.00	-	6.00
1230	Archives and Records	50.76	-	-	50.76
1241	State Historic Sites	125.80	-	-	125.80
1242	Tryon Palace - Historic Sites and Gardens	44.00	-	-	44.00
1243	State Capitol	6.00	-	-	6.00
1245	NC Maritime Museum	27.00	-	-	27.00
1250	Historic Preservation	18.05	-	-	18.05
1255	Historic Preservation - Federal	10.70	-	-	10.70
1260	Office of State Archaeology	14.76	-	-	14.76
1290	Western Office	2.00	-	-	2.00
1320	Museum of Art	119.30	3.00	-	122.30
1330	NC Arts Council	21.11	(1.00)	-	20.11
1340	NC Symphony	8.01	-	-	8.01
1355	NC Arts Council - Federal Funds	0.79	-	-	0.79
1410	State Library Services	63.00	(1.00)	-	62.00
1480	Statewide Library Programs and Grants	-	-	-	-
1495	State Library - Federal	13.00	-	-	13.00
1500	Museum of History	93.00	-	-	93.00
1610	LWS Natural Resource Planning	2.90			2.90
1680	North Carolina Division of Parks and Recreation	480.50	2.00	-	482.50
1760	North Carolina Museum of Natural Science	152.00	(2.00)	-	150.00
1805	North Carolina Zoological Park	263.25	(2.00)	-	261.25
1855	North Carolina Aquariums Fund	177.75	-	-	177.75
1991	Indirect Reserve	-	-	-	-
1992	Continuation Reserve	-	-	-	-
Total F	I TE	1,806.78	(2.00)	_	1,804.78

Natural and Cultural Resources	GE	NERA	L FUND	
Recommended Base Budget	FY 17-18 \$166,273,456		FY 18-19 \$166,277,458]
Legislative Changes				
Reserve for Salaries and Benefits				
77 Compensation Increase Reserve Fund Code: N/A	\$2,375,084	R	\$2,375,084	R
Provides funding for a salary increase equal to the greater of 1.5% of an employee's base salary or \$750. Total revised net appropriations for State and local employee salaries are \$12 billion in FY 2017-18 and \$12.2 billion in FY 2018-19.				
78 State Retirement Contributions Fund Code: N/A	\$244,877	R	\$1,135,958	R
Increases the State's contribution for members of the Teachers' and State Employees' Retirement System (TSERS) to fund the actuarially determined contribution and increased retiree medical premiums supported by the General Fund for the 2017-19 fiscal biennium. The revised net General Fund appropriation for TSERS statewide is \$1.7 billion in FY 2017-18 and \$1.8 billion in FY 2018-19, an increase of \$33.5 million for FY 2017-18 and \$169.6 million for FY 2018-19.				
79 State Health Plan Fund Code: N/A	\$343,290	R	\$727,449	R
Provides additional funding to continue health benefit coverage for enrolled active employees supported by the General Fund for the 2017-19 fiscal biennium. The revised net General Fund appropriation for enrolled active employees statewide is \$1.5 billion in FY 2017-18 and FY 2018-19, an increase of \$52.2 million for FY 2017-18 and \$110.7 million for FY 2018-19.				

		FY 17-18		FY 18-19	
Admi	nistrative Services				
80	Vacant Positions Fund Code: 1120	(\$98,105)	R	(\$98,105)	R
	Eliminates the salaries and benefits of 2 vacant positions within the Administrative Services Division.	-2.00		-2.00	
	60035496 - Office Assistant III (1.0 FTE) 60083294 - Chief Information Officer (1.0 FTE)				
	As of the end of February 2017, both of these positions had been vacant for over 24 months. The revised net appropriation for salaries and benefits within the Office of the Secretary is \$2.8 million in each year of the biennium.				
81	Online Credit Card Data Security Compliance Fund Code: 1120	\$200,000	R	\$366,253	R
	Provides funding to strengthen protection of citizen cardholder data. These funds shall be used to conduct risk assessments, audits, and training to meet credit card industry compliance standards. The revised net appropriation for the Administrative Services Division including all changes is \$6.8 million in FY 2017-18 and \$7.0 million in FY 2018-19.	2.00		2.00	
Aqua	riums				
82	Aquariums Management Fund Code: 1855	(\$77,621)	R	(\$77,621)	R
	Eliminates the Director of Jennette's Pier and consolidates management of the Pier with the North Carolina Aquarium on Roanoke Island. This position is receipt-supported. The reduction in net appropriation reflects the receipt funds that will made available upon the elimination of this position.				
	65010297 - Aquarium Director (1.0 FTE)				
	The revised net appropriation for the Aquariums following this reduction is \$6.9 million in each year of the biennium.				

g,	FY 17-18		FY 18-19	
Historical Resources				
83 Digital Historic Publications Fund Code: 1220	\$185,000	R	\$185,000	R
Provides funding to hire 2 FTE and to support operating expenses for the digitization of historic publications. These funds shall be used to archive and publish online historic colonial and Governors' State records as required by G.S. 121-6. The revised net appropriation for Historical Publications within the Historic Resources Division is \$442,430 in each year of the biennium.	2.00		2.00	
Land and Water Stewardship				
84 Clean Water Management Trust Fund (CWMTF) Fund Code: 1115	\$850,000 \$2,664,000	R NR	\$850,000	R
Provides additional funds to the CWMTF to support grants to address water pollution problems. A corresponding item showing the transfer of these funds into the CWMTF Special Fund can be found in the special fund pages. The revised net appropriation for CWMTF grants is \$16.2 million in FY 2017-18 and \$13.5 million in FY 2018-19.				
Museum of Art				
85 Vacant Position Fund Code: 1320	(\$43,675)	R	(\$43,675)	R
Eliminates the salary and benefits of 1 vacant position within the Museum of Art.	-1.00		-1.00	
60083877 - Program Assistant V (1.0 FTE)				
As of the end of February 2017, this position had been vacant for approximately 23 months. The revised net appropriation for salaries and benefits within the Museum of Art is \$6.3 million in each year of the biennium.				
86 Museum Park Operating Fund Code: 1320	\$250,000	R	\$250,000	R
Provides funds for operating expenses and 4 FTE - 2 Park Ranger and 2 Housekeeper positions - to support the Museum's Art Park. The revised net appropriation for the Museum of Art including all changes is \$6.8 million in each year of the biennium.	4.00		4.00	

		FY 17-18		FY 18-19	
Museum	of History				
	uilding and Environmental Services Technician Position and Code: 1245	\$32,052	R	\$32,052	R
En Gra Fui ass app	ovides funds to increase the salary of the existing Building and avironmental Services Technician position (60083652) at the aveyard of the Atlantic Museum from \$10,738 to \$29,949. ands are provided for the increase in salary as well as payroll-sociated benefits and health insurance. The revised net propriation for this position is \$42,790 in each year of the ennium.				
Museum	of Natural Sciences				
	ncant Positions and Code: 1760	(\$139,040)	R	(\$139,040)	R
Elir	minates the salaries and benefits of 2 vacant positions within Museum of Natural Sciences.	-2.00		-2.00	
	034988 - Administrative Officer II (1.0 FTE) 034999 - Accounting Technician (1.0 FTE)				
had Ted mo wit	of the end of February 2017, the Administrative Officer position d been vacant for over 24 months, and the Accounting echnician position had been vacant for approximately 12 onths. The revised net appropriation for salaries and benefits thin the Museum of Natural Sciences is \$9.9 million in each ar of the biennium.				
	eience Museum Grants and Code: 1760	\$100,000	R	\$100,000	R
lev rev	ontinues funding for the Science Museum Grants at the same vel as FY 2016-17 and makes the funding recurring. The vised net appropriation for the Science Museum Grant program \$2.5 million in each year of the biennium.				

	3				
		FY 17-18		FY 18-19	
NC A	rts Council				
90	Vacant Position Fund Code: 1330	(\$61,450)	R	(\$61,450)	R
	Eliminates the salary and benefits of 1 vacant position within the NC Arts Council.	-1.00		-1.00	
	60035953 - Associate Director, NC AAHC (1.0 FTE)				
	As of the end of February 2017, this position had been vacant for over 22 months. The revised net appropriation for salaries and benefits within the NC Arts Council is \$1.5 million for each year of the biennium.				
91	Grassroots Arts Grant Program Fund Code: 1330	\$750,000	R	\$750,000	R
	Increases support for the Grassroots Arts Grant Program by \$750,000. The revised net appropriation for the Grassroots Art Grant Program is \$3.1 million in each year of the biennium.				
92	Rural Touring Arts Grant Program Fund Code: 1330	\$125,000	R	\$125,000	R
	Creates the Rural Touring Arts Grant Program. This Program will provide grants to arts organizations that are designated as State Arts Resources so that these organizations can increase their reach in Tier 1 and Tier 2 counties. The revised net appropriation for Rural Touring Arts Grant Program grants is \$125,000 in both years of the biennium.				
93	Military and Veterans Healing Arts Grant Program Fund Code: 1330	\$125,000	R	\$125,000	R
	Establishes the Military and Veterans Healing Arts Grant Program. This Program aims to increase access to the arts for North Carolina's service members, veterans, and military families through grants to local arts councils and arts organizations that will partner with military bases, VA hospitals, and veterans service providers. The revised net appropriation for Military and Veterans Healing Arts Grant Program grants is \$125,000 in both years of the biennium.				

	FY 17-18		FY 18-19	Г
NC Symphony				
94 NC Symphony Funding Fund Code: 1340	\$350,000	R	\$350,000	R
Provides additional funding for the NC Symphony. Of these funds, \$50,000 shall be used to provide access to NC Symphony performances for public schools without transportation. The revised net appropriation for the NC Symphony, excluding any challenge grants, is \$2.4 million in each year of the biennium.				
NC Zoo				
95 Vacant Position	(\$139,017)	R	(\$139,017)	R
Fund Code: 1805	-2.00		-2.00	
Eliminates the salaries and benefits of 2 vacant positions within the NC Zoo.	2.00		2.00	
60033418 - Facility Maintenance Supervisor II (1.0 FTE) 60033248 - Public Relations (1.0 FTE)				
As of the end of February 2017, the Public Relations position had been vacant for over 24 months, and the Facility Maintenance Supervisor II position had been vacant for over 12 months. The revised net appropriation for salaries and benefits within the NC Zoo is \$10.5 million in each year of the biennium.				
Office of Archives and History				
96 Vacant Position Fund Code: 1210	(\$5,660)	R	(\$5,660)	R
Eliminates the salary and benefits of 1 vacant position within the Office of Archives and History.	-1.00		-1.00	
60035958 - Program Administrator (1.0 FTE)				
As of the end of February 2017, this position had been vacant for over 22 months. The revised net appropriation for salaries and benefits within the Office of Archives and History is \$765,503				

million for each year of the biennium.

00110	te rippropriations committee on right and rich rateral, and committee	20041000	-		
		FY 17-18		FY 18-19	
Office	e of the Secretary				
97	Vacant Positions Fund Code: 1110	(\$197,288)	R	(\$197,288)	R
	Eliminates the salaries and benefits of 2 vacant positions within the Office of the Secretary.	-2.00		-2.00	
	60035501 - Personnel Analyst II (1.0 FTE) 60035976 - Policy Development Analyst (1.0 FTE)				
	As of the end of February 2017, both of these positions had been vacant for over 28 months. The revised net appropriation for salaries and benefits within the Office of the Secretary is \$3.6 million in each year of the biennium.				
Parks	and Recreation				
98	Operating Expenses Fund Code: 1680	(\$150,000)	R	(\$150,000)	R
	Adjusts the Division of Parks and Recreation's budget by \$150,000 based on projected over-realized receipts. The revised net appropriation for the Division for all adjustments is \$47.8 million in each year of the biennium.				
99	New State Park Operating Support Fund Code: 1680	\$112,100	R	\$112,100	R
	Provides funds for 2 Park Ranger positions needed to bring new NC Connect bond-funded State park projects online during FY 2017-18. The revised net appropriation for salaries and benefits in the Division following this expansion is \$29.2 million in each year of the biennium.	2.00		2.00	
State	Historic Sites				
100	Maintenance Funds Fund Code: 1241	\$500,000	R	\$500,000	R
	Provides additional maintenance funding for the State Historic Sites. These funds may be transferred to the other two funds within the State Historic Sites Division for maintenance at Tryon Palace and/or the State Capitol as needed. The revised net appropriation for the repair services line items for the State Historic Sites is \$550,784 in each year of the biennium.				

Jenal	e Appropriations Committee on Agriculture, Natural, and Economic Nes	ouices			
		FY 17-18		FY 18-19	
	Transportation Museum Fund Code: 1241	\$100,000	R	\$100,000	R
	Continues support for the Transportation Museum on a recurring basis. The Museum received a nonrecurring appropriation of \$150,000 in FY 2016-17. The revised net appropriation for the Transportation Museum is \$432,409 for each year of the biennium.				
State	Library				
	Vacant Position Fund Code: 1410	(\$23,564)	R	(\$23,564)	R
	Eliminates the salary and benefits of 1 vacant position within the State Library.	-1.00		-1.00	
	60083866 - Processing Assistant III (1.0 FTE)				
	As of the end of February 2017, this position had been vacant for over 12 months. The revised net appropriation for salaries and benefits within the State Library is \$4.0 million in each year of the biennium.				
	Statewide Children's Digital Library Fund Code: 1410	\$200,000	R	\$200,000	R
	Continues funding for the Statewide Children's Digital Library at the FY 2016-17 level and makes the funding recurring. The revised net appropriation for the Digital Library is \$200,000 in each year of the biennium.				
	Grants in Aid Fund Code: 1480	\$500,000	NR		
	Increases FY 2017-18 funding for library grants. The revised net appropriation for state-aid to public libraries is \$14.7 million in FY 2017-18 and \$14.2 million in FY 2018-19.				
Total	Legislative Changes	\$5,906,983 \$3,164,000	R NR	\$7,348,476	R
Total F	Position Changes	-2.00		-2.00	
Revised Budget \$175,34				\$173,625,934	

Clean Water Management Trust Fu	Budget Code: 2	24818		
	FY 2	017-18	FY 20	18-19
Beginning Unreserved Fund Balance	\$55,9	57,067	\$55,95	7,067
Recommended Budget				
Requirements	\$17,2	251,747	\$17,25	1,747
Receipts	\$17,2	251,747	\$17,25	1,747
Positions		0.00		0.00
Legislative Changes				
Requirements:				
Clean Water Management Trust Fund (CWMTF) Grants	\$850,000	R	\$850,000	R
Adjusts the budget to reflect the transfer of \$850,000 in additional funding from the General Fund in each	\$0	NR	\$0	NR
year of the biennium.	0.00		0.00	
Land Acquisition	\$0	R	\$0	R
Budgets the transfer of funds from the General Fund	\$2,664,000	NR	\$0	NR
to CWMTF to allow for a grant of \$2.7 million for the purchase of 1,100 acres or more of land adjacent to 600 or more acres of gameland purchased in calendar year 2017.	0.00		0.00	
Subtotal Legislative Changes	\$850,000	R	\$850,000	R
	\$2,664,000	NR	\$0	NR
	0.00		0.00	
Receipts:				
Clean Water Management Trust Fund (CWMTF) Grants	\$850,000	R	\$850,000	R
Adjusts the budget to reflect the transfer of \$850,000 in additional funding from the General Fund in each year of the biennium.	\$0	NR	\$0	NR

	FY 2	2017-18	FY 20	18-19
Land Acquisition	\$0	R	\$0	R
Budgets the transfer of funds from the General Fund to CWMTF to allow for a grant of \$2.7 million for the purchase of 1,100 acres or more of land adjacent to 600 or more acres of gameland purchased in calendar year 2017.	\$2,664,000	NR	\$0	NR
Subtotal Legislative Changes	\$850,000	R	\$850,000	R
	\$2,664,000	NR	\$0	NR
Revised Total Requirements	\$20	,765,747	\$18,1	01,747
Revised Total Receipts	\$20	,765,747	\$18,1	01,747
Change in Fund Balance		\$0		\$0
Total Positions		0.00		0.00
Unappropriated Balance Remaining	\$55	,957,067	\$55,9	57,067

Department of Natural and Cultural Resources -Roanoke Island Commission Budget Code 14802

	General Fund Budget	
	FY 2017-18	FY 2018-19
Base Budget	,	
Requirements	\$555,571	\$555,571
Receipts	\$0	\$0
Net Appropriation	\$555,571	\$555,571
Legislative Changes		
Requirements	\$0	\$0
Receipts	\$0	\$0
Net Appropriation	\$0	\$0
Revised Budget		
Requirements	\$555,571	\$555,571
Receipts	\$0	\$0_
Net Appropriation	\$555,571	\$555,571
	General Fund FTE	
Base Budget	0.00	0.00
Legislative Changes	0.00	0.00
Revised Budget	0.00	0.00

Summary of General Fund Appropriations Fiscal Year 2017-18 2017 Legislative Session

	tment of Natural and Cultural Resources - oke Island Commission									
Budge	et Code 14802		Base Budget		<u>Le</u>	gislative Chang	<u>es</u>		Revised Budget	
Fund Code	Fund Name	Requirements	Receipts	Net Appropriation	Requirements	Receipts	Net Appropriation	Requirements	Receipts	Net Appropriation
	Roanoke Island Commission	555,571	-	555,571	-	-	-	555,571	-	555,571
Undes	ignated									
N/A	Compensation Increase Reserve	-	-	-	-	-	-	-	-	-
	State Retirement Contributions	-	-	-	-	-	-	-	-	-
N/A	State Health Plan Reserve	-	-	-	-	-	-	-	-	-
Total		\$555,571	\$0	\$555,571	\$0	\$0	\$0	\$555,571	\$0	\$555,571

Summary of General Fund Appropriations Fiscal Year 2018-19 2017 Legislative Session

	ment of Natural and Cultural Resources - ke Island Commission									
Budge	t Code 14802		Base Budget	T	<u>Le</u>	islative Chang	<u>es</u>		Revised Budget	
Fund Code	Fund Name	Requirements	Receipts	Net Appropriation	Requirements	Receipts	Net Appropriation	Requirements	Receipts	Net Appropriation
1584	Roanoke Island Commission	555,571	-	555,571	-	-	-	555,571	-	555,571
Undes	ignated									
N/A	Compensation Increase Reserve	-	-	-	-	-	-	-	-	-
N/A	State Retirement Contributions	-	-	-	-	-	-	-	-	-
N/A	State Health Plan Reserve	-	-	-	-	-	-	-	-	_
Total		\$555,571	\$0	\$555,571	\$0	\$0	\$0	\$555,571	\$0	\$555,571

Summary of General Fund Total Requirement FTE Fiscal Year 2017-18 2017 Legislative Session


Depart	Department of Natural and Cultural Resources - Roanoke Island Commission							
Budget Code 14802		Base	<u>Legislativ</u>	<u>e Changes</u>	Revised			
Fund Code	Fund Name	Total Requirements	Net Appropriation	Receipts	Total Requirements			
1584	Roanoke Island Commission	-	-	-	-			
Total F	TE	-	-	-	-			

Summary of General Fund Total Requirement FTE Fiscal Year 2018-19 2017 Legislative Session

Depart	Department of Natural and Cultural Resources - Roanoke Island Commission							
Budget Code 14802		Base	<u>Legislativ</u>	<u>e Changes</u>	Revised			
Fund Code	Fund Name	Total Requirements	Net Appropriation	Receipts	Total Requirements			
1584	Roanoke Island Commission	-	-	-	-			
Total F	TE	-	-	-	-			

DNCR - Roanoke Island Commission	GENERAL FUND				
Recommended Base Budget	FY 17-18 \$555,571	FY 18-19 \$555,571			
Legislative Changes					
105 No Legislative Changes Fund Code:					
Total Legislative Changes					
Total Position Changes					
Revised Budget	\$555,571	\$555,571			

Justice and Public Safety Section I



Department of Public Safety Budget Code 14550

	General Fund Budget	
	FY 2017-18	FY 2018-19
Base Budget		
Requirements	\$2,154,155,796	\$2,154,232,814
Receipts	\$218,889,060	\$218,889,060
Net Appropriation	\$1,935,266,736	\$1,935,343,754
Legislative Changes		
Requirements	\$32,714,543	\$52,369,997
Receipts	(\$9,040,000)	(\$9,040,000)
Net Appropriation	\$41,754,543	\$61,409,997
Revised Budget		
Requirements	\$2,186,870,339	\$2,206,602,811
Receipts	\$209,849,060	\$209,849,060
Net Appropriation	\$1,977,021,279	\$1,996,753,751
	General Fund FTE	
	24.274.45	· · · -
Base Budget	24,951.46	24,951.46
Legislative Changes	(264.00)	(246.50)
Revised Budget	24,687.46	24,704.96

Public Safety Page I 1

Summary of General Fund Appropriations Fiscal Year 2017-18 2017 Legislative Session

Depart	ment of Public Safety									
-	t Code 14550	Base Budget			Leg	islative Chang	es	<u>F</u>	Revised Budget	
Fund				Net			Net			Net
	Fund Name	Requirements	Receipts	Appropriation	Requirements	Receipts	Appropriation	Requirements	Receipts	Appropriation
1100	Division of Administration	58,247,650	250,893	57,996,757	2,476,179	-	2,476,179	60,723,829	250,893	60,472,936
	Victims Services	10,038,875	3,791,086	6,247,789	-	-	-	10,038,875	3,791,086	6,247,789
	Governor's Crime Commission	81,383,983	80,726,020	657,963	250,000	-	250,000	81,633,983	80,726,020	907,963
	DJJ Administration	3,197,664	-	3,197,664	-	-	-	3,197,664	-	3,197,664
	Youth Detention Center Services	13,360,169	5,835,467	7,524,702	-	-	-	13,360,169	5,835,467	7,524,702
	Youth Development Center Services	16,850,321	571,954	16,278,367	-	-	-	16,850,321	571,954	16,278,367
	Youth Treatment Services	15,731,349	630	15,730,719	-	-	-	15,731,349	630	15,730,719
1226	Youth Education Services	6,334,596	928,085	5,406,511	-	-	-	6,334,596	928,085	5,406,511
	Community Program Services	20,297,422	32	20,297,390	-	-	-	20,297,422	32	20,297,390
	JCPC Grants Management System	22,745,217	298,078	22,447,139	-	-	-	22,745,217	298,078	22,447,139
	Juvenile Court Services	35,774,518	-	35,774,518	-	-	-	35,774,518	-	35,774,518
	Prison Management Inmate Construction Program	13,372,460 1,291,442	-	13,372,460 1,291,442	-	-	-	13,372,460 1,291,442	-	13,372,460 1,291,442
	Prison Custody and Security	792,813,027	3,890,564	788,922,463	(3,395,943)	-	(3,395,943)	789,417,084	3,890,564	785,526,520
	Statewide Misdemeanant Confinement Fund	22,275,000	3,090,364	22,275,000	(3,395,943)		(3,395,943)	22,275,000	3,690,564	22,275,000
	Prison Road Squad and Litter Crews	9,550,679	9,040,000	510,679	(9,550,679)	(9,040,000)	(510,679)	22,273,000		22,275,000
	Prison Center for Community Transition	513.072	9,040,000	513.072	(9,550,679)	(9,040,000)	(310,079)	513.072	<u> </u>	513.072
	Prison Food Service and Cleaning	76,787,265	9,776,696	67,010,569	_		_	76,787,265	9,776,696	67,010,569
	Prison Inmate Clothing and Bedding	17,049,824	-	17,049,824	_		-	17,049,824	-	17,049,824
	Prison General Health	167,652,075	5,805,277	161,846,798	-	-	_	167,652,075	5,805,277	161,846,798
1332	Prison Mental Health	39,691,852	-	39,691,852	-	-	-	39,691,852	-	39,691,852
1333	Prison Dental Health	12,053,445	-	12,053,445	-	-	-	12,053,445	-	12,053,445
1334	Prison Pharmacy Services	38,550,932	516,774	38,034,158	-	-	-	38,550,932	516,774	38,034,158
	Prison Inmate Education	9,471,413	1,196,429	8,274,984	650,000	-	650,000	10,121,413	1,196,429	8,924,984
1345	Prison Corrective Programs	46,674,876	-	46,674,876	-	-	-	46,674,876	-	46,674,876
1347	Prison Work Release	983,806	-	983,806	-	-	-	983,806	-	983,806
1350	ACDP - Administration	479,222	-	479,222	-	-	-	479,222	-	479,222
	ACDP - In Prison Treatment	6,404,138	453,248	5,950,890	-	-	-	6,404,138	453,248	5,950,890
	ACDP - Community Based Treatment	8,197,992	-	8,197,992	-	-	-	8,197,992	-	8,197,992
	DPS Confinement in Response to Violation (CRV)	10,495,134	-	10,495,134	864,681	-	864,681	11,359,815	-	11,359,815
	Community Corrections - Management	2,805,360	-	2,805,360	-	-	-	2,805,360	-	2,805,360
	Community Corrections - Interstate Compact	707,960	199,845	508,115	-	-	-	707,960	199,845	508,115
	Community Corrections - Regular Supervision	165,807,863	-	165,807,863	-	-	-	165,807,863	-	165,807,863
	Community Corrections - Community Supervision	12,404,321		12,404,321	1,500,000	-	1,500,000	13,904,321	-	13,904,321
	Community Corrections - Electronic Monitoring	6,897,677	108,817	6,788,860	-	-	-	6,897,677	108,817	6,788,860
	Community Corrections - Judicial Services	12,849,012	-	12,849,012	-	-	-	12,849,012	-	12,849,012
	Security Services for ACJJ	5,503,712	-	5,503,712	-	-	-	5,503,712	-	5,503,712
	Post-Release Supervision and Parole Commission Grievance Resolution Board	2,743,019 497,704	-	2,743,019 497,704	-	-	-	2,743,019 497,704	-	2,743,019
		7,824,950	496 454	7,338,799	-	-				497,704 7,338,799
	Division Wide Operations LE - Alcohol Law Enforcement	11,922,555	486,151 2,972,606	7,338,799 8,949,949	-		-	7,824,950 11,922,555	486,151 2,972,606	7,338,799 8,949,949
	LE - State Capitol Police	5,187,532	3,333,194	1,854,338	-		-	5,187,532	3,333,194	1,854,338
1402	LE - State Capitol Police	5, I81,532	১,১১১, 194	1,804,338	-	-	-	5,187,532	১,১১১, 194	1,854,338

Public Safety Page 12

Summary of General Fund Appropriations Fiscal Year 2017-18 2017 Legislative Session

Depart	ment of Public Safety									
Budge	t Code 14550	Base Budget			Le	gislative Chang	<u>es</u>	ļ	Revised Budget	
Fund				Net			Net			Net
Code	Fund Name	Requirements	Receipts	Appropriation	Requirements	Receipts	Appropriation	Requirements	Receipts	Appropriation
1403	LE - State Highway Patrol	2,757,804	2,757,804	-	-	-	-	2,757,804	2,757,804	-
1408	LE - SHP Missing Persons Administration	108,928	-	108,928	-	-	-	108,928	-	108,928
1410	LE - SHP Aviation Administration	2,400,700	232,926	2,167,774	-	-	-	2,400,700	232,926	2,167,774
1411	LE - SHP Field Administration	213,283,151	3,399,238	209,883,913	(724,424)	-	(724,424)	212,558,727	3,399,238	209,159,489
1414	LE - SHP VIPER Administration	13,428,132	2,469	13,425,663	605,089	-	605,089	14,033,221	2,469	14,030,752
1450	State Bureau of Investigation	48,586,486	13,885,682	34,700,804	-	-	-	48,586,486	13,885,682	34,700,804
1500	EM - EMPG Operations	11,727,133	9,136,874	2,590,259	-	-	-	11,727,133	9,136,874	2,590,259
1501	EM - Planning	2,572,737	2,572,737	-	-	-	-	2,572,737	2,572,737	-
1502	EM - Homeland Security	8,575,948	8,575,948	-	-	-	-	8,575,948	8,575,948	-
1504	EM - Geospatial (GTM)	4,452,394	4,452,394	-	-	-	-	4,452,394	4,452,394	-
1505	EM - Recovery	502,555	502,555	-	-	-	-	502,555	502,555	-
1506	EM - Operations	1,268,855	1,268,855	-	-	-	-	1,268,855	1,268,855	-
1507	EM - CAP	157,349	36	157,313	-	-	-	157,349	36	157,313
1509	EM - Hazard Mitigation - Non-Disaster	10,504,585	10,273,123	231,462	-	-	-	10,504,585	10,273,123	231,462
1511	Geodetic Survey	1,697,072	784,625	912,447	-	-	-	1,697,072	784,625	912,447
1600	National Guard	6,550,051	2,471,992	4,078,059	-	-	-	6,550,051	2,471,992	4,078,059
1601	National Guard - Armory	19,160,817	17,755,149	1,405,668	-	-	-	19,160,817	17,755,149	1,405,668
1602	National Guard - Air	4,763,404	4,300,477	462,927	-	-	-	4,763,404	4,300,477	462,927
1603	National Guard - Youth Programs	8,236,612	6,334,330	1,902,282	-	-	-	8,236,612	6,334,330	1,902,282
Depart	ment-wide Items									
	Compensation Reserve				14,401,854	N/A	14,401,854	14,401,854	N/A	14,401,854
	Compensation Reserve - State Agency Teachers				208,550	N/A	208,550	208,550	N/A	208,550
	Correctional Officer Custody-Level Based Pay Adj.				18,400,000	N/A	18,400,000	18,400,000	N/A	18,400,000
	State Retirement Contributions				3,706,800	N/A	3,706,800	3,706,800	N/A	3,706,800
	State Health Plan				5,156,674	N/A	5,156,674	5,156,674	N/A	5,156,674
	Undesignated		_		(1,834,238)	-	(1,834,238)	(1,834,238)	-	(1,834,238)
Total		\$2,154,155,796	\$218,889,060	\$1,935,266,736	32,714,543	(\$9,040,000)	\$41,754,543	\$2,186,870,339	\$209,849,060	\$1,977,021,279

Public Safety Page 13

Summary of General Fund Appropriations Fiscal Year 2018-19 2017 Legislative Session

Depart	ment of Public Safety									
Budge	t Code 14550		Base Budget		Le	gislative Chang	es	<u>i</u>	Revised Budget	
Fund				Net			Net			Net
	Fund Name	Requirements	Receipts	Appropriation	Requirements	Receipts	Appropriation	Requirements	Receipts	Appropriation
1100	Division of Administration	58,278,447	250,893	58,027,554	3,560,102	-	3,560,102	61,838,549	250,893	61,587,656
_	Victims Services	10,038,875	3,791,086	6,247,789	-	-	-	10,038,875	3,791,086	6,247,789
	Governor's Crime Commission	81,384,986	80,726,020	658,966	250,000	-	250,000	81,634,986	80,726,020	908,966
	DJJ Administration	3,202,872	-	3,202,872	-	-		3,202,872	-	3,202,872
	Youth Detention Center Services	13,360,169	5,835,467	7,524,702	-	-	-	13,360,169	5,835,467	7,524,702
	Youth Development Center Services	16,850,321	571,954	16,278,367	-	-	-	16,850,321	571,954	16,278,367
	Youth Treatment Services	15,731,349	630	15,730,719	-	-	-	15,731,349	630	15,730,719
	Youth Education Services	6,334,596	928,085	5,406,511	-	-	-	6,334,596	928,085	5,406,511
	Community Program Services	20,297,422	32	20,297,390	-	-	-	20,297,422	32	20,297,390
	JCPC Grants Management System	22,745,217	298,078	22,447,139	-	-	-	22,745,217	298,078	22,447,139
	Juvenile Court Services Prison Management	35,774,518 13,375,385	-	35,774,518 13,375,385	-	<u> </u>	-	35,774,518 13,375,385	<u> </u>	35,774,518 13,375,385
	Inmate Construction Program	1,292,842	-	1,292,842	-		-	1,292,842		1,292,842
	Prison Custody and Security	792,815,700	3,890,564	788,925,136	(3,395,943)		(3,395,943)	789,419,757	3,890,564	785,529,193
	Statewide Misdemeanant Confinement Fund	22,275,000	3,030,304	22,275,000	(3,393,943)		(3,393,943)	22,275,000	3,090,304	22,275,000
	Prison Road Squad and Litter Crews	9,550,679	9,040,000	510,679	(9,550,679)	(9,040,000)	(510,679)	-		-
	Prison Center for Community Transition	513,072	-	513,072	(0,000,070)	(0,010,000)	(010,010)	513.072		513.072
	Prison Food Service and Cleaning	76,787,265	9,776,696	67,010,569	_	_	-	76,787,265	9,776,696	67,010,569
	Prison Inmate Clothing and Bedding	17,049,824	-	17,049,824	_	-	-	17,049,824	-	17,049,824
	Prison General Health	167,652,075	5,805,277	161,846,798	-	-	-	167,652,075	5,805,277	161,846,798
1332	Prison Mental Health	39,691,852	-	39,691,852	-	-	-	39,691,852	-	39,691,852
1333	Prison Dental Health	12,053,445	-	12,053,445	-	-	-	12,053,445	-	12,053,445
1334	Prison Pharmacy Services	38,550,932	516,774	38,034,158	-	-	-	38,550,932	516,774	38,034,158
	Prison Inmate Education	9,471,413	1,196,429	8,274,984	650,000	-	650,000	10,121,413	1,196,429	8,924,984
	Prison Corrective Programs	46,674,876	-	46,674,876	-	-	-	46,674,876	-	46,674,876
	Prison Work Release	983,806	-	983,806	-	-	-	983,806	-	983,806
	ACDP - Administration	479,985	-	479,985	-	-	-	479,985	-	479,985
	ACDP - In Prison Treatment	6,404,138	453,248	5,950,890	-	-	-	6,404,138	453,248	5,950,890
	ACDP - Community Based Treatment	8,197,992	-	8,197,992	-	-	-	8,197,992	-	8,197,992
1355	DPS Confinement in Response to Violation (CRV)	10,495,134	-	10,495,134	1,221,100	-	1,221,100	11,716,234	-	11,716,234
	Community Corrections - Management	2,809,276	100.045	2,809,276	-	-	-	2,809,276 708,897	100.045	2,809,276
	Community Corrections - Interstate Compact Community Corrections - Regular Supervision	708,897 165,810,754	199,845	509,052 165,810,754	-		-	165,810,754	199,845	509,052 165,810,754
	Community Corrections - Regular Supervision Community Corrections - Community Supervision	12,404,426	-	12,404,426	1,600,000		1,600,000	14,004,426	-	14,004,426
	Community Corrections - Community Supervision Community Corrections - Electronic Monitoring	6,898,669	108,817	6,789,852	1,000,000		1,000,000	6,898,669	108,817	6,789,852
	Community Corrections - Judicial Services	12,849,012	100,017	12,849,012	-		-	12,849,012	100,017	12,849,012
	Security Services for ACJJ	5,506,173	-	5,506,173	-		-	5,506,173		5,506,173
	Post-Release Supervision and Parole Commission	2,747,093	-	2,747,093	-	-	-	2,747,093	-	2,747,093
	Grievance Resolution Board	498,654	-	498,654	-	-	-	498,654	-	498,654
	Division Wide Operations	7,825,706	486,151	7,339,555	-	-	-	7,825,706	486,151	7,339,555
	LE - Alcohol Law Enforcement	11,922,555	2,972,606	8,949,949	-	-		11,922,555	2,972,606	8,949,949
	LE - State Capitol Police	5,187,532	3,333,194	1,854,338	-	-	-	5,187,532	3,333,194	1,854,338

Public Safety Page I 4

Summary of General Fund Appropriations Fiscal Year 2018-19 2017 Legislative Session

Depart	ment of Public Safety									
Budge	t Code 14550		Base Budget			gislative Chang	<u>es</u>	į	Revised Budget	
Fund				Net			Net			Net
Code	Fund Name	Requirements	Receipts	Appropriation	Requirements	Receipts	Appropriation	Requirements	Receipts	Appropriation
1403	LE - State Highway Patrol	2,757,804	2,757,804	-	-	-		2,757,804	2,757,804	-
1408	LE - SHP Missing Persons Administration	108,928	-	108,928	-	-	-	108,928	-	108,928
1410	LE - SHP Aviation Administration	2,400,700	232,926	2,167,774	-	-	-	2,400,700	232,926	2,167,774
1411	LE - SHP Field Administration	213,283,151	3,399,238	209,883,913	(1,438,166)	-	(1,438,166)	211,844,985	3,399,238	208,445,747
1414	LE - SHP VIPER Administration	13,432,526	2,469	13,430,057	678,077	-	678,077	14,110,603	2,469	14,108,134
1450	State Bureau of Investigation	48,597,259	13,885,682	34,711,577	-	-	-	48,597,259	13,885,682	34,711,577
1500	EM - EMPG Operations	11,727,133	9,136,874	2,590,259	-	-	-	11,727,133	9,136,874	2,590,259
1501	EM - Planning	2,572,737	2,572,737	-	-	-	-	2,572,737	2,572,737	-
1502	EM - Homeland Security	8,575,948	8,575,948	-	-	-	-	8,575,948	8,575,948	-
1504	EM - Geospatial (GTM)	4,452,394	4,452,394	-	-	-	-	4,452,394	4,452,394	-
1505	EM - Recovery	502,555	502,555	-	-	-	-	502,555	502,555	-
1506	EM - Operations	1,268,855	1,268,855	-	-	-	-	1,268,855	1,268,855	-
1507	EM - CAP	157,349	36	157,313	-	-	-	157,349	36	157,313
1509	EM - Hazard Mitigation - Non-Disaster	10,504,585	10,273,123	231,462	-	-	-	10,504,585	10,273,123	231,462
1511	Geodetic Survey	1,697,072	784,625	912,447	-	-	-	1,697,072	784,625	912,447
1600	National Guard	6,550,051	2,471,992	4,078,059	-	-	-	6,550,051	2,471,992	4,078,059
1601	National Guard - Armory	19,160,817	17,755,149	1,405,668	-	-	-	19,160,817	17,755,149	1,405,668
1602	National Guard - Air	4,763,404	4,300,477	462,927	-	-	-	4,763,404	4,300,477	462,927
1603	National Guard - Youth Programs	8,236,612	6,334,330	1,902,282	-	-	-	8,236,612	6,334,330	1,902,282
Depart	ment-wide Items									
	Compensation Reserve				14,401,854	N/A	14,401,854	14,401,854	N/A	14,401,854
	Compensation Reserve - State Agency Teachers				535,231	N/A	535,231	535,231	N/A	535,231
	Correctional Officer Custody-Level Based Pay Adj.				18,400,000	N/A	18,400,000	18,400,000	N/A	18,400,000
	State Retirement Contributions				17,195,433	N/A	17,195,433	17,195,433	N/A	17,195,433
	State Health Plan				10,927,238	N/A	10,927,238	10,927,238	N/A	10,927,238
	Undesignated		_		(2,664,250)	-	(2,664,250)	(2,664,250)	-	(2,664,250)
Total		\$2,154,232,814	\$218,889,060	\$1,935,343,754	\$52,369,997	(\$9,040,000)	\$61,409,997	\$2,206,602,811	\$209,849,060	\$1,996,753,751

Public Safety Page 15

Summary of General Fund Total Requirement FTE Fiscal Year 2017-18 2017 Legislative Session

Depart	ment of Public Safety				
_	t Code 14550	Base	Legislative	e Changes	Revised
Fund		Total	Net		Total
	Fund Name	Requirements	Appropriation	Receipts	Requirements
	Division of Administration	581.54	(2.00)	-	579.54
	Victims Services	18.50	-	-	18.50
1170	Governor's Crime Commission	25.00	-	-	25.00
1200	DJJ Administration	52.50	-	-	52.50
1210	Youth Detention Center Services	174.50	-	-	174.50
1220	Youth Development Center Services	232.00	-	-	232.00
	Youth Treatment Services	220.00	-	-	220.00
1226	Youth Education Services	69.00	-	-	69.00
	Community Program Services	23.00	-	-	23.00
	JCPC Grants Management System	-	-	-	-
1250	Juvenile Court Services	532.75	-	-	532.75
	Prison Management	172.64	-	-	172.64
	Inmate Construction Program	4.00	-	-	4.00
	Prison Custody and Security	12,701.48	(69.00)	-	12,632.48
	Prison Road Squad and Litter Crews	183.00		(183.00)	
	Prison Center for Community Transition	-	-	-	-
	Prison Food Service and Cleaning	481.00	-	-	481.00
	Prison Inmate Clothing and Bedding	-	-	-	-
	Prison General Health	1,343.00	(196.00)	-	1,147.00
	Prison Mental Health	487.00	-	-	487.00
	Prison Dental Health	106.00	-	-	106.00
	Prison Pharmacy Services	80.50	-	-	80.50
	Prison Inmate Education	56.00	-	-	56.00
	Prison Corrective Programs	896.11	-	-	896.11
	Prison Work Release	18.36	-	-	18.36
	ACDP - Administration	4.21	-	-	4.21
	ACDP - In Prison Treatment	94.00	-	-	94.00
	ACDP - Community Based Treatment	116.00	-	-	116.00
	DPS Confinement in Response to Violation (CRV)	121.00	-	-	121.00
	Community Corrections - Management	32.30	-	-	32.30
	Community Corrections - Interstate Compact	10.00	-	-	10.00
	Community Corrections - Regular Supervision	2,409.00	-	-	2,409.00
	Community Corrections - Community Supervision	4.50	-	-	4.50
	Community Corrections - Electronic Monitoring	6.00	-	-	6.00
	Community Corrections - Judicial Services	240.00	-	-	240.00
	Security Services for ACJJ	72.10	-	-	72.10
	Post-Release Supervision and Parole Commission	33.00	-	-	33.00
	Grievance Resolution Board	5.00	-	-	5.00
	Division Wide Operations	103.00	-	-	103.00
	LE - Alcohol Law Enforcement	122.00	-	-	122.00
	LE - State Capitol Police	92.00	-	-	92.00
	LE - State Highway Patrol	10.00	-	-	10.00
	LE - SHP Missing Persons Administration	1.00	-	-	1.00
	LE - SHP Aviation Administration	12.00	-	-	12.00
	LE - SHP Field Administration	2,089.00	8.00	-	2,097.00
	LE - SHP VIPER Administration	52.00	(= 00)	-	52.00
	State Bureau of Investigation	446.00	(5.00)	-	441.00
	EM - EMPG Operations	75.59	-	-	75.59
	EM - Planning	23.20	-	-	23.20
	EM - Homeland Security	13.09	-	-	13.09
	EM - Geospatial (GTM)	29.71	-	-	29.71
	EM - Recovery	8.13	-	-	8.13
	EM - Operations	6.03	-	-	6.03
1507	EM - CAP	1.84	-	-	1.84

Public Safety Page I 6

Summary of General Fund Total Requirement FTE Fiscal Year 2017-18 2017 Legislative Session

Depart	Department of Public Safety								
Budge	t Code 14550	Base	<u>Legislative</u>	Revised					
Fund Code	Fund Name	Total Requirements	Net Appropriation	Receipts	Total Requirements				
1509	EM - Hazard Mitigation - Non-Disaster	2.80	-	-	2.80				
1511	Geodetic Survey	17.68	-	-	17.68				
1600	National Guard	26.00	-	-	26.00				
1601	National Guard - Armory	55.40	-	-	55.40				
1602	National Guard - Air	48.00	-	-	48.00				
1603	National Guard - Youth Programs	112.00	-	-	112.00				
			-	-	-				
Total F	TE	24,951.46	(264.00)	(183.00)	24,504.46				

Public Safety Page 17

Summary of General Fund Total Requirement FTE Fiscal Year 2018-19 2017 Legislative Session

Depart	ment of Public Safety				
_	t Code 14550	Base	Legislative	e Changes_	Revised
Fund Code	Fund Name	Total Requirements	Net Appropriation	Receipts	Total Requirements
1100	Division of Administration	581.54	14.00	-	595.54
1115	Victims Services	18.50	-	-	18.50
1170	Governor's Crime Commission	25.00	-	-	25.00
	DJJ Administration	52.50	-	-	52.50
	Youth Detention Center Services	174.50	-	-	174.50
	Youth Development Center Services	232.00	-	-	232.00
	Youth Treatment Services	220.00	-	-	220.00
	Youth Education Services	69.00	-	-	69.00
	Community Program Services	23.00	-	-	23.00
	JCPC Grants Management System Juvenile Court Services	- 532.75	-	-	532.75
	Prison Management	172.64	-		172.64
	Inmate Construction Program	4.00	_		4.00
	Prison Custody and Security	12,701.48	(69.00)		12,632.48
	Prison Road Squad and Litter Crews	183.00	(00.00)	-	183.00
	Prison Center for Community Transition	-	_	-	-
	Prison Food Service and Cleaning	481.00	-	_	481.00
	Prison Inmate Clothing and Bedding	-	-	-	-
	Prison General Health	1,343.00	(196.00)	-	1,147.00
1332	Prison Mental Health	487.00	-	-	487.00
	Prison Dental Health	106.00	-	-	106.00
1334	Prison Pharmacy Services	80.50	-	-	80.50
	Prison Inmate Education	56.00	-	-	56.00
	Prison Corrective Programs	896.11	-	-	896.11
	Prison Work Release	18.36	-	-	18.36
	ACDP - Administration	4.21	-	-	4.21
	ACDP - In Prison Treatment	94.00	-	-	94.00
	ACDP - Community Based Treatment	116.00	-	-	116.00 121.00
	DPS Confinement in Response to Violation (CRV) Community Corrections - Management	121.00 32.30	-		32.30
	Community Corrections - Management Community Corrections - Interstate Compact	10.00	-		10.00
	Community Corrections - Regular Supervision	2,409.00	_		2,409.00
	Community Corrections - Community Supervision	4.50	_		4.50
	Community Corrections - Electronic Monitoring	6.00	_		6.00
	Community Corrections - Judicial Services	240.00	-	_	240.00
	Security Services for ACJJ	72.10	-	-	72.10
	Post-Release Supervision and Parole Commission	33.00	-	-	33.00
	Grievance Resolution Board	5.00	-	-	5.00
	Division Wide Operations	103.00	-	-	103.00
	LE - Alcohol Law Enforcement	122.00	-	-	122.00
	LE - State Capitol Police	92.00	-	-	92.00
	LE - State Highway Patrol	10.00	-	-	10.00
	LE - SHP Missing Persons Administration	1.00	-	-	1.00
	LE - SHP Aviation Administration	12.00	-	-	12.00
	LE - SHP Field Administration	2,089.00	8.00	-	2,097.00
	LE - SHP VIPER Administration	52.00	- (F.00)	-	52.00
	State Bureau of Investigation	446.00 75.59	(5.00)	<u>-</u>	441.00 75.59
	EM - EMPG Operations EM - Planning	23.20	-	<u> </u>	23.20
	EM - Hanning EM - Homeland Security	13.09	-	-	13.09
	EM - Geospatial (GTM)	29.71	-	<u>-</u>	29.71
	EM - Recovery	8.13	-		8.13
	EM - Operations	6.03	-	-	6.03
	EM - CAP	1.84	-	-	1.84
.00,	-	1.04			1.04

Public Safety Page I 8

Summary of General Fund Total Requirement FTE Fiscal Year 2018-19 2017 Legislative Session

Depart	ment of Public Safety				
Budge	t Code 14550	<u>Base</u>	Legislative	Revised	
Fund		Total	Net	Total	
Code	Fund Name	Requirements	Appropriation	Receipts	Requirements
1509	EM - Hazard Mitigation - Non-Disaster	2.80	-	-	2.80
1511	Geodetic Survey	17.68	-	-	17.68
1600	National Guard	26.00	-	-	26.00
1601	National Guard - Armory	55.40	1.50	1.50	58.40
1602	National Guard - Air	48.00	-	-	48.00
1603	National Guard - Youth Programs	112.00	-	-	112.00
			-	-	-
Total F	TE	24,951.46	(246.50)	1.50	24,706.46

Public Safety Page 19

Publ	ic	Sat	fetv
	_		

GENERAL FUND

Recommended Base Budget	FY 17-18 \$1,935,266,736		FY 18-19 \$1,935,343,754	
Legislative Changes				
A. Reserve for Salaries and Benefits				
1 Compensation Increase Reserve Fund Code: N/A	\$14,401,854	R	\$14,401,854	R
Provides funding for a salary increase equal to the greater of 1.5% of an employee's base salary or \$750. Total revised net appropriations for State and local employee salaries are \$12 billion in FY 2017-18 and \$12.2 billion in FY 2018-19.				
2 Compensation Increase Reserve - State Agency Teachers/School Based Administrators Fund Code: N/A	\$208,550	R	\$535,231	R
Provides funding for salary increases provided to educators paid in accordance with the teacher salary schedule. Total revised net appropriations for State and local employee salaries are \$12 billion in FY 2017-18 and \$12.2 billion in FY 2018-19.				
3 Correctional Officer Custody-Level Based Pay Adjustment Fund Code: N/A	\$18,400,000	R	\$18,400,000	R
Provides funding to complete the third and final phase of custody-level pay adjustments for Correctional Officers, Custody Supervisors, and Prison Facility Administrators started in FY 2015-16. Total revised net appropriations for State and local employee salaries are \$12 billion in FY 2017-18 and \$12.2 billion in FY 2018-19.				
4 State Retirement Contributions Fund Code: N/A	\$3,706,800	R	\$17,195,433	R
Increases the State's contribution for members of the Teachers' and State Employees' Retirement System (TSERS) to fund the actuarially determined contribution and increased retiree medical premiums supported by the General Fund for the 2017-19 fiscal biennium. The revised net General Fund appropriation for TSERS statewide is \$1.7 billion in FY 2017-18 and \$1.8 billion in FY 2018-19, an increase of \$33.5 million for FY 2017-18 and \$169.6				

million for FY 2018-19.

Senate Appropriations Committee on Justice and Public Safety	FY 17-18		FY 18-19	
5 State Health Plan Fund Code: N/A	\$5,156,674	R	\$10,927,238	R
Provides additional funding to continue health benefit coverage enrolled active employees supported by the General Fund for 2017-19 fiscal biennium. The revised net General Fund appropriation for enrolled active employees statewide is \$1.5 in FY 2017-18 and FY 2018-19, an increase of \$52.2 million for 2017-18 and \$110.7 million for FY 2018-19.	the billion			
B. Administration				
6 Vacant Position Elimination	(\$454,070)	R	(\$454,070)	R
Fund Code: 1100 Eliminates 6 positions that have been vacant for 12 months or more. The following positions are eliminated:	-6.00		-6.00	
Position Title Total Position Cost 60056082 Safety Consultant II \$ 81,790 60069032 Boiler Operator \$ 43,349 60056452 Payroll Clerk V \$ 47,992 60056154 Business Systems Mgr \$107,023 60056159 Analyst \$109,802 65000704 Tech. Support Tech. \$ 64,114				
7 Samarcand Phase II Operating Cost Fund Code: 1100	\$1,936,279 \$539,900	R NR	\$2,363,498	R
Provides operating funds for Phase II of the Samarcand Train Academy. The revised net appropriation for the Samarcand Training Academy is \$3,995,907 in FY 2017-18 and \$3,883,22 FY 2018-19.	4.00	•••	6.00	
8 Information Technology (IT) Security Assessments Fund Code: 1100	\$454,070	R	\$454,070	R
Provides funds to allow the Department to contract with an ouvendor to conduct IT security assessments as required by G.S. 143B-1376.				
9 Opioid Pilot Project Fund Code: 1170	\$250,000	NR	\$250,000	NR
Provides funds for the Department, in conjunction with the City Wilmington, to develop and implement a pilot project to establ Quick Response Team to address the needs of opiate and he overdose victims who are not getting follow-up treatment. The revised net appropriation for the Governor's Crime Commission \$907,963 in FY 2017-18 and \$908,966 in FY 2018-19.	ish a roin e			

Sena	te Appropriations Committee on Justice and Public Safety	FY 17-18		FY 18-19	
	Reserve for Separate Administrations Fund Code: 1100			\$562,655	R
ti J 2 r a f	Creates a reserve for the creation of new administrative positions hat will be necessary when the Division of Adult Correction and Juvenile Justice is established as a separate agency on July 1, 2018. Funds are provided to create a budget director, a human resources director, a chief information officer, and a controller. In addition, funds are provided to transition the chief deputy secretary or adult correction and juvenile justice position to a secretary position.			4.00	
	Adult Correction and Juvenile Justice Human Resources Positions			\$633,949	R
F	Fund Code: 1100			10.00	
	Provides funding to create 10 new human resources positions in he new Department of Adult Correction and Juvenile Justice.			10.00	
C. La	aw Enforcement				
	Salary Reserve Fund Code: 1411	(\$1,157,738)	R	(\$1,871,480)	R
	Budgets State Highway Patrol (SHP) positions at actual salary evels, reducing the salary reserve.				
	SHP Telecommunicator Positions Fund Code: 1411	\$433,314	R	\$433,314	R
C	Creates 8 new telecommunicator positions in the State Highway Patrol.	8.00		8.00	
	SHP VIPER Operating Costs Fund Code: 1414	\$605,089	R	\$678,077	R

Provides additional operating funds for the 19 new VIPER towers built since FY 2013-14. Funds are provided for insurance (\$75,302 in the first year, \$94,496 in the second), utilities (\$139,637 in the first year, increasing to \$175,231 in the second) and fuel (\$7,650 in the first year, \$9,600 in the second) for the new sites. In addition, \$382,500 in the first year and \$398,750 in the second year is provided to repair or replace tower lighting systems. The revised net appropriation for VIPER is \$14,030,752 in FY 2017-18 and \$14,108,134 in FY 2018-19.

Sen	ate Appropriations Committee on Justic	e and Public Safety	FY 17-18		FY 18-19	
15	SBI Vacant Position Elimination Fund Code: 1450		(\$250,537)	R	(\$250,537)	R
	Eliminates 5 positions in the State Bure that have been vacant for 12 months o positions are eliminated:		-5.00		-5.00	
	Position Title 60010602 Administrative Assist. 60010792 Processing Assist. V 60011136 Processing Assist. IV 60011158 Processing Assist. V 60011054 Admin. Secretary II	Total Position Cost \$55,327 \$52,567 \$46,331 \$45,819 \$50,494				
16	Salary Reserve Fund Code: 1450		(\$249,463)	R	(\$249,463)	R
	Budgets State Bureau of Investigation levels, reducing the salary reserve.	positions at actual salary				
17	SBI Special Investigative Funds Fund Code: 1450		\$500,000	R	\$500,000	R
	Increases funding for special investigate undercover drug purchases and teleph criminal investigations. The revised neinvestigative funds is \$870,469 in each	one records related to et appropriation for special				
D. A	Adult Correction and Juvenile Justice					
18	Salary Reserve Fund Code:		(\$1,834,238)	R	(\$2,664,250)	R
	Budgets positions at actual salary leve reserve.	ls, reducing the salary				
19	Vacant Positions Fund Code: 1310		(\$3,395,943)	R	(\$3,395,943)	R
	Eliminates 69 positions throughout the that have been vacant one year or long		-69.00		-69.00	

Senate Appropriations Committee on Justice and Public Safety	FY 17-18		FY 18-19	
20 Litter Crews and Road Squads Fund Code: 1314	(\$510,679)	R	(\$510,679)	R
Eliminates the budget for Litter Crews and Road Squads. This program was funded by receipts from the Department of Transportation (DOT). DOT will no longer be supporting the program. 183 receipt-supported positions are eliminated. The total requirements for the program were \$9,550,679, including \$9,040,000 in receipts from DOT and \$510,679 net General Fund appropriation. The revised net General Fund appropriation for this program is \$0 in both years.				
21 Vacant Nursing Positions Fund Code: 1331	(\$14,759,413)	R	(\$14,759,413)	R
Eliminates vacant nursing positions, redirecting the funds to temporary contract nurses. The Department has difficulty recruiting and retaining nursing positions and relies on temporary nursing services to fill gaps.	-196.00		-196.00	
22 Temporary Nursing Services Fund Code: 1331	\$14,759,413	R	\$14,759,413	R
Provides funding to contract for temporary nursing services with third-party providers. There is currently no base budget funding for contract nursing. The revised net appropriation for temporary nursing services is \$14,759,413 in each year of the biennium.				
23 Community College Recidivism Pilot Project Fund Code: 1340	\$650,000	R	\$650,000	R
Funds a joint pilot project between Pamlico Community College and Pamlico Correctional Institution to reduce recidivism among offenders. The pilot project will serve 60 inmates in FY 2017-18 and 100 inmates FY 2018-19. The revised net appropriation for the Inmate Education Program is \$10,121,413 in each year of the biennium, a 7.3% increase over the base budget.				
24 Female Confinement in Response to Violation (CRV) Facility Fund Code: 1355	\$611,927 \$252,754	R NR	\$1,221,100	R
Provides funding for a 200-bed facility dedicated to housing female offenders who have violated the terms of their probation and are subject to a mandatory 90-day sentence as directed by the Justice Reinvestment Act. The facility will be located adjacent to the Swannanoa Correctional Center for Women in Buncombe County. The revised net appropriation for CRV facilities is \$11,359,815 in FY 2017-18, a 7.6% increase over the base budget and \$11,716,234 in FY 2018-19, a 10.4% increase over the base budget.				

Senate Appropriations Committee on Justice and Public Safety	FY 17-18	7	FY 18-19	Ī
Condition per representation of the condition of the cond	11.10		1. 10 10	
25 Reentry Services Fund Code: 1375	\$500,000	R	\$600,000	R
Provides additional funds to contract for reentry services to help reintegrate former inmates into the community. The revised net appropriation for Community Services Programs is \$13,904,321 in FY 2017-18, a 10.8% increase over the base budget, and \$14,004,426 in FY 2018-19, a 11.4% increase over the base budget.				
26 Transitional Housing Fund Code: 1375	\$1,000,000	R	\$1,000,000	R
Provides \$1 million to expand transitional housing for offenders returning to the community after incarceration. Current funding allows for only 90 days of housing. These funds will allow offenders up to 180 days and reduce the number of offenders on the waiting list. The revised net appropriation for Community Services Programs is \$13,904,321 in FY 2017-18, a 10.8% increase over the base budget, and \$14,004,426 in FY 2018-19, a 11.4% increase over the base budget.				
F. Emergency Management and National Guard				
27 Salary Reserve Fund Code: 1601			(\$39,244)	R
Budgets National Guard positions at actual salary levels, reducing the salary reserve.				
28 Morganton Readiness Center Fund Code: 1601			\$39,244	R
Provides funding for 3 positions (Grounds Worker, HVAC Tech/Team Lead, and Maintenance Mechanic) to support operations at the Morganton Readiness Center in advance of the facility's scheduled Fall 2020 opening. The full cost of these positions is evenly split between the federal and State governments. These positions are established January 1, 2019. The annualized cost to the State for these positions is \$78,488.			1.50	
Total Legislative Changes	\$40,711,889	R	\$61,159,997	R
rotar Logislative Orialiyes	\$1,042,654	NR	\$250,000	NR
Total Position Changes	-264.00		-246.50	

Revised Budget

\$1,996,753,751

\$1,977,021,279

Department of Justice Budget Code 13600

	General Fund Budget	
	EV 2047 49	EV 2019 10
Base Budget	<u>FY 2017-18</u>	FY 2018-19
•	\$00.700.050	COO 744 407
Requirements	\$88,738,859	\$88,741,127
Receipts	\$33,945,000	\$33,945,000
Net Appropriation	\$54,793,859	\$54,796,127
Legislative Changes		
Requirements	\$559,264	\$1,097,960
Receipts	(\$550,989)	(\$550,989)
Net Appropriation	\$1,110,253	\$1,648,949
Revised Budget		
Requirements	\$89,298,123	\$89,839,087
Receipts	\$33,394,011	\$33,394,011
Net Appropriation	\$55,904,112	\$56,445,076
	General Fund FTE	
Base Budget	812.89	812.89
Legislative Changes	4.50	4.50
Revised Budget	817.39	817.39

Summary of General Fund Appropriations Fiscal Year 2017-18 2017 Legislative Session

Depart	tment of Justice									
Budge	et Code 13600		Base Budget		<u>Le</u>	gislative Chang	<u>es</u>		Revised Budget	
Fund				Net			Net			Net
Code	Fund Name	Requirements	Receipts	Appropriation	Requirements	Receipts	Appropriation	Requirements	Receipts	Appropriation
1100	General Administration	2,353,280	-	2,353,280	(40,274)	-	(40,274)	2,313,006	-	2,313,006
1200	Legal Services	54,128,064	29,157,285	24,970,779	(340,864)	-	(340,864)	53,787,200	29,157,285	24,629,915
1400	State Crime Laboratory	20,325,201	1,765,956	18,559,245	105,756	(550,989)	656,745	20,430,957	1,214,967	19,215,990
1500	Criminal Justice Training and Standards	11,514,180	2,603,625	8,910,555	(156,272)	-	(156,272)	11,357,908	2,603,625	8,754,283
1991	Indirect Reserve	418,134	418,134	-	-	-	-	418,134	418,134	-
Depart	tment-wide Items									
	Compensation Reserve				741,064	N/A	741,064	741,064	N/A	741,064
	State Retirement Contributions				130,435	N/A	130,435	130,435	N/A	130,435
	State Health Plan				119,419	N/A	119,419	119,419	N/A	119,419
Total		\$88,738,859	\$33,945,000	\$54,793,859	\$559,264	(\$550,989)	\$1,110,253	\$89,298,123	\$33,394,011	\$55,904,112

Summary of General Fund Appropriations Fiscal Year 2018-19 2017 Legislative Session

Depart	tment of Justice										
Budge	et Code 13600		Base Budget		<u>Le</u>	gislative Chang	es	<u> </u>	Revised Budget		
Fund				Net			Net			Net	
Code	Fund Name	Requirements	Receipts	Appropriation	Requirements	Receipts	Appropriation	Requirements	Receipts	Appropriation	
1100	General Administration	2,353,280	-	2,353,280	(40,274)	-	(40,274)	2,313,006	-	2,313,006	
1200	Legal Services	54,128,064	29,157,285	24,970,779	(410,440)	-	(410,440)	53,717,624	29,157,285	24,560,339	
1400	State Crime Laboratory	20,325,201	1,765,956	18,559,245	105,756	(550,989)	656,745	20,430,957	1,214,967	19,215,990	
1500	Criminal Justice Training and Standards	11,516,448	2,603,625	8,912,823	(156,272)	-	(156,272)	11,360,176	2,603,625	8,756,551	
1991	Indirect Reserve	418,134	418,134	-	-	-	-	418,134	418,134	-	
Depart	l tment-wide Items										
	Compensation Reserve				741,064	N/A	741,064	741,064	N/A	741,064	
	State Retirement Contributions				605,072	N/A	605,072	605,072	N/A	605,072	
	State Health Plan				253,054	N/A	253,054	253,054	N/A	253,054	
Total		\$88,741,127	\$33,945,000	\$54,796,127	\$1,097,960	(\$550,989)	\$1,648,949	\$89,839,087	\$33,394,011	\$56,445,076	

Summary of General Fund Total Requirement FTE Fiscal Year 2017-18 2017 Legislative Session

Depart	ment of Justice						
Budget Code 13600		<u>Base</u>	<u>Legislative</u>	Legislative Changes			
Fund Code	Fund Name	Total Requirements	Net Appropriation	Receipts	Total Requirements		
1100	General Administration	24.00	-	-	24.00		
1200	Legal Services	432.89	(4.00)	-	428.89		
1400	State Crime Laboratory	218.00	9.00	(8.00)	219.00		
1500	Criminal Justice Training and Standards	134.00	(0.50)	-	133.50		
1991	Indirect Reserve	4.00	-	-	4.00		
Total F	TE	812.89	4.50	(8.00)	809.39		

Summary of General Fund Total Requirement FTE Fiscal Year 2018-19 2017 Legislative Session

Depart	ment of Justice						
Budget Code 13600		<u>Base</u>	<u>Legislative</u>	Legislative Changes			
Fund Code	Fund Name	Total Requirements	Net Appropriation	Receipts	Total Requirements		
1100	General Administration	24.00	-	-	24.00		
1200	Legal Services	432.89	(4.00)	-	428.89		
1400	State Crime Laboratory	218.00	9.00	(8.00)	219.00		
1500	Criminal Justice Training and Standards	134.00	(0.50)	-	133.50		
1991	Indirect Reserve	4.00	-	-	4.00		
Total F	TE	812.89	4.50	(8.00)	809.39		

Budgets Administrative positions at actual salary levels, reducing the salary reserve.

Justice	GE	NERA	L FUND	
Recommended Base Budget	FY 17-18 \$54,793,859		FY 18-19 \$54,796,127	Í
Legislative Changes				
A. Reserve for Salaries and Benefits				
29 Compensation Increase Reserve Fund Code: N/A	\$741,064	R	\$741,064	R
Provides funding for a salary increase equal to the greater of 1.5% of an employee's base salary or \$750. Total revised net appropriations for State and local employee salaries are \$12 billion in FY 2017-18 and \$12.2 billion in FY 2018-19.				
30 State Retirement Contributions Fund Code: N/A	\$130,435	R	\$605,072	R
Increases the State's contribution for members of the Teachers' and State Employees' Retirement System (TSERS) to fund the actuarially determined contribution and increased retiree medical premiums supported by the General Fund for the 2017-19 fiscal biennium. The revised net General Fund appropriation for TSERS statewide is \$1.7 billion in FY 2017-18 and \$1.8 billion in FY 2018-19, an increase of \$33.5 million for FY 2017-18 and \$169.6 million for FY 2018-19.				
31 State Health Plan Fund Code: N/A	\$119,419	R	\$253,054	R
Provides additional funding to continue health benefit coverage for enrolled active employees supported by the General Fund for the 2017-19 fiscal biennium. The revised net General Fund appropriation for enrolled active employees statewide is \$1.5 billion in FY 2017-18 and FY 2018-19, an increase of \$52.2 million for FY 2017-18 and \$110.7 million for FY 2018-19.				
B. Administration				
32 Salary Reserve Fund Code: 1100	(\$40,274)	R	(\$40,274)	R

Ser	ate Appropriations Committee on Justice and Public Safety	FY 17-18		FY 18-19	
C. I	Legal Services				
33	Vacant Position Elimination Fund Code: 1200	(\$248,083)	R	(\$248,083)	R
	Eliminates positions in the Legal Services Division that have been vacant for 9 months or longer: 3 partially receipt-supported program assistants (60010501, 60010273, 60010370) for a total of 1.25 FTE; 3 partially receipt-supported Medicaid fraud investigators (60010517, 60010492, 60010472) for a total of 0.75 FTE; 1 full-time paralegal II (60010575); and 1 full-time tort claims investigator (60010585).	-4.00		-4.00	
34	Salary Reserve Fund Code: 1200	(\$162,357)	R	(\$162,357)	R
	Budgets legal services positions at actual salary levels, reducing the salary reserve.				
35	Human Trafficking Awareness Signs				
	Fund Code: 1200	\$69,576	NR		
	Provides funding for the Human Trafficking Commission to design, create, and distribute 21,084 human trafficking awareness signs to hospitals, travel centers, adult establishments, Job Link centers, massage and bodywork therapy centers, and ABC permitted establishments throughout the State.				
D. \$	State Crime Laboratory				
36	Salary Reserve Fund Code: 1400	(\$239,917)	R	(\$239,917)	R
	Budgets State Crime Laboratory positions at actual salary levels, reducing the salary reserve.				
37	State Crime Laboratory Receipt Supported Positions Fund Code: 1400	\$550,989	R	\$550,989	R
	Transitions 8 receipt supported positions in the State Crime Laboratory to General Fund support. The revised net appropriation for the State Crime Laboratory after all of the changes in this section is \$19,215,990, in each year of the biennium, a 3.42% increase over the base budget.	8.00		8.00	

Senate Appropriations Committee on Justice and Public Safety	FY 17-18		FY 18-19	
38 State Crime Laboratory Ombudsman Fund Code: 1400	\$115,518	R	\$115,518	R
Transitions a contractual Ombudsman employee into a State full-time equivalent position. This position was required by S.L. 2011-19, The Forensic Sciences Act of 2011, but funding was never appropriated. The State Crime Laboratory had been contracting for ombudsman services using lapsed salary funds. The revised net appropriation for the State Crime Laboratory after all of the changes in this section is \$19,215,990, in each year of the biennium, a 3.42% increase over the base budget.	1.00		1.00	
39 Scientist Training and Certification Fund Code: 1400	\$161,000	R	\$161,000	R
Provides funds for forensic scientist training and certification required by S.L. 2011-19, The Forensic Sciences Act of 2011. The revised net appropriation for the State Crime Laboratory after all of the changes in this section is \$19,215,990, in each year of the biennium, a 3.42% increase over the base budget.				
40 Forensic Science Advisory Board Travel Fund Code: 1400	\$18,000	R	\$18,000	R
Provides travel funds for the Forensic Science Advisory Board created by S.L. 2011-19, The Forensic Sciences Act of 2011. Many of the Board members are from other states and must be reimbursed for travel to NC to attend meetings. The revised net appropriation for the State Crime Laboratory after all of the changes in this section is \$19,215,990, in each year of the biennium, a 3.42% increase over the base budget.				
41 State Crime Laboratory Accreditation Fund Code: 1400	\$51,155	R	\$51,155	R
Provides funds for accreditation of the Laboratory by an internationally recognized accrediting body as required by S.L. 2011-19, The Forensic Sciences Act of 2011. The revised net appropriation for the State Crime Laboratory after all of the changes in this section is \$19,215,990, in each year of the biennium, a 3.42% increase over the base budget.				
E. Criminal Justice Training and Standards				
42 Vacant Position Elimination Fund Code: 1500	(\$138,625)	R	(\$138,625)	R
Eliminates a business and technology application specialist position (60011250) that has been vacant for more than 11 months.	-1.00		-1.00	

Revised Budget	\$55,904,112		\$56,445,076	
Total Position Changes	4.50		4.50	
Total Legislative Changes	\$1,040,677 \$69,576	R NR	\$1,648,949	R
44 Standards Commission Processing Assistant Fund Code: 1500 Provides funding for salary and benefits and operating costs for a part-time processing assistant to address the increasing workload for company police certifications. The revised net appropriation for the Criminal Justice Education and Training Standards Commission is \$2,400,992 in each year of the biennium.	\$31,910 0.50	R	\$31,910 0.50	R
Budgets positions at actual salary levels, reducing the salary reserve.	•	_		_
43 Salary Reserve Fund Code: 1500	(\$49,557)	R	(\$49,557)	R
Senate Appropriations Committee on Justice and Public Safety	FY 17-18		FY 18-19	

Indigent Defense Services Budget Code 12001

	General Fund Budget	
	FY 2017-18	FY 2018-19
Base Budget		
Requirements	\$130,512,045	\$130,864,258
Receipts	\$10,355,797	\$10,355,797
Net Appropriation	\$120,156,248	\$120,508,461
Legislative Changes		
Requirements	\$257,573	\$855,471
Receipts	\$0	\$0
Net Appropriation	\$257,573	\$855,471
Revised Budget		
Requirements	\$130,769,618	\$131,719,729
Receipts	\$10,355,797	\$10,355,797
Net Appropriation	\$120,413,821	\$121,363,932
	General Fund FTE	
Base Budget	530.73	530.73
Legislative Changes	0.00	0.00
	530.73	530.73
Revised Budget	530.73	530.73

Summary of General Fund Appropriations Fiscal Year 2017-18 2017 Legislative Session

Indigent Defense Services									
Budget Code 12001		Base Budget		Le	gislative Chang	<u>es</u>		Revised Budget	
Fund			Net			Net			Net
Code Fund Name	Requirements	Receipts	Appropriation	Requirements	Receipts	Appropriation	Requirements	Receipts	Appropriation
1310 Indigent Persons Attorney	76,034,886	10,125,135	65,909,751	-	-	-	76,034,886	10,125,135	65,909,751
1320 Public Defender Service	51,860,396	37,084	51,823,312	-	-	-	51,860,396	37,084	51,823,312
1380 Indigent Defense Service	2,616,763	193,578	2,423,185	-	-	-	2,616,763	193,578	2,423,185
Department-wide Items									
State Retirement Contributions				120,408	N/A	120,408	120,408	N/A	120,408
Consolidated Judicial Retirement Contrib.				25,655	N/A	25,655	25,655	N/A	25,655
State Health Plan				111,510	N/A	111,510	111,510	N/A	111,510
Total	\$130,512,045	\$10,355,797	\$120,156,248	\$257,573	\$0	\$257,573	\$130,769,618	\$10,355,797	\$120,413,821

Judicial - Indigent Defense

Summary of General Fund Appropriations Fiscal Year 2018-19 2017 Legislative Session

Indige	nt Defense Services									
Budge	t Code 12001		Base Budget		<u>Le</u>	gislative Chang	<u>ies</u>		Revised Budget	
Fund				Net			Net			Net
Code	Fund Name	Requirements	Receipts	Appropriation	Requirements	Receipts	Appropriation	Requirements	Receipts	Appropriation
1310	Indigent Persons Attorney	76,034,886	10,125,135	65,909,751	-	-	-	76,034,886	10,125,135	65,909,751
1320	Public Defender Service	52,204,616	37,084	52,167,532	-	-	-	52,204,616	37,084	52,167,532
1380	Indigent Defense Service	2,624,756	193,578	2,431,178	-	•	-	2,624,756	193,578	2,431,178
Depart	ment-wide Items									
	State Retirement Contributions				558,559	N/A	558,559	558,559	N/A	558,559
	Consolidated Judicial Retirement Contrib.				60,617	N/A	60,617	60,617	N/A	60,617
	State Health Plan				236,295	N/A	236,295	236,295	N/A	236,295
Total		\$130,864,258	\$10,355,797	\$120,508,461	\$855,471	\$0	\$855,471	\$131,719,729	\$10,355,797	\$121,363,932

Judicial - Indigent Defense

Summary of General Fund Total Requirement FTE Fiscal Year 2017-18 2017 Legislative Session

Indige	ndigent Defense Services										
Budge	t Code 12001	<u>Base</u>	<u>Legislative</u>	<u>Changes</u>	Revised						
Fund Code	Fund Name	Total Requirements	Net Appropriation	Receipts	Total Requirements						
1310	Indigent Persons Attorney	-	-	-	-						
1320	Public Defender Service	506.00	-	-	506.00						
1380	Indigent Defense Service	24.73	-	-	24.73						
			-	-	-						
Total F	TE	530.73	-	-	530.73						

Summary of General Fund Total Requirement FTE Fiscal Year 2018-19 2017 Legislative Session

Indige	ndigent Defense Services										
Budget Code 12001		<u>Base</u>	<u>Legislative</u>	<u> Changes</u>	Revised						
Fund Code	Fund Name	Total Requirements	Net Appropriation	Receipts	Total Requirements						
1310	Indigent Persons Attorney	-	-	-	-						
1320	Public Defender Service	506.00	-	-	506.00						
1380	Indigent Defense Service	24.73	-	-	24.73						
			-	-	-						
Total F	TE	530.73	-	-	530.73						

Judicial - Indigent Defense

GEN	IERAL	FUN	
-----	-------	-----	--

Recommended Base Budget	FY 17-18 \$120,156,248		FY 18-19 \$120,508,461	
Legislative Changes				
A. Reserve for Salaries and Benefits				
45 State Retirement Contributions Fund Code: N/A	\$120,408	R	\$558,559	R
Increases the State's contribution for members of the Teachers' and State Employees' Retirement System (TSERS) to fund the actuarially determined contribution and increased retiree medical premiums supported by the General Fund for the 2017-19 fiscal biennium. The revised net General Fund appropriation for TSERS statewide is \$1.7 billion in FY 2017-18 and \$1.8 billion in FY 2018-19, an increase of \$33.5 million for FY 2017-18 and \$169.6 million for FY 2018-19.				
46 Consolidated Judicial Retirement Contributions Fund Code: N/A	\$25,655	R	\$60,617	R
Increases the State's contribution for members of the Consolidated Judicial Retirement System (CJRS) to fund the actuarially determined contribution and increased retiree medical premiums supported by the General Fund for the 2017-19 fiscal biennium.				
The revised net General Fund appropriation for CJRS statewide is \$27.2 million in FY 2017-18 and \$27.4 million in FY 2018-19, an increase of \$743,266 for FY 2017-18 and \$930,960 for FY 2018-19.				
47 State Health Plan Fund Code: N/A	\$111,510	R	\$236,295	R
Provides additional funding to continue health benefit coverage for enrolled active employees supported by the General Fund for the 2017-19 fiscal biennium. The revised net General Fund appropriation for enrolled active employees statewide is \$1.5 billion in FY 2017-18 and FY 2018-19, an increase of \$52.2 million for FY 2017-18 and \$110.7 million for FY 2018-19.				

Senate Appropriations Committee on Justice and Public Safety	FY 17-18	FY 18-19
Total Legislative Changes	\$257,573 R	\$855,471 R
Total Position Changes		
Revised Budget	\$120,413,821	\$121,363,932

Administrative Office of the Courts Budget Code 12000

	General Fund Budget	
	FY 2017-18	FY 2018-19
Base Budget		
Requirements	\$514,916,305	\$516,333,043
Receipts	\$1,259,409	\$1,259,409
Net Appropriation	\$513,656,896	\$515,073,634
Legislative Changes		
Requirements	\$2,893,035	\$8,675,723
Receipts	\$0	\$0
Net Appropriation	\$2,893,035	\$8,675,723
Revised Budget		
Requirements	\$517,809,340	\$525,008,766
Receipts	\$1,259,409	\$1,259,409
Net Appropriation	\$516,549,931	\$523,749,357
	General Fund FTE	
	Seneral Fund File	
Base Budget	5,802.23	5,802.23
Legislative Changes	92.00	92.00
Revised Budget	5,894.23	5,894.23

Summary of General Fund Appropriations Fiscal Year 2017-18 2017 Legislative Session

Admin	istrative Office of the Courts										
Budget Code 12000			Base Budget			Legislative Changes			Revised Budget		
Fund				Net			Net			Net	
Code	Fund Name	Requirements	Receipts	Appropriation	Requirements	Receipts	Appropriation	Requirements	Receipts	Appropriation	
1100	Administration and Services	53,245,055	585,649	52,659,406	(683,195)	-	(683,195)	52,561,860	585,649	51,976,211	
1200	Appellate Division	14,573,703	-	14,573,703	(47,055)	-	(47,055)	14,526,648	-	14,526,648	
1300	Trial Court Division	315,847,236	-	315,847,236	452,999	-	452,999	316,300,235	-	316,300,235	
1410	Specialty Services and Programs	21,945,568	200,000	21,745,568	-	-	-	21,945,568	200,000	21,745,568	
1600	Office- District Attorney	106,777,091	132,135	106,644,956	277,251	-	277,251	107,054,342	132,135	106,922,207	
1700	Independent Commissions	2,527,652	341,625	2,186,027	-	-	-	2,527,652	341,625	2,186,027	
Depar	ment-wide Items										
	State Retirement Contributions				938,502	N/A	938,502	938,502	N/A	938,502	
	Consolidated Judicial Retirement Contrib.				740,134	N/A	740,134	740,134	N/A	740,134	
	State Health Plan				1,214,399	N/A	1,214,399	1,214,399	N/A	1,214,399	
Total		\$514,916,305	\$1,259,409	\$513,656,896	\$2,893,035	\$0	\$2,893,035	\$517,809,340	\$1,259,409	\$516,549,931	

Judicial Page I 33

Summary of General Fund Appropriations Fiscal Year 2018-19 2017 Legislative Session

Admin	istrative Office of the Courts									
Budge	t Code 12000		Base Budget			gislative Chang	es	Revised Budget		
Fund				Net			Net			Net
Code	Fund Name	Requirements	Receipts	Appropriation	Requirements	Receipts	Appropriation	Requirements	Receipts	Appropriation
1100	Administration and Services	53,266,348	585,649	52,680,699	(683,195)	-	(683,195)	52,583,153	585,649	51,997,504
1200	Appellate Division	14,609,964	-	14,609,964	(47,055)	-	(47,055)	14,562,909	-	14,562,909
1300	Trial Court Division	316,627,269	-	316,627,269	258,724	-	258,724	316,885,993	-	316,885,993
1410	Specialty Services and Programs	21,964,296	200,000	21,764,296	-	-	-	21,964,296	200,000	21,764,296
1600	Office- District Attorney	107,337,514	132,135	107,205,379	471,526	-	471,526	107,809,040	132,135	107,676,905
1700	Independent Commissions	2,527,652	341,625	2,186,027	-	-	-	2,527,652	341,625	2,186,027
Depart	ment-wide Items									
	State Retirement Contributions				4,353,607	N/A	4,353,607	4,353,607	N/A	4,353,607
	Consolidated Judicial Retirement Contrib.				1,748,748	N/A	1,748,748	1,748,748	N/A	1,748,748
	State Health Plan				2,573,368	N/A	2,573,368	2,573,368	N/A	2,573,368
Total		\$516,333,043	\$1,259,409	\$515,073,634	\$8,675,723	\$0	\$8,675,723	\$525,008,766	\$1,259,409	\$523,749,357

Judicial Page I 34

Summary of General Fund Total Requirement FTE Fiscal Year 2017-18 2017 Legislative Session

Admin	Administrative Office of the Courts										
Budget Code 12000		<u>Base</u>	<u>Legislative</u>	<u> Changes</u>	Revised						
Fund		Total	Net		Total						
Code	Fund Name	Requirements	Appropriation	Receipts	Requirements						
1100	Administration and Services	298.50	-	-	298.50						
1200	Appellate Division	127.00	-	-	127.00						
1300	Trial Court Division	3,983.72	54.00	-	4,037.72						
1410	Specialty Services and Programs	238.37	-	-	238.37						
1600	Office- District Attorney	1,130.14	38.00	-	1,168.14						
1700	Independent Commissions	24.50	-	-	24.50						
			-	-	-						
Total FTE		5,802.23	92.00	-	5,894.23						

Judicial Page I 35

Summary of General Fund Total Requirement FTE Fiscal Year 2018-19 2017 Legislative Session

Admin	Administrative Office of the Courts										
Budget Code 12000		<u>Base</u>	<u>Legislative</u>	<u>Changes</u>	Revised						
Fund		Total	Net		Total						
Code	Fund Name	Requirements	Appropriation	Receipts	Requirements						
1100	Administration and Services	298.50	-	-	298.50						
1200	Appellate Division	127.00	-	-	127.00						
1300	Trial Court Division	3,983.72	54.00	-	4,037.72						
1410	Specialty Services and Programs	238.37	-	-	238.37						
1600	Office- District Attorney	1,130.14	38.00	-	1,168.14						
1700	Independent Commissions	24.50	-	-	24.50						
Total FTE		5,802.23	92.00	-	5,894.23						

Judicial Page I 36

			٠		ı
- 1		М	1	ia	ı
J	u	u	ш	 $\boldsymbol{\alpha}$	ı

	GEN	IERAL	. FUN	1D
--	-----	-------	-------	----

Recommended Base Budget	FY 17-18 \$513,656,896	FY 18-19 \$515,073,634
Legislative Changes		
A. Reserve for Salaries and Benefits		
48 State Retirement Contributions Fund Code: N/A	\$938,502 R	\$4,353,607 R
Increases the State's contribution for members of the Teachers' and State Employees' Retirement System (TSERS) to fund the actuarially determined contribution and increased retiree medical premiums supported by the General Fund for the 2017-19 fiscal biennium. The revised net General Fund appropriation for TSERS statewide is \$1.7 billion in FY 2017-18 and \$1.8 billion in FY 2018-19, an increase of \$33.5 million for FY 2017-18 and \$169.6 million for FY 2018-19.	Y	
49 Consolidated Judicial Retirement Contributions Fund Code: N/A	\$740,134 R	\$1,748,748 R
Increases the State's contribution for members of the Consolidated Judicial Retirement System (CJRS) to fund the actuarially determined contribution and increased retiree medical premiums supported by the General Fund for the 2017-19 fiscal biennium.		
The revised net General Fund appropriation for CJRS statewide is \$27.2 million in FY 2017-18 and \$27.4 million in FY 2018-19, an increase of \$743,266 for FY 2017-18 and \$930,960 for FY 2018-19		
50 State Health Plan Fund Code: N/A	\$1,214,399 R	\$2,573,368 R
Provides additional funding to continue health benefit coverage for enrolled active employees supported by the General Fund for the 2017-19 fiscal biennium. The revised net General Fund appropriation for enrolled active employees statewide is \$1.5 billion in FY 2017-18 and FY 2018-19, an increase of \$52.2 million for FY 2017-19 and \$110.7 million for FY 2018-10.		

2017-18 and \$110.7 million for FY 2018-19.

Senate Appropriations Committee on Justice and Public Safety	FY 17-18		FY 18-19	ı
B. Administration and Services				
51 Salary Reserve Fund Code: 1100	(\$332,994)	R	(\$332,994)	R
Budgets positions at actual salary levels, reducing the salary reserve.				
52 Supplies Fund Code: 1100	(\$350,201)	R	(\$350,201)	R
Budgets supplies at the actual expenditure level in FY 2015-16. The revised net appropriation for supplies is \$3,408,376 in each year of the biennium.				
C. Appellate Division				
53 Salary Reserve Fund Code: 1200	(\$47,055)	R	(\$47,055)	R
Budgets positions at actual salary levels, reducing the salary reserve.				
D. Trial Court Division				
54 Salary Reserve Fund Code: 1300	(\$1,442,103)	R	(\$1,442,103)	R
Budgets positions at actual salary levels, reducing the salary reserve.				
55 Emergency Judges Fund Code: 1300	(\$653,671)	R	(\$653,671)	R
Eliminates funding for emergency judges. The revised net appropriation for emergency judges is \$0 in each year of the biennium.				
56 Special Superior Court Judges Fund Code: 1300	(\$194,275)	R	(\$388,550)	R
Eliminates funding for special superior court judgeships that were abolished in Section 18A.19 of S.L. 2015-241, 2015 Appropriations Act. The terms of the judges currently serving in these positions will end on December 31, 2017.	-2.00		-2.00	

Ser	ate Appropriations Committee on Justice and Public Safety	FY 17-18		FY 18-19	
57	Deputy Clerks Fund Code: 1300 Provides funding to create 56 new deputy clerk positions in various districts throughout the State. Distribution of the new positions will bring most districts up to 95% of their workload need. A total of 2,675.1 FTE are funded, with a revised net appropriation for personal services for clerks of \$162,873,827 in both years of the biennium.	\$2,743,048 56.00	R	\$2,743,048 56.00	R
E. (District Attorney Offices				
58	Salary Reserve Fund Code: 1600	(\$2,383,344)	R	(\$2,364,609)	R
	Budgets positions at actual salary levels, reducing the salary reserve.				
59	Assistant District Attorneys Fund Code: 1600	\$2,540,404	R	\$2,715,944	R
	Provides funds to create 37 new assistant district attorney (ADA) positions throughout the State. 32 positions will be created July 1, 2017. The remaining 5 positions will be created January 1, 2018. Funding is provided for an entry-level salary of \$50,000 plus benefits. According to the workload formula, 23 districts need at least 1 ADA. Each of these districts will receive 1 position. AOC will determine the best method to equitably distribute the remaining 14 positions across districts with greater need.	37.00		37.00	
	A total of 681 FTE are funded, with a revised net appropriation for personal services for district attorneys and assistant district attorneys of \$101,527,008 in FY 2017-18 and \$101,721,283 in FY 2018-19.				
60	Arson Resource Prosecutor Fund Code: 1600	\$120,191	R	\$120,191	R
	Creates a resource prosecutor position in the Conference of District Attorneys. The position will serve as a statewide resource for prosecutors, law enforcement, firefighters, fire marshals, arson investigators, medical professionals and other allied professionals on arson and homicide cases. The resource prosecutor will also develop and provide training programs for prosecutors, law enforcement officers and other allied professions that will improve the ability to effectively prosecute arson and homicide cases. The	1.00		1.00	

the ability to effectively prosecute arson and homicide cases. The revised net appropriation for the Conference of District Attorneys is \$415,894 in each year of the biennium.

Senate Appropriations Committee on Justice and Public Safety	FY 17-18	FY 18-19
Total Legislative Changes	\$2,893,035 R	\$8,675,723 R
Total Position Changes	92.00	92.00
Revised Budget	\$516,549,931	\$523,749,357

General Government Section J



Department of State Treasurer Budget Code 13410

	General Fund Budget							
	FY 2017-18	FY 2018-19						
Base Budget	20	20.0 10						
Requirements	\$62,056,354	\$62,084,084						
Receipts	\$51,789,528	\$51,817,258						
Net Appropriation	\$10,266,826	\$10,266,826						
Legislative Changes								
Requirements	(\$4,114,822)	(\$4,111,365)						
Receipts	\$1,349,045	\$1,334,045						
Net Appropriation	(\$5,463,867)	(\$5,445,410)						
Revised Budget								
Requirements	\$57,941,532	\$57,972,719						
Receipts	\$53,138,573	\$53,151,303						
Net Appropriation	\$4,802,959	\$4,821,416						
	General Fund FTE							
Base Budget	381.10	381.10						
Legislative Changes	2.00	2.00						
Revised Budget	383.10	383.10						

Summary of General Fund Appropriations Fiscal Year 2017-18 2017 Legislative Session

Depart	tment of State Treasurer									
Budge	et Code 13410		Base Budget		<u>Le</u>	gislative Change	<u>es</u>		Revised Budget	
Fund	Fund Name	Requirements	Receipts	Net Appropriation	Requirements	Receipts	Net	Poguiromento	Receipts	Net
				Appropriation			Appropriation	Requirements		Appropriation
	General Administration	2,300,378	2,301,910	(1,532)	360,244	360,244	-	2,660,622	2,662,154	(1,532)
	Escheat Fund - Administration	3,302,368	3,302,368	-	-	-	-	3,302,368	3,302,368	-
1150	Information Services	8,945,113	8,945,113	-	-	-	-	8,945,113	8,945,113	-
1210	Investment Management	15,930,547	9,837,153	6,093,394	(5,688,712)	-	(5,688,712)	10,241,835	9,837,153	404,682
1310	Local Government - Operations	5,203,162	5,203,161	1	-	-	-	5,203,162	5,203,161	1
1320	State Bond Issuance	299,000	299,000	-	-	-	-	299,000	299,000	-
1410	Retirement Operations	19,056,879	19,056,879	-	602,500	602,500	-	19,659,379	19,659,379	-
1450	Achieving a Better Life Experience	545,434	-	545,434	-	-	-	545,434	-	545,434
1510	Financial Operations Division	6,473,473	2,843,944	3,629,529	836,301	386,301	450,000	7,309,774	3,230,245	4,079,529
Undes	ignated Items									
N/A	Position Eliminations	-	-	-	(253,874)	_	(253,874)	(253,874)	-	(253,874)
N/A	Compensation Increase Reserve	-	-	-	20,521	-	20,521	20,521	-	20,521
N/A	State Retirement Contribution	-	-	-	3,683	-	3,683	3,683	-	3,683
N/A	State Health Plan Reserve	-	-	-	4,515	-	4,515	4,515	-	4,515
Total		62,056,354	51,789,528	10,266,826	(4,114,822)	1,349,045	(5,463,867)	57,941,532	53,138,573	4,802,959

Summary of General Fund Appropriations Fiscal Year 2018-19 2017 Legislative Session

Depart	tment of State Treasurer									
Budge	et Code 13410		Base Budget		<u>Le</u>	gislative Change	<u>es</u>		Revised Budget	
Fund Code	Fund Name	Requirements	Receipts	Net Appropriation	Requirements	Receipts	Net Appropriation	Requirements	Receipts	Net Appropriation
1110	General Administration	2,300,378	2,301,910	(1,532)	351,244	351,244	-	2,651,622	2,653,154	(1,532)
1130	Escheat Fund - Administration	3,302,368	3,302,368	-	-	-	-	3,302,368	3,302,368	-
1150	Information Services	8,945,113	8,945,113	-	-	-	-	8,945,113	8,945,113	-
1210	Investment Management	15,930,547	9,837,153	6,093,394	(5,688,712)	-	(5,688,712)	10,241,835	9,837,153	404,682
1310	Local Government - Operations	5,203,162	5,203,161	1	-	-	-	5,203,162	5,203,161	1
1320	State Bond Issuance	299,000	299,000	-	-	-	-	299,000	299,000	-
1410	Retirement Operations	19,056,879	19,056,879	-	602,500	602,500	-	19,659,379	19,659,379	-
1450	Achieving a Better Life Experience	545,434	=	545,434	-	-	-	545,434	-	545,434
1510	Financial Operations Division	6,501,203	2,871,674	3,629,529	830,301	380,301	450,000	7,331,504	3,251,975	4,079,529
Undes	l ignated Items									
N/A	Positions Eliminations	-	-	-	(253,874)	-	(253,874)	(253,874)	-	(253,874)
N/A	Compensation Increase Reserve	-	-	-	20,521		20,521	20,521		20,521
N/A	State Retirement Contribution Reserve	-	=	-	17,087	-	17,087	17,087	-	17,087
N/A	State Health Plan Reserve	-	-	-	9,568	-	9,568	9,568	-	9,568
Total		\$62,084,084	\$51,817,258	\$10,266,826	(4,111,365)	1,334,045	(5,445,410)	57,972,719	53,151,303	4,821,416

Summary of General Fund Total Requirements FTE Fiscal Year 2017-18 2017 Legislative Session

Depart	Department of State Treasurer										
Budge	t Code 13410	<u>Base</u>	Legislative Changes		Revised						
Fund		Total	Net		Total						
Code	Fund Name	Requirements	Appropriation	Receipts	Requirements						
1110	General Administration	23.85	-	2.00	25.85						
1130	Escheat Fund - Administration	27.00	-	-	27.00						
1150	Information Services	50.00	-	-	50.00						
1210	Investment Management	39.55	-	-	39.55						
1310	Local Government - Operations	38.00	-	-	38.00						
1320	State Bond Issuance	-	-	-	-						
1410	Retirement Operations	159.50	-	1.00	160.50						
1450	Achieving a Better Life Experience	4.00	-	-	4.00						
1510	Financial Operations Division	39.20	-	2.00	41.20						
N/A	Position Eliminations	-	(3.00)	-	(3.00)						
Total F	TE	381.10	(3.00)	5.00	383.10						

Summary of General Fund Total Requirements FTE Fiscal Year 2018-19 2017 Legislative Session

Depart	Department of State Treasurer									
Budget	t Code 13410	<u>Base</u>	Legislative	e Changes	Revised					
Fund		Total	Net	Total						
Code	Fund Name	Requirements	Appropriation	Receipts	Requirements					
1110	General Administration	23.85	-	2.00	25.85					
1130	Escheat Fund - Administration	27.00	-	-	27.00					
1150	Information Services	50.00	-	-	50.00					
1210	Investment Management	39.55	-	-	39.55					
1310	Local Government - Operations	38.00	-	-	38.00					
1320	State Bond Issuance	-	-	-	-					
1410	Retirement Operations	159.50	-	1.00	160.50					
1450	Achieving a Better Life Experience	4.00	-	-	4.00					
1510	Financial Operations Division	39.20	-	2.00	41.20					
N/A	Position Eliminations	-	(3.00)	1	(3.00)					
Total F	TE	381.10	(3.00)	5.00	383.10					

(1.0) Treasurer

	GEI	NERA	L FUND	
Recommended Base Budget	FY 17-18 \$10,266,826		FY 18-19 \$10,266,826	
Legislative Changes				
Reserve for Salaries and Benefits				
1 Compensation Increase Reserve Fund Code: N/A	\$20,521	R	\$20,521	R
Provides funding for a salary increase equal to the greater of 1.5% of an employee's base salary or \$750. Total revised net appropriations for State and local employee salaries are \$12 billion in FY 2017-18 and \$12.2 billion in FY 2018-19.				
2 State Retirement Contributions Fund Code: N/A	\$3,683	R	\$17,087	R
Increases the State's contribution for members of the Teachers' and State Employees' Retirement System (TSERS) to fund the actuarially determined contribution and increased retiree medical premiums supported by the General Fund for the 2017-19 fiscal biennium. The revised net General Fund appropriation for TSERS statewide is \$1.7 billion in FY 2017-18 and \$1.8 billion in FY 2018-19, an increase of \$33.5 million for FY 2017-18 and \$169.6 million for FY 2018-19.				
3 State Health Plan Fund Code: N/A	\$4,515	R	\$9,568	R
Provides additional funding to continue health benefit coverage for enrolled active employees supported by the General Fund for the 2017-19 fiscal biennium. The revised net General Fund appropriation for enrolled active employees statewide is \$1.5 billion in FY 2017-18 and FY 2018-19, an increase of \$52.2 million for FY 2017-18 and \$110.7 million for FY 2018-19.				

FY 17-18 FY 18-19

Department-Wide

4 Position Eliminations (\$253,874) R (\$253,874) R

Fund Code: N/A

-3.00 -3.00

Eliminates the following vacant positions which have been vacant for over 630 days:

65024108 Attorney II

65024109 Information and Communications Specialist III

65024110 Administrative Officer I

The revised net appropriation for the Department of State Treasurer is \$4.8 million in each year of the biennium.

Financial Operations Division

5 Rent

Fund Code: 1510

Provides \$169,000 in receipt funding for the rental of the complex for Department of State Treasurer (DST). This amount needed is due to an automatic increase built into the contract. The revised net appropriation for this fund, after all changes in this section, is \$4.0 million in each year of the biennium.

6 Core Banking System

\$450,000

R

\$450.000

R

Fund Code: 1510

Provides funding to fully support the requirements of an existing contract for maintenance and related information technology costs for the State's Core Banking System. The revised net appropriation for the Financial Operations Division, after all changes in this section, is \$4.0 million in each year of the biennium.

7 Accounting Positions

Fund Code: 1510

Provides additional receipt support for 2 additional advanced accountant positions to support accounting and financial reporting for the Department of State Treasurer (DST). The amount is \$211,301 recurring and \$6,000 nonrecurring. The revised net appropriation for this fund, after all changes in this section, is \$4.0 million in each year of the biennium.

FY 17-18

(\$5,688,712)

FY 18-19

(\$5,688,712)

General Administration Division

8 Internal Auditor Positions

Fund Code: 1110

Creates 2 additional internal audit positions and appropriates \$161,096 for salaries and benefits. Additionally, the Department of State Treasurer is appropriated \$6,000 for nonrecurring expenses associated with start-up costs for these positions. The revised net appropriation to the General Administration Division, from all changes in this section, is \$2.6 million in each year of the biennium and the net appropriation is unchanged since the General Administration Division is 100% receipt-supported through cost allocation to the divisions supported by funds managed by Department of State Treasurer.

Investment Management Division

9 Investment Position Funding

Fund Code: 1210

Adjusts the base budget by eliminating net General Fund appropriations for the Investment Management Division positions, which are receipt supported from investment earnings managed by the Department of State Treasurer. The revised net appropriation for this fund, from all actions in this section, is \$400,000 for each year of the biennium, as the entire Division is receipt supported.

Retirement Operations Division

10 Orbit Update and Support

Fund Code: 1410

Provides receipt funding for IT system upgrades and 1 FTE for the management of the Orbit Retirement System. Funding includes \$127,500 for the salary and benefits of 1 FTE position and \$431,000 for FY 2017-18 and \$475,000 in FY 2018-19 for system enhancements. The revised appropriation for the Retirement Operations Division is \$19.6 million in each year of the biennium.

Total Legislative Changes	(\$5,463,867)	R	(\$5,445,410)	R
Total Position Changes	-3.00		-3.00	
Revised Budget	\$4,802,959		\$4,821,416	

(1.0) Treasurer Page J 8

Fire Rescue National Guard Pensions Budget Code 13412

	General Fund Budget								
	FY 2017-18	FY 2018-19							
Base Budget									
Requirements	\$26,889,281	\$26,889,281							
Receipts	\$0	\$0							
Net Appropriation	\$26,889,281	\$26,889,281							
Legislative Changes									
Requirements	\$756,080	\$1,106,080							
Receipts	\$0	\$0							
Net Appropriation	\$756,080	\$1,106,080							
Revised Budget									
Requirements	\$27,645,361	\$27,995,361							
Receipts	\$0	\$0							
Net Appropriation	\$27,645,361	\$27,995,361							
	General Fund FTE								
Enacted Budget	0.00	0.00							
Legislative Changes	0.00	0.00							
Revised Budget	0.00	0.00							

Summary of General Fund Appropriations Fiscal Year 2017-18 2017 Legislative Session

Fire Re	escue National Guard Pensions									
Budge	t Code 13412	Base Budget			Legislative Changes				Revised Budget	
Fund	Fund Name	Requirements	Receipts	Net Appropriation	Requirements	Receipts	Net Appropriation	Requirements	Receipts	Net Appropriation
	General Fund Contribution to National Guard	8,517,073	-	8,517,073	406,080	-	406,080	8,923,153	-	8,923,153
1415	General Fund Contribution to Fire and Rescue Squad	17,602,208	-	17,602,208	350,000	-	350,000	17,952,208	-	17,952,208
1432	Line of Duty Death Benefits	770,000	-	770,000	-	-	-	770,000	-	770,000
Undes	ignated Items									
Total		26,889,281	-	26,889,281	756,080	-	756,080	27,645,361	-	27,645,361

Summary of General Fund Appropriations Fiscal Year 2018-19 2017 Legislative Session

Fire Re	escue National Guard Pensions									
Budge	t Code 13412		Base Budget		Legislative Changes				Revised Budget	
Fund	E.m.t.Nama	Dino	Danainta.	Net	Danisana anta	Danaimta	Net	Dami'r marta	Danainta	Net
	Fund Name	Requirements	Receipts	Appropriation	Requirements	Receipts	Appropriation	Requirements	Receipts	Appropriation
1414	General Fund Contribution to National Guard	8,517,073	-	8,517,073	406,080	-	406,080	8,923,153	-	8,923,153
1415	General Fund Contribution to Fire and Rescue Squad	17,602,208	-	17,602,208	700,000	-	700,000	18,302,208	-	18,302,208
1432	Line of Duty Death Benefits	770,000	-	770,000	-	-	-	770,000	-	770,000
Undes	ignated Items									
Total		\$26,889,281	\$0	\$26,889,281	\$1,106,080	\$0	\$1,106,080	\$27,995,361	\$0	\$27,995,361

Summary of General Fund Total Requirements FTE Fiscal Year 2017-18 2017 Legislative Session

Fire Re	Fire Rescue National Guard Pensions									
Budget Code 13412		<u>Base</u>	<u>Legislativ</u>	e Changes	Revised					
Fund Code	Fund Name	Total Requirements	Net Appropriation	Receipts	Total Requirements					
1414	General Fund Contribution to National Guard	-	-	-	-					
1415	General Fund Contribution to Fire and Rescue Squad	-	-	-	-					
1432	Line of Duty Death Benefits	-	-	•	-					
Total F	TE	-	-	-	-					

Summary of General Fund Total Requirements FTE Fiscal Year 2018-19 2017 Legislative Session

Fire Re	Fire Rescue National Guard Pensions									
Budget Code 13412		<u>Base</u>	<u>Legislativ</u>	e Changes	Revised					
Fund Code	Fund Name	Total Requirements	Net Appropriation	Receipts	Total Requirements					
1414	General Fund Contribution to National Guard	-	-	-	-					
1415	General Fund Contribution to Fire and Rescue Squad	-	-	-	-					
1432	Line of Duty Death Benefits	-	-	•	-					
Total F	TE	-	-	-	-					

(2.0) Treasurer - Retirement and Benefits

	GE	NERA	L FUND	
Recommended Base Budget	FY 17-18 \$26,889,281		FY 18-19 \$26,889,281	
Legislative Changes				
Reserve for Salaries and Benefits				
11 National Guard Pension Fund Fund Code: 1414	\$406,080	R	\$406,080	R
Increases the State's contribution to the National Guard Pension Fund (NGPF) to match the actuarially determined contribution. The revised net appropriation to the NGPF is \$8.9 million.				
12 Firefighters' and Rescue Squad Workers' Pension Fund Fund Code: 1415	\$350,000	R	\$700,000	R
Increases the State's contribution to the Firefighters' and Rescue Squad Workers' Pension Fund (FRSWPF) to match the actuarially determined contribution. The revised net appropriation to the FRSWPF is \$18.0 million for FY 2017-18 and \$18.3 million for FY 2018-19.				
Total Legislative Changes	\$756,080	R	\$1,106,080	R
Total Position Changes				
Revised Budget	\$27,645,361		\$27,995,361	

Department of Military and Veterans Affairs Budget Code 13050

	General Fund Budget								
	<u>FY 2017-18</u>	FY 2018-19							
Base Budget	<u> </u>	<u></u>							
Requirements	\$60,846,296	\$60,846,296							
Receipts	\$52,647,271	\$52,647,271							
Net Appropriation	\$8,199,025	\$8,199,025							
Legislative Changes									
Requirements	\$2,103,888	\$173,273							
Receipts	\$0	\$0							
Net Appropriation	\$2,103,888	\$173,273							
Revised Budget									
Requirements	\$62,950,184	\$61,019,569							
Receipts	\$52,647,271	\$52,647,271							
Net Appropriation	\$10,302,913	\$8,372,298							
	Constal Fund FTF								
	General Fund FTE								
Base Budget	90.65	90.65							
Legislative Changes	0.00	0.00							
Revised Budget	90.65	90.65							

Summary of General Fund Appropriations Fiscal Year 2017-18 2017 Legislative Session

Depart	ment of Military and Veterans Affairs										
Budge	t Code 13050		Base Budget			Legislative Changes			Revised Budget		
Fund				Net			Net			Net	
Code	Fund Name	Requirements	Receipts	Appropriation	Requirements	Receipts	Appropriation	Requirements	Receipts	Appropriation	
1100	Administration	1,183,040	-	1,183,040	-	-	-	1,183,040	-	1,183,040	
1200	Veterans' Affairs-Services	13,147,486	6,770,964	6,376,522	-	-	-	13,147,486	6,770,964	6,376,522	
1300	State Veterans' Homes Program	45,876,307	45,876,307	-	-	-	-	45,876,307	45,876,307	-	
1400	Military Presence Stabilization Fund (BRAC)	162,748	-	162,748	2,000,000	-	2,000,000	2,162,748	-	2,162,748	
1500	VA Cemeteries	476,715	-	476,715	-	-	-	476,715	-	476,715	
Undes	ignated Items										
N/A	Positions Eliminations	-	-	-	-	-	-	-	-	-	
N/A	Compensation Increase Reserve				72,183	-	72,183	72,183	-	72,183	
N/A	State Retirement Contribution	-	-	-	13,456	-	13,456	13,456	-	13,456	
N/A	State Health Plan Reserve	-	-	-	18,249	-	18,249	18,249	-	18,249	
Total		60,846,296	52,647,271	8,199,025	2,103,888	-	2,103,888	62,950,184	52,647,271	10,302,913	

Summary of General Fund Appropriations Fiscal Year 2018-19 2017 Legislative Session

Depart	tment of Military and Veterans Affairs									
Budge	et Code 13050		Base Budget		<u>Le</u>	gislative Chang	<u>es</u>	Revised Budget		
Fund Code	Fund Name	Requirements	Receipts	Net Appropriation	Requirements	Receipts	Net Appropriation	Requirements	Receipts	Net Appropriation
1100	Administration	1,183,040	=	1,183,040	-	-	-	1,183,040	-	1,183,040
1200	Veterans' Affairs-Services	13,147,486	6,770,964	6,376,522	-	-	-	13,147,486	6,770,964	6,376,522
1300	State Veterans' Homes Program	45,876,307	45,876,307	-	-	-	-	45,876,307	45,876,307	-
1400	Military Presence Stabilization Fund (BRAC)	162,748	-	162,748	-	-	-	162,748	-	162,748
1500	VA Cemeteries	476,715	-	476,715	-	-	-	476,715	-	476,715
Undes	ignated Items									
N/A	Positions Eliminations	-	-	-	-	-	-	-	-	-
N/A	Compensation Increase Reserve				72,183		72,183	72,183		72,183
N/A	State Retirement Contribution	-	=	-	62,419	-	62,419	62,419	-	62,419
N/A	State Health Plan Reserve	-	-	-	38,671	-	38,671	38,671	-	38,671
Total		\$60,846,296	\$52,647,271	\$8,199,025	\$173,273	\$0	\$173,273	\$61,019,569	\$52,647,271	\$8,372,298

Summary of General Fund Total Requirements FTE Fiscal Year 2017-18 2017 Legislative Session

Department of Military and Veterans Affairs							
Budget Code 13050		<u>Base</u>	<u>Legislative</u>	Legislative Changes			
Fund Code	Fund Name	Total Requirements	Net Appropriation	Receipts	Total Requirements		
1100	Administration	11.00	-	-	11.00		
1200	Veterans' Affairs-Services	59.90	-	-	59.90		
1300	State Veterans' Homes Program	8.75	-	-	8.75		
1400	Military Presence Stabilization Fund (BRAC)	3.00	-	-	3.00		
1500	VA Cemeteries	8.00	-	-	8.00		
Total F	TE	90.65	-	-	90.65		

Summary of General Fund Total Requirements FTE Fiscal Year 2018-19 2017 Legislative Session

Department of Military and Veterans Affairs							
Budget Code 13050		<u>Base</u>	<u>Legislative</u>	Legislative Changes			
Fund Code	Fund Name	Total Requirements	Net Appropriation	Receipts	Total Requirements		
1100	Administration	11.00	-	-	11.00		
1200	Veterans' Affairs-Services	59.90	-	-	59.90		
1300	State Veterans' Homes Program	8.75	-	-	8.75		
1400	Military Presence Stabilization Fund (BRAC)	3.00	-	-	3.00		
1500	VA Cemeteries	8.00	-	-	8.00		
Total F	TE	90.65	-	-	90.65		

(3.0) Department of Military and Veterans Affairs

GENERAL FUND FY 17-18 FY 18-19 **Recommended Base Budget** \$8,199,025 \$8,199,025 **Legislative Changes** Reserve for Salaries and Benefits 13 Compensation Increase Reserve \$72,183 \$72,183 R Fund Code: N/A Provides funding for a salary increase equal to the greater of 1.5% of an employee's base salary or \$750. Total revised net appropriations for State and local employee salaries are \$12 billion in FY 2017-18 and \$12.2 billion in FY 2018-19. 14 State Retirement Contributions \$13.456 \$62,419 Fund Code: N/A Increases the State's contribution for members of the Teachers' and State Employees' Retirement System (TSERS) to fund the actuarially determined contribution and increased retiree medical premiums supported by the General Fund for the 2017-19 fiscal biennium. The revised net General Fund appropriation for TSERS statewide is \$1.7 billion in FY 2017-18 and \$1.8 billion in FY 2018-19. an increase of \$33.5 million for FY 2017-18 and \$169.6 million for FY 2018-19. 15 State Health Plan \$18.249 \$38.671 Fund Code: N/A Provides additional funding to continue health benefit coverage for enrolled active employees supported by the General Fund for the 2017-19 fiscal biennium. The revised net General Fund appropriation for enrolled active employees statewide is \$1.5 billion in FY 2017-18 and FY 2018-19, an increase of \$52.2 million for FY 2017-18 and \$110.7 million for FY 2018-19. Military Presence Stabilization Fund 16 Military Presence Stabilization Fund NR Fund Code: 1400 \$2,000,000 Provides additional funds to assist communities in investment efforts to sustain and maintain North Carolina's military programs

million in FY 2017-18 only.

and activities. The revised net appropriation for this fund is \$2.0

Senate Appropriations Committee on General Government/Information Technology

	FY 17-18	FY 18-19
Total Legislative Changes	\$103,888 R \$2,000,000 NR	\$173,273 R
Total Position Changes		
Revised Budget	\$10,302,913	\$8,372,298

Department of Insurance Budget Code 13900

	General Fund Budget	
	EV 2047 40	EV 2046 42
	<u>FY 2017-18</u>	<u>FY 2018-19</u>
Base Budget		
Requirements	\$50,457,372	\$50,459,537
Receipts	\$10,666,688	\$10,666,688
Net Appropriation	\$39,790,684	\$39,792,849
Legislative Changes		
Requirements	\$887,111	\$1,283,434
Receipts	\$158,000	\$158,000
Net Appropriation	\$729,111	\$1,125,434
Revised Budget		
Requirements	\$51,344,483	\$51,742,971
Receipts	\$10,824,688	\$10,824,688
Net Appropriation	\$40,519,795	\$40,918,283
	General Fund FTE	
Base Budget	420.18	420.18
Legislative Changes	(1.00)	(1.00)
Revised Budget	419.18	419.18

Summary of General Fund Appropriations Fiscal Year 2017-18 2017 Legislative Session

Depar	tment of Insurance									
Budge	et Code 13900	Base Budget			Legislative Changes			Revised Budget		
Fund				Net			Net			Net
Code	Fund Name	Requirements	Receipts	Appropriation	Requirements	Receipts	Appropriation	Requirements	Receipts	Appropriation
1100	Administration	7,704,434	121,726	7,582,708	480,959	ı	480,959	8,185,393	121,726	8,063,667
1200	Company Services Group	10,567,762	27,676	10,540,086	-	-	-	10,567,762	27,676	10,540,086
1400	Producers, Fraud and Products Group	9,433,728	3,198,158	6,235,570	139,022	Ī	139,022	9,572,750	3,198,158	6,374,592
1500	Office of State Fire Marshal	15,731,158	4,613,505	11,117,653	158,000	158,000	-	15,889,158	4,771,505	11,117,653
1600	Consumer Assistance Group	6,392,063	2,705,623	3,686,440	-	-	-	6,392,063	2,705,623	3,686,440
1900	Reserves and Transfers	628,227	-	628,227	-	1	-	628,227	-	628,227
-										
Undes	ignated Items									
N/A	Position Eliminations	-	-	-	(176,866)	-	(176,866)	(176,866)	-	(176,866)
N/A	Travel Reduction	-	-	-	(350,000)	ı	(350,000)	(350,000)	-	(350,000)
N/A	Compensation Increase Reserve	-	-	-	473,629	-	473,629	473,629	-	473,629
N/A	State Retirement Contribution				85,175	-	85,175	85,175	-	85,175
N/A	State Health Plan Reserve	-	-	-	77,192	-	77,192	77,192	-	77,192
Total		50,457,372	10,666,688	39,790,684	887,111	158,000	729,111	51,344,483	10,824,688	40,519,795

Summary of General Fund Appropriations Fiscal Year 2018-19 2017 Legislative Session

Depart	ment of Insurance									
Budget Code 13900			Base Budget		Legislative Changes			Revised Budget		
Fund				Net			Net			Net
Code	Fund Name	Requirements	Receipts	Appropriation	Requirements	Receipts	Appropriation	Requirements	Receipts	Appropriation
1100	Administration	7,706,599	121,726	7,584,873	480,959	-	480,959	8,187,558	121,726	8,065,832
1200	Company Services Group	10,567,762	27,676	10,540,086	-	-	-	10,567,762	27,676	10,540,086
1400	Producers, Fraud and Products Group	9,433,728	3,198,158	6,235,570	139,022	-	139,022	9,572,750	3,198,158	6,374,592
1500	Office of State Fire Marshal	15,731,158	4,613,505	11,117,653	158,000	158,000	-	15,889,158	4,771,505	11,117,653
1600	Consumer Assistance Group	6,392,063	2,705,623	3,686,440	-	-	-	6,392,063	2,705,623	3,686,440
1900	Reserves and Transfers	628,227	-	628,227	_	1	1	628,227	-	628,227
Undes	ignated Items									
N/A	Position Eliminations	-	-	-	(176,866)	-	(176,866)	(176,866)	-	(176,866)
N/A	Travel Reduction	-	-	-	(350,000)	-	(350,000)	(350,000)	-	(350,000)
N/A	Compensation Increase Reserve			_	473,629	-	473,629	473,629	-	473,629
N/A	State Retirement Contribution	-	=	-	395,117	-	395,117	395,117	-	395,117
N/A	State Health Plan Reserve	-	-	-	163,573	-	163,573	163,573	-	163,573
Total		50,459,537	\$10,666,688	\$39,792,849	\$1,283,434	\$158,000	\$1,125,434	\$51,742,971	\$10,824,688	\$40,918,283

Summary of General Fund Total Requirements FTE Fiscal Year 2017-18 2017 Legislative Session

•	ment of Insurance t Code 13900	Base	l enislative	e Changes	Revised
Fund	Fund Name	Total Requirements	Net Appropriation	Total Requirements	
1100	Administration	64.74	-	-	64.74
1200	Company Services Group	100.08	-	-	100.08
1400	Producers, Fraud and Products Group	95.00	2.00	-	97.00
1500	Office of State Fire Marshal	96.36	-	-	96.36
1600	Consumer Assistance Group	64.00	-	-	64.00
1900	Reserves and Transfers	-	-	-	-
N/A	Position Eliminations	-	(3.00)	_	(3.00)
Total FTE		420.18	(1.00)	-	419.18

Summary of General Fund Total Requirements FTE Fiscal Year 2018-19 2017 Legislative Session

•	ment of Insurance t Code 13900	Base	l enislative	e Changes	Revised
Fund	Fund Name	Total Requirements	Net Appropriation	Total Requirements	
1100	Administration	64.74	-	-	64.74
1200	Company Services Group	100.08	-	-	100.08
1400	Producers, Fraud and Products Group	95.00	2.00	-	97.00
1500	Office of State Fire Marshal	96.36	-	-	96.36
1600	Consumer Assistance Group	64.00	-	-	64.00
1900	Reserves and Transfers	-	-	-	-
N/A	Position Eliminations	-	(3.00)	_	(3.00)
Total FTE		420.18	(1.00)	-	419.18

(4.0) Insurance

(NERAL	_ FUND		
Rec	commended Base Budget		17-18 90,684	r	FY 1 \$39,79		[
	Legislative Changes						
Re	serve for Salaries and Benefits						
17	Compensation Increase Reserve Fund Code: N/A	\$47	3,629	R	\$47	3,629	R
	Provides funding for a salary increase equal to the greater of 1.5% of an employee's base salary or \$750. Total revised net appropriations for State and local employee salaries are \$12 billion in FY 2017-18 and \$12.2 billion in FY 2018-19.						
18	State Retirement Contributions Fund Code: N/A	\$8	5,175	R	\$39	5,117	R
	Increases the State's contribution for members of the Teachers' and State Employees' Retirement System (TSERS) to fund the actuarially determined contribution and increased retiree medical premiums supported by the General Fund for the 2017-19 fiscal biennium. The revised net General Fund appropriation for TSERS statewide is \$1.7 billion in FY 2017-18 and \$1.8 billion in FY 2018-19, an increase of \$33.5 million for FY 2017-18 and \$169.6 million for FY 2018-19.						
19	State Health Plan Fund Code: N/A	\$7	7,192	R	\$16	3,573	R
	Provides additional funding to continue health benefit coverage for enrolled active employees supported by the General Fund for the 2017-19 fiscal biennium. The revised net General Fund appropriation for enrolled active employees statewide is \$1.5 billion in FY 2017-18 and FY 2018-19, an increase of \$52.2 million for FY 2017-18 and \$110.7 million for FY 2018-19.						
Adn	ninistration						
20	Lease Increase Fund Code: 1110	\$48	0,959	R	\$48	0,959	R
	Provides additional funds for the lease increase for the Albemarle Building. The revised net appropriation for lease of the Albemarle Building is \$2.1 million in each year of the biennium.						

Senate Appropriations Committee on General Government/Information Technology

		FY 17-18		FY 18-19	
Dep	artment-wide	•			
21	Vacant Position Eliminations Fund Code:	(\$176,866)	R	(\$176,866)	R
	Eliminates the following 3 vacant positions which have been vacant for longer than 200 days:	-3.00		-3.00	
	60013316 Executive Assistant I 60013603 Insurance Regulatory Analyst 60013340 Office Assistant IV				
	The revised net appropriation for the Department of Insurance, after all changes in this section, is \$41 million in each year of the biennium.				
22	Travel Fund Code: N/A	(\$350,000)	R	(\$350,000)	R
	Reduces the amount of funds available for employee travel. This reduction is based upon actual expenditures over the past 3 years. The revised net appropriation available for employee travel is \$1.2 million in each year of the biennium.				
Offic	ce of State Fire Marshal				
23	Aid to Fire Departments Fund Code: 1500				
	Continues the receipt funding for fire protection for the Department of Transportation's buildings across the State. These funds are allocated to local fire departments for fire protection of State government buildings. This continues the transfer of \$158,000 from the Department of Transportation to the Office of the State Fire Marshal. The revised net appropriation for the Fire Protection Program is \$5.3 million in each year of the biennium.				
Prod	ducers, Fraud and Products Division				
24	Fraud Investigator Positions Fund Code: 1400	\$139,022	R	\$139,022	R
	Provides additional funding for 2 sworn officers to investigate insurance fraudulent activities. The revised net appropriation to this fund is \$6.4 million in each year of the biennium.	2.00		2.00	

(4.0) Insurance

fund is \$6.4 million in each year of the biennium.

Senate Appropriations Committee on General Government/Information Technology

	FY 17-18	FY 18-19
Total Legislative Changes	\$729,111 R	\$1,125,434 R
Total Position Changes	-1.00	-1.00
Revised Budget	\$40,519,795	\$40,918,283

(4.0) Insurance

State Board of Elections Budget Code 18025

G	eneral Fund Budget	
	FY 2017-18	FY 2018-19
Base Budget		
Requirements	\$6,723,306	\$6,723,306
Receipts	\$102,000	\$102,000
Net Appropriation	\$6,621,306	\$6,621,306
Legislative Changes		
Requirements	(\$21,236)	\$41,095
Receipts	\$0	\$0
Net Appropriation	(\$21,236)	\$41,095
Revised Budget		
Requirements	\$6,702,070	\$6,764,401
Receipts	\$102,000	\$102,000
Net Appropriation	\$6,600,070	\$6,662,401
	General Fund FTE	
Base Budget	61.00	61.00
Legislative Changes	(3.00)	(3.00)
Revised Budget	58.00	58.00

State E	Board of Elections									
Budge	et Code 18025		Base Budget			<u>Legislative Changes</u>			Revised Budget	
Fund Code	Fund Name	Requirements	Receipts	Net Appropriation	Requirements	Receipts	Net Appropriation	Requirements	Receipts	Net Appropriation
1100	Administration	999,270	102,000	897,270	-		-	999,270	102,000	897,270
1200	Campaign Reporting	1,428,680	=	1,428,680	-	-	-	1,428,680	-	1,428,680
1201	Ethics and Campaign Reform	96,945	-	96,945	-	-	-	96,945	-	96,945
1300	Voter Registration and Voting Systems	3,178,699	-	3,178,699	70,000	-	70,000	3,248,699	-	3,248,699
1400	Voter Information Verification Act (VIVA	1,019,712	-	1,019,712	-	-	-	1,019,712	-	1,019,712
Undes	l ignated Items									
N/A	Position Eliminations	-	-	-	(187,384)	-	(187,384)	(187,384)	-	(187,384)
N/A	Compensation Increase Reserve				69,857	-	69,857	69,857	-	69,857
N/A	State Retirement Contribution	-	=	-	13,061	-	13,061	13,061	-	13,061
N/A	State Health Plan Reserve	-	-	-	13,230	-	13,230	13,230	-	13,230
Total		6,723,306	102,000	6,621,306	(21,236)	-	(21,236)	6,702,070	102,000	6,600,070

State E	Board of Elections									
Budge	t Code 18025		Base Budget		Legislative Changes				Revised Budget	
Fund				Net			Net	_		Net
Code	Fund Name	Requirements	Receipts	Appropriation	Requirements	Receipts	Appropriation	Requirements	Receipts	Appropriation
1100	Administration	999,270	102,000	897,270	-	-	-	999,270	102,000	897,270
1200	Campaign Reporting	1,428,680	-	1,428,680	-	-	-	1,428,680	-	1,428,680
1201	Ethics and Campaign Reform	96,945	-	96,945	-	-	-	96,945	-	96,945
1300	Voter Registration and Voting Systems	3,178,699	-	3,178,699	70,000	-	70,000	3,248,699	-	3,248,699
1400	Voter Information Verification Act (VIVA	1,019,712	-	1,019,712	-	-	-	1,019,712	-	1,019,712
Undes	ignated Items									
N/A	Position Eliminations	-	-	-	(187,384)	-	(187,384)	(187,384)	-	(187,384)
N/A	Compensation Increase Reserve				69,857	-	69,857	69,857	-	69,857
N/A	State Retirement Contribution	-	=	-	60,587	-	60,587	60,587	-	60,587
N/A	State Health Plan Reserve	-	-	-	28,035	-	28,035	28,035	-	28,035
Total		\$6,723,306	\$102,000	\$6,621,306	\$41,095	\$0	\$41,095	\$6,764,401	\$102,000	\$6,662,401

Summary of General Fund Total Requirements FTE Fiscal Year 2017-18 2017 Legislative Session

Budget	Code 18025	<u>Base</u>	<u>Legislative</u>	Legislative Changes			
Fund Code	Fund Name	Total Requirements	Net Appropriation	Receipts	Total Requirements		
1100	Administration	7.00	-	-	7.00		
1200	Campaign Reporting	18.00	-	-	18.00		
1201	Ethics and Campaign Reform	-	-	-	-		
1300	Voter Registration and Voting Systems	29.00	-	-	29.00		
1400	Voter Information Verification Act (VIVA	7.00	-	-	7.00		
N/A	Position Eliminations	-	(3.00)	-	(3.00)		
Total F	TE	61.00	(3.00)	-	58.00		

Summary of General Fund Total Requirements FTE Fiscal Year 2018-19 2017 Legislative Session

Budge	t Code 18025	<u>Base</u>	<u>Legislative</u>	<u>Legislative Changes</u>			
Fund Code Fund Name		Total Requirements	Net Appropriation	Receipts	Total Requirements		
1100	Administration	7.00	-	-	7.00		
1200	Campaign Reporting	18.00	-	-	18.00		
1201	Ethics and Campaign Reform	-	-	-	-		
1300	Voter Registration and Voting Systems	29.00	-	-	29.00		
1400	Voter Information Verification Act (VIVA	7.00	-	-	7.00		
N/A	Position Eliminations	-	(3.00)	-	(3.00)		
Total F	TE	61.00	(3.00)	-	58.00		

(5.0) State Board of Elections

GEI	NERA	L FUND	
FY 17-18 \$6,621,306	1	FY 18-19 \$6,621,306	
\$69,857	R	\$69,857	R
\$13,061	R	\$60,587	R
\$13,230	R	\$28,035	R
	FY 17-18 \$6,621,306 \$69,857 \$13,061	FY 17-18 \$6,621,306 \$69,857 R \$13,061 R	\$6,621,306 \$69,857 R \$69,857 \$13,061 R \$60,587

Senate Appropriations Committee on General Government/Information Technology

	FY 17-18		FY 18-19	
Department-wide				
28 Vacant Positions Fund Code: N/A	(\$187,384)	R	(\$187,384)	R
Eliminates 3 FTE's that have been vacant over 540 days. The following positions will be eliminated:	-3.00		-3.00	
60088226 Technology Support Analyst 60088214 Administrative Assistant II 60088238 Business and Technology Applications Technician				
The revised net appropriation for State Board of Elections, after all changes in this section, is \$6.6 million in each year of the biennium.				
Voter Registration and Voting Systems				
29 Business Applications Analyst Fund Code: 1300	\$70,000	R	\$70,000	R
Converts a current time-limited position to a permanent FTE position. This Business Applications Analyst is responsible for supporting the voting application systems. The revised net appropriation for this fund is \$3.2 million in each year of the biennium.				
Total Legislative Changes	(\$21,236)	R	\$41,095	R
Total Position Changes	-3.00		-3.00	
Revised Budget	\$6,600,070		\$6,662,401	

North Carolina General Assembly Budget Code 11000

	General Fund Budget	General Fund Budget							
	FY 2017-18	FY 2018-19							
Base Budget									
Requirements	\$64,562,017	\$64,562,017							
Receipts	\$1,086,000	\$1,086,000							
Net Appropriation	\$63,476,017	\$63,476,017							
Legislative Changes									
Requirements	\$1,650,256	\$2,055,362							
Receipts	\$0	\$0							
Net Appropriation	\$1,650,256	\$2,055,362							
Revised Budget									
Requirements	\$66,212,273	\$66,617,379							
Receipts	\$1,086,000	\$1,086,000							
Net Appropriation	\$65,126,273	\$65,531,379							
	General Fund FTE								
Base Budget	480.95	480.95							
Legislative Changes	0.00	0.00							
Revised Budget	480.95	480.95							

North	Carolina General Assembly									
	et Code 11000		Base Budget		14	egislative Chang	ies		Revised Budget	
			<u> </u>			Jegiolativo Griang			toricoa Baagot	
Fund				Net			Net			Net
Code	Fund Name	Requirements	Receipts	Appropriation	Requirements	Receipts	Appropriation	Requirements	Receipts	Appropriation
1110	Senate	11,933,053	-	11,933,053	-	-	-	11,933,053	-	11,933,053
1120	House of Representatives	16,058,982		16,058,982	-	-	-	16,058,982	-	16,058,982
1211	Administrative Division	9,002,398	6,000	8,996,398	-	-	-	9,002,398	6,000	8,996,398
1212	Bill Drafting Division	3,294,723	-	3,294,723	-	-	-	3,294,723	-	3,294,723
1213	Legislative Analysis Division	5,480,321		5,480,321	-	-	-	5,480,321	-	5,480,321
1214	Fiscal Research Division	5,017,723	-	5,017,723	-	-	-	5,017,723	-	5,017,723
1215	Building Maintenance	3,024,933		3,024,933	-	-	-	3,024,933	-	3,024,933
1216	Food Service	1,511,910	750,000	761,910	-	-	-	1,511,910	750,000	761,910
1217	Information Systems	7,246,368	330,000	6,916,368	-	-	-	7,246,368	330,000	6,916,368
1219	Program Evaluation Division	1,710,660		1,710,660	150,000	-	150,000	1,860,660	-	1,860,660
1220	Legislative - Research	-	-	-	-	-	-	-	-	-
1900	Committees and Other Reserves	280,946	-	280,946	150,000	-	150,000	430,946	-	430,946
Undes	ignated Items									
N/A	Compensation Increase Reserve	-	-	-	1,005,601	-	1,005,601	1,005,601	-	1,005,601
N/A	State Retirement Contribution	-	-	-	128,425	-	128,425	128,425	-	128,425
N/A	Legislative Retirement Contribution				10,860	-	10,860	10,860	-	10,860
N/A	State Health Plan Reserve				205,370	-	205,370	205,370	-	205,370
Total		64,562,017	1,086,000	63,476,017	1,650,256	-	1,650,256	66,212,273	1,086,000	65,126,273

(6.0) General Assembly

North	Carolina General Assembly									
Budge	et Code 11000		Base Budget		<u>Le</u>	gislative Chang	es		Revised Budget	
Fund				Net			Net			Net
Code	Fund Name	Requirements	Receipts	Appropriation	Requirements	Receipts	Appropriation	Requirements	Receipts	Appropriation
1110	Senate	11,933,053	=	11,933,053	-	-	-	11,933,053	-	11,933,053
1120	House of Representatives	16,058,982	-	16,058,982	-	-	-	16,058,982	-	16,058,982
1211	Administrative Division	9,002,398	6,000	8,996,398	-	-	-	9,002,398	6,000	8,996,398
1212	Bill Drafting Division	3,294,723	-	3,294,723	-	-	-	3,294,723	-	3,294,723
1213	Legislative Analysis Division	5,480,321	-	5,480,321	-	-	-	5,480,321	-	5,480,321
1214	Fiscal Research Division	5,017,723	-	5,017,723	-	=	-	5,017,723	-	5,017,723
1215	Building Maintenance	3,024,933	-	3,024,933	-	-	-	3,024,933	-	3,024,933
1216	Food Service	1,511,910	750,000	761,910	-	-	-	1,511,910	750,000	761,910
1217	Information Systems	7,246,368	330,000	6,916,368	-	=	-	7,246,368	330,000	6,916,368
1219	Program Evaluation Division	1,710,660	-	1,710,660	-	-	-	1,710,660	-	1,710,660
1220	Legislative - Research	-	-	1	-	-	-	-	-	-
1900	Committees and Other Reserves	280,946	-	280,946	-	-	-	280,946	-	280,946
Undes	ignated Items									
N/A	Compensation Increase Reserve	-	-	-	1,005,601	-	1,005,601	1,005,601	-	1,005,601
N/A	State Retirement Contribution				595,749	-	595,749	595,749	-	595,749
N/A	Legislative Retirement Contribution			_	18,824	-	18,824	18,824	-	18,824
N/A	State Health Plan Reserve	-	-	-	435,188	-	435,188	435,188	-	435,188
Total		\$64,562,017	\$1,086,000	\$63,476,017	\$2,055,362	\$0	\$2,055,362	\$66,617,379	\$1,086,000	\$65,531,379

(6.0) General Assembly

Budge	t Code 11000	Base	<u>Legislative</u>	Changes	Revised	
Fund Code	Fund Name	Total Requirements	Net Appropriation	Receipts	Total Requirements	
1110	Senate	78.00	-	-	78.00	
1120	House of Representatives	154.10	-	-	154.10	
1211	Administrative Division	41.60	-	-	41.60	
1212	Bill Drafting Division	22.00	-	-	22.00	
1213	Legislative Analysis Division	48.00	-	-	48.00	
1214	Fiscal Research Division	40.00	-	-	40.00	
1215	Building Maintenance	25.00	-	-	25.00	
1216	Food Service	16.25	-	-	16.25	
1217	Information Systems	42.00	-	-	42.00	
1219	Program Evaluation Division	14.00	-	-	14.00	
1220	Legislative - Research	-	-	-	-	
1900	Committees and Other Reserves	-	-	-	-	
N/A	Position Eliminations	-	-	-	-	
Total F	TE	480.95	-	-	480.95	

Budge	t Code 11000	Base	<u>Legislative</u>	Changes	Revised
Fund Code	Fund Name	Total Requirements	Net Appropriation	Receipts	Total Requirements
1110	Senate	78.00	-	-	78.00
1120	House of Representatives	154.10	-	-	154.10
1211	Administrative Division	41.60	-	-	41.60
1212	Bill Drafting Division	22.00	-	-	22.00
1213	Legislative Analysis Division	48.00	-	-	48.00
1214	Fiscal Research Division	40.00	-	-	40.00
1215	Building Maintenance	25.00	-	-	25.00
1216	Food Service	16.25	-	-	16.25
1217	Information Systems	42.00	-	-	42.00
1219	Program Evaluation Division	14.00	-	-	14.00
1220	Legislative - Research	-	-	-	-
1900	Committees and Other Reserves	-	-	-	-
N/A	Position Eliminations	-	-	-	-
Total FTE		480.95	-	-	480.95

(6.0) General Assembly

	GE	NERAI	L FUND	
Recommended Base Budget	FY 17-18 \$63,476,017		FY 18-19 \$63,476,017	
Legislative Changes				
Reserve for Salaries and Benefits				
30 Compensation Increase Reserve Fund Code: N/A	\$1,005,601	R	\$1,005,601	R
Provides funding for a salary increase equal to the greater of 1.5% of an employee's base salary or \$750. Total revised net appropriations for State and local employee salaries are \$12 billion in FY 2017-18 and \$12.2 billion in FY 2018-19.				
31 State Retirement Contributions Fund Code: N/A	\$128,425	R	\$595,749	R
Increases the State's contribution for members of the Teachers' and State Employees' Retirement System (TSERS) to fund the actuarially determined contribution and increased retiree medical premiums supported by the General Fund for the 2017-19 fiscal biennium. The revised net General Fund appropriation for TSERS statewide is \$1.7 billion in FY 2017-18 and \$1.8 billion in FY 2018-19, an increase of \$33.5 million for FY 2017-18 and \$169.6 million for FY 2018-19.				
32 Legislative Retirement Contributions Fund Code: N/A	\$10,860	R	\$18,824	R
Increases the State's contribution for members of the Legislative Retirement System (LRS) to fund the actuarially determined contribution and increased retiree medical premiums supported by the General Fund for the 2017-19 fiscal biennium. The revised net General Fund appropriation for LRS is \$879,660 in FY 2017-18 and \$888,710 in FY 2018-19.				
33 State Health Plan Fund Code: N/A	\$205,370	R	\$435,188	R
Provides additional funding to continue health benefit coverage for enrolled active employees supported by the General Fund for the 2017-19 fiscal biennium. The revised net General Fund appropriation for enrolled active employees statewide is \$1.5 billion in FY 2017-18 and FY 2018-19, an increase of \$52.2 million for FY 2017-18 and \$110.7 million for FY 2018-19.				

Senate Appropriations Committee on General Government/Information Technology

	FY 17-18		FY 18-19	
Committees and Other Reserves	_			
34 Military Operations Study Fund Code: 1900	\$150,000	NR		
Provides funding for a study of the extent and scope of all military operations in the State in order to create a suite of maps and other relevant data regarding the State's air and water-based military operations. The revised net appropriation for this fund is \$431,000 in FY 2017-18 and \$281,000 in FY 2018-19.				
Program Evaluation Division				
35 Measurability Assessment and Efficiency Study Fund Code: 1219	\$150,000	NR		
Provides funding for the Program Evaluation Division (PED) to contract for a measurability assessment and efficiency study of the Department of Administration. PED is directed to coordinate with the Office of the State Auditor to identify programs for review. The revised net appropriation for this fund is \$1.9 million in FY 2017-18 and \$1.7 million in FY 2018-19.				
Total Legislative Changes	\$1,350,256	R	\$2,055,362	R
Total Logiciative Changes	\$300,000	NR		
Total Position Changes				
Revised Budget	\$65,126,273		\$65,531,379	

Office of the Governor Budget Code 13000

	General Fund Budget								
	FY 2017-18	FY 2018-19							
Base Budget									
Requirements	\$7,005,279	\$7,005,279							
Receipts	\$1,211,165	\$1,211,165							
Net Appropriation	\$5,794,114	\$5,794,114							
Legislative Changes									
Requirements	\$93,265	\$151,138							
Receipts	\$0	\$0							
Net Appropriation	\$93,265	\$151,138							
Revised Budget									
Requirements	\$7,098,544	\$7,156,417							
Receipts	\$1,211,165	\$1,211,165							
Net Appropriation	\$5,887,379	\$5,945,252							
	General Fund FTE								
Base Budget	61.77	61.77							
Legislative Changes	0.00	0.00							
Revised Budget	61.77	61.77							

Office	of the Governor									
Budge	et Code 13000		Base Budget		Legislative Changes				Revised Budget	
Fund				Net			Net			Net
Code	Fund Name	Requirements	Receipts	Appropriation	Requirements	Receipts	Appropriation	Requirements	Receipts	Appropriation
1110	Administration	6,341,860	1,092,868	5,248,992	-	_	-	6,341,860	1,092,868	5,248,992
1631	Raleigh Executive Residence	647,960	111,297	536,663	-	-	-	647,960	111,297	536,663
1632	Western Executive Residence	15,459	7,000	8,459	-	-	-	15,459	7,000	8,459
Undes	ignated Items									
N/A	Compensation Increase Reserve	-	-	-	69,669	-	69,669	69,669	-	69,669
N/A	State Retirement Contribution	-	-	-	12,489	-	12,489	12,489	-	12,489
N/A	State Health Plan Reserve	-	-	-	11,107	-	11,107	11,107	-	11,107
Total		7,005,279	1,211,165	5,794,114	93,265	-	93,265	7,098,544	1,211,165	5,887,379

Office	of the Governor									
Budge	t Code 13000	Base Budget			<u>Legislative Changes</u>				Revised Budget	
Fund				Net			Net			Net
Code	Fund Name	Requirements	Receipts	Appropriation	Requirements	Receipts	Appropriation	Requirements	Receipts	Appropriation
1110	Administration	6,341,860	1,092,868	5,248,992	-	-	-	6,341,860	1,092,868	5,248,992
1631	Raleigh Executive Residence	647,960	111,297	536,663	-	-	-	647,960	111,297	536,663
1632	Western Executive Residence	15,459	7,000	8,459	-	-	-	15,459	7,000	8,459
Undes	ignated Items									
N/A	Compensation Increase Reserve	-	-	-	69,669	-	69,669	69,669	-	69,669
N/A	State Retirement Contribution	-	-	-	57,933	-	57,933	57,933	-	57,933
N/A	State Health Plan Reserve	-	-	-	23,536	-	23,536	23,536	-	23,536
Total		\$7,005,279	\$1,211,165	\$5,794,114	\$151,138	\$0	\$151,138	\$7,156,417	\$1,211,165	\$5,945,252

Summary of General Fund Total Requirements FTE Fiscal Year 2017-18 2017 Legislative Session

Office	Office of the Governor									
Budge	Budget Code 13000		<u>Legislativ</u>	Revised						
Fund Code	Fund Name	Total Requirements		Receipts	Total Requirements					
1110	Administration	58.77	-	-	58.77					
1631	Raleigh Executive Residence	3.00	-	-	3.00					
1632	Western Executive Residence	-	ı	-	-					
Total F	Total FTE		-	-	61.77					

Summary of General Fund Total Requirements FTE Fiscal Year 2018-19 2017 Legislative Session

Office	Office of the Governor									
Budget Code 13000		Base	<u>Legislativ</u>	Revised						
Fund Code	Fund Name	Total Requirements	Net Appropriation	Receipts	Total Requirements					
1110	Administration	58.77	-	-	58.77					
1631	Raleigh Executive Residence	3.00	-	-	3.00					
1632	Western Executive Residence	-	-	-	-					
Total FTE		61.77	-	-	61.77					

(7.0) Governor

(1.10) 301011101	GE	NERAI	FUND	
Recommended Base Budget	FY 17-18 \$5,794,114		FY 18-19 \$5,794,114	
Legislative Changes				
Reserve for Salaries and Benefits				
36 Compensation Increase Reserve Fund Code: N/A	\$69,669	R	\$69,669	R
Provides funding for a salary increase equal to the greater of 1.5% of an employee's base salary or \$750. Total revised net appropriations for State and local employee salaries are \$12 billion in FY 2017-18 and \$12.2 billion in FY 2018-19.				
37 State Retirement Contributions Fund Code: N/A	\$12,489	R	\$57,933	R
Increases the State's contribution for members of the Teachers' and State Employees' Retirement System (TSERS) to fund the actuarially determined contribution and increased retiree medical premiums supported by the General Fund for the 2017-19 fiscal biennium. The revised net General Fund appropriation for TSERS statewide is \$1.7 billion in FY 2017-18 and \$1.8 billion in FY 2018-19, an increase of \$33.5 million for FY 2017-18 and \$169.6 million for FY 2018-19.				
38 State Health Plan Fund Code: N/A	\$11,107	R	\$23,536	R
Provides additional funding to continue health benefit coverage for enrolled active employees supported by the General Fund for the 2017-19 fiscal biennium. The revised net General Fund appropriation for enrolled active employees statewide is \$1.5 billion in FY 2017-18 and FY 2018-19, an increase of \$52.2 million for FY 2017-18 and \$110.7 million for FY 2018-19.				
Total Legislative Changes	\$93,265	R	\$151,138	R
Total Position Changes				
Revised Budget	\$5,887,379		\$5,945,252	

Office of the Governor - Special Budget Code 13001

General Fund Budget								
	FY 2017-18	FY 2018-19						
Base Budget								
Requirements	\$2,001,118	\$2,001,118						
Receipts	\$0	\$0						
Net Appropriation	\$2,001,118	\$2,001,118						
Legislative Changes								
Requirements	\$507	\$507						
Receipts	\$0	\$0						
Net Appropriation	\$507	\$507						
Revised Budget								
Requirements	\$2,001,625	\$2,001,625						
Receipts	\$0	\$0						
Net Appropriation	\$2,001,625	\$2,001,625						
	General Fund FTE							
Base Budget	4.34	4.34						
Legislative Changes	0.00	0.00						
Revised Budget	4.34	4.34						

Office	of the Governor - Special									
Budge	et Code 13001	Base Budget			Legislative Changes			Revised Budget		
Fund				Net			Net			Net
	Fund Name	Requirements	Receipts	Appropriation	Requirements	Receipts	Appropriation	Requirements	Receipts	Appropriation
1A15	Education and Workforce Innovation Program	2,001,118	-	2,001,118	-	-	-	2,001,118	-	2,001,118
1R30	Governor's Special Projects	-	-	-	-	-	-	-	-	-
1R31	Race to the Top - DPA	-	=	-	-	-	-	-	-	-
1R32	Race to the Top - DPI - LEA Transfers	-	-	-	-	-	-	-	-	-
Undes	l ignated Items									
N/A	Compensation Increase Reserve	-	-	-	507	-	507	507	-	507
N/A	State Retirement Contribution	-	-	-	-	-	-	-	-	-
N/A	State Health Plan Reserve	-	-	-	-	-	-	-	-	-
					-	-	-	-	-	-
Total		2,001,118	-	2,001,118	507	-	507	2,001,625	-	2,001,625

(8.0) Governor - Special

Office	of the Governor - Special									
Budge	t Code 13001		Base Budget		<u>Legislative Changes</u>				Revised Budget	
Fund				Net			Net			Net
Code	Fund Name	Requirements	Receipts	Appropriation	Requirements	Receipts	Appropriation	Requirements	Receipts	Appropriation
1A15	Education and Workforce Innovation Program	2,001,118	-	2,001,118	-	-	-	2,001,118	-	2,001,118
1R30	Governor's Special Projects	-	-	-	-	-	-	-	-	-
1R31	Race to the Top - DPA	-	-	-	-	-	-	-	-	-
1R32	Race to the Top - DPI - LEA Transfers	-	-	-	-	-	-	-	-	-
Undes	ignated Items									
N/A	Compensation Increase Reserve	-	-	-	507	-	507	507	-	507
N/A	State Retirement Contribution	-	-	-	-	-	-	-	-	-
N/A	State Health Plan Reserve	-	-	ı	-	-	-	-	-	-
Total		\$2,001,118	\$0	\$2,001,118	\$507	\$0	\$507	\$2,001,625	\$0	\$2,001,625

(8.0) Governor - Special

Summary of General Fund Total Requirements FTE Fiscal Year 2017-18 2017 Legislative Session

Office	of the Governor - Special				
Budge	udget Code 13001		<u>Legislative</u>	e Changes	Revised
Fund Code	Fund Name	Total Requirements	Net Appropriation	Receipts	Total Requirements
1A15	Education and Workforce Innovation Program	0.65	-	-	0.65
1R30	Governor's Special Projects	3.69	-	-	3.69
1R31	Race to the Top - DPA	-	-	-	-
1R32	Race to the Top - DPI - LEA Transfers	-	-	-	-
Total F	TE	4.34	•	-	4.34

Summary of General Fund Total Requirements FTE Fiscal Year 2018-19 2017 Legislative Session

Office	of the Governor - Special				
Budge	udget Code 13001		<u>Legislative</u>	e Changes	Revised
Fund Code	Fund Name	Total Requirements	Net Appropriation	Receipts	Total Requirements
1A15	Education and Workforce Innovation Program	0.65	-	-	0.65
1R30	Governor's Special Projects	3.69	-	-	3.69
1R31	Race to the Top - DPA	-	-	-	-
1R32	Race to the Top - DPI - LEA Transfers	-	-	-	-
Total F	TE	4.34	•	-	4.34

(8.0) Governor - Special Projects

	GE	NERAI	L FUND	
Recommended Base Budget	FY 17-18 \$2,001,118		FY 18-19 \$2,001,118	
Legislative Changes				
Reserve for Salaries and Benefits				
39 Compensation Increase Reserve Fund Code: N/A	\$507	R	\$507	R
Provides funding for a salary increase equal to the greater of 1.5% of an employee's base salary or \$750. Total revised net appropriations for State and local employee salaries are \$12 billion in FY 2017-18 and \$12.2 billion in FY 2018-19.				
Total Legislative Changes	\$507	R	\$507	R
Total Position Changes				
Revised Budget	\$2,001,625		\$2,001,625	

Office of State Budget and Management Budget Code 13005

	General Fund Budget	
	FY 2017-18	FY 2018-19
Base Budget		
Requirements	\$8,078,957	\$8,078,957
Receipts	\$118,487	\$118,487
Net Appropriation	\$7,960,470	\$7,960,470
Legislative Changes		
Requirements	\$49,373	\$124,071
Receipts	\$0	\$0
Net Appropriation	\$49,373	\$124,071
Revised Budget		
Requirements	\$8,128,330	\$8,203,028
Receipts	\$118,487	\$118,487
Net Appropriation	\$8,009,843	\$8,084,541
	General Fund FTE	
Base Budget	58.00	58.00
Legislative Changes	(1.00)	(1.00)
Revised Budget	57.00	57.00

Office	of State Budget and Management									
Budge	et Code 13005		Base Budget		<u>Le</u>	gislative Chang	<u>es</u>		Revised Budget	
Fund	Fund Name	Requirements	Receipts	Net Appropriation	Requirements	Receipts	Net Appropriation	Requirements	Receipts	Net Appropriation
	Office of State Budget and Management	8,078,957	118,487		•		(70,129)	8,008,828	118,487	7,890,341
	NC GEAR	-	-	-	-	-	-	-	-	-
Undes	ignated Items									
N/A	Compensation Increase Reserve	-	-	-	90,685	-	90,685	90,685	-	90,685
N/A	State Retirement Contribution	-	-	1	16,847	-	16,847	16,847	-	16,847
N/A	State Health Plan Reserve	-	-	-	11,970	-	11,970	11,970	-	11,970
Total		8,078,957	118,487	7,960,470	49,373	-	49,373	8,128,330	118,487	8,009,843

Office	of State Budget and Management									
Budge	et Code 13005		Base Budget		<u>Le</u>	egislative Chang	<u>es</u>		Revised Budget	
Fund				Net			Net			Net
	Fund Name	Requirements	Receipts	Appropriation	Requirements	Receipts	Appropriation	Requirements	Receipts	Appropriation
1310	Office of State Budget and Management	8,078,957	118,487	7,960,470	(70,129)	-	(70,129)	8,008,828	118,487	7,890,341
1322	NC GEAR	1	•	•	-	-	-	-	-	-
Undes	signated Items									
N/A	Compensation Increase Reserve	-	-	-	90,685	-	90,685	90,685	-	90,685
N/A	State Retirement Contribution	-	-	-	78,150	-	78,150	78,150	-	78,150
N/A	State Health Plan Reserve	•	-	-	25,365	-	25,365	25,365	-	25,365
Total		8,078,957	118,487	7,960,470	124,071	-	124,071	8,203,028	118,487	8,084,541

Summary of General Fund Total Requirements FTE Fiscal Year 2017-18 2017 Legislative Session

Office	of State Budget and Management				
Budge	t Code 13005	<u>Base</u>	<u>Legislative</u>	e Changes	Revised
Fund Code	Fund Name	Total Requirements	Net Appropriation	Receipts	Total Requirements
1310	Office of State Budget and Management	58.00	(1.00)	-	57.00
1322	NC GEAR	-	-	-	•
Total F	TE	58.00	(1.00)	-	57.00

Summary of General Fund Total Requirements FTE Fiscal Year 2018-19 2017 Legislative Session

Office	of State Budget and Management				
Budge	t Code 13005	<u>Base</u>	<u>Legislative</u>	e Changes	Revised
Fund Code	Fund Name	Total Requirements	Net Appropriation	Receipts	Total Requirements
1310	Office of State Budget and Management	58.00	(1.00)	-	57.00
1322	NC GEAR	-	-	-	-
Total F	TE	58.00	(1.00)	-	57.00

(9.0) State Budget & Management

(0.0) State Badget a Management	GE	NERA	L FUND	
Recommended Base Budget	FY 17-18 \$7,960,470		FY 18-19 \$7,960,470	
Legislative Changes				
Reserve for Salaries and Benefits				
40 Compensation Increase Reserve Fund Code: N/A	\$90,685	R	\$90,685	R
Provides funding for a salary increase equal to the greater of 1.5% of an employee's base salary or \$750. Total revised net appropriations for State and local employee salaries are \$12 billion in FY 2017-18 and \$12.2 billion in FY 2018-19.				
41 State Retirement Contributions Fund Code: N/A	\$16,847	R	\$78,150	R
Increases the State's contribution for members of the Teachers' and State Employees' Retirement System (TSERS) to fund the actuarially determined contribution and increased retiree medical premiums supported by the General Fund for the 2017-19 fiscal biennium. The revised net General Fund appropriation for TSERS statewide is \$1.7 billion in FY 2017-18 and \$1.8 billion in FY 2018-19, an increase of \$33.5 million for FY 2017-18 and \$169.6 million for FY 2018-19.				
42 State Health Plan Fund Code: N/A	\$11,970	R	\$25,365	R
Provides additional funding to continue health benefit coverage for enrolled active employees supported by the General Fund for the 2017-19 fiscal biennium. The revised net General Fund appropriation for enrolled active employees statewide is \$1.5 billion in FY 2017-18 and FY 2018-19, an increase of \$52.2 million for FY 2017-18 and \$110.7 million for FY 2018-19.				
Department-Wide				
43 Position Elimination Fund Code: 1310	(\$70,129)	R	(\$70,129)	R
Eliminates 1 Technology Support Analyst position (65020653) that has been vacant for over 3 years. The revised net appropriation for the Office of State Budget and Management is \$8.0 million in FY 2017-18 and \$8.1 million in FY 2018-19.	-1.00		-1.00	

Senate Appropriations Committee on General Government/Information Technology

	FY 17-18	FY 18-19
Total Legislative Changes	\$49,373 R	\$124,071 R
Total Position Changes	-1.00	-1.00
Revised Budget	\$8,009,843	\$8,084,541

Dorothea Dix Land Proceeds

Budget Code	: 63008

Beginning Unreserved Fund Balance				′ 2018-19 1,004,291	
Recommended Budget					
Requirements		\$0		\$0	
Receipts	\$4	50,000	\$450,000		
Positions		0.00		0.00	
Legislative Changes					
Requirements:					
Inpatient Behavioral Health Beds	\$0	R	\$0	R	
Transfers funds to the Department of Health and	\$8,000,000	NR	\$0	NR	
Human Service, Budget Code 24460, for the purpose of expanding inpatient capacity in rural areas near counties with limited inpatient capacity relative to their needs through constructing new beds or renovating existing beds to form new inpatient psychiatric units. Of the funds transferred up to \$1.8 million will be used for inpatient beds at the Dix Crisis Intervention Center in Onslow County. Beds converted or constructed with these funds shall be named in honor of Dorothea Dix.	0.00		0.00		
Child Facility-Base Crisis Center	\$0	R	\$0	R	
Transfers funds to the Department of Health and	\$2,000,000	NR	\$0	NR	
million will be used for inpatient beds at the Dix Crisis Intervention Center in Onslow County. Beds converted or constructed with these funds shall be named in honor of Dorothea Dix. Child Facility-Base Crisis Center	0.00		0.00		
Subtotal Legislative Changes	\$0	R	\$0	R	
	\$10,000,000	NR	\$0	NR	
	0.00		0.00		

Receipts:

Senate Appropriations Committee on General Government and Information Technology

• • •	97	
	FY 2017-18	FY 2018-19
Dorothea Dix Land Proceeds	\$0 R	\$0 R
	\$0 NR	\$0 NR
Subtotal Legislative Changes	\$0 R	\$0 R
	\$0 NR	\$0 NR
Revised Total Requirements	\$10,000,000	\$0
Revised Total Receipts	\$450,000	\$450,000
Change in Fund Balance	(\$9,550,000)	\$450,000
Total Positions	0.00	0.00
Unappropriated Balance Remaining	\$41,004,291	\$41,454,291

OSBM - Special Budget Code 13085

	General Fund Budget								
	FY 2017-18	FY 2018-19							
Base Budget									
Requirements	\$2,000,000	\$2,000,000							
Receipts	\$0	\$0							
Net Appropriation	\$2,000,000	\$2,000,000							
Legislative Changes									
Requirements	\$0	\$0							
Receipts	\$0	\$0							
Net Appropriation	\$0	\$0							
Revised Budget									
Requirements	\$2,000,000	\$2,000,000							
Receipts	\$0	\$0							
Net Appropriation	\$2,000,000	\$2,000,000							
	General Fund FTE								
Base Budget	0.00	0.00							
Legislative Changes	0.00	0.00							
Revised Budget	0.00	0.00							

Summary of General Fund Appropriations Fiscal Year 2017-18 2017 Legislative Session

	1 - Special et Code 13085		Base Budget		14	egislative Chang	100		Revised Budget	
Fund	T	Requirements	Receipts	Net Appropriation	Requirements		Net Appropriation	Requirements	Receipts	Net Appropriation
1022	Special Appropriations	2,000,000	-	2,000,000	-	-	-	2,000,000	-	2,000,000
Undes	signated Items									
Total		2,000,000	=	2,000,000	-	-	-	2,000,000	-	2,000,000

Summary of General Fund Appropriations Fiscal Year 2018-19 2017 Legislative Session

	I - Special et Code 13085		Base Budget		<u>L</u>	egislative Chang	<u>es</u>		Revised Budget	
Fund Code	Fund Name	Requirements	Receipts	Net Appropriation	Requirements	Receipts	Net Appropriation	Requirements	Receipts	Net Appropriation
1022	Special Appropriations	2,000,000	-	2,000,000	-	-	-	2,000,000	-	2,000,000
Undes	signated Items									
Total		2,000,000	-	2,000,000	-	-	-	2,000,000	-	2,000,000

Summary of General Fund Total Requirements FTE Fiscal Year 2017-18 2017 Legislative Session

OSBM	- Special				
Budget Code 13085		Base	<u>Legislativ</u>	Revised	
Fund Code	Fund Name	Total Requirements	Net Appropriation	Receipts	Total Requirements
1022	Special Appropriations	-	-	-	-
Total F	TE	-	•		

Summary of General Fund Total Requirements FTE Fiscal Year 2018-19 2017 Legislative Session

OSBM	- Special				
Budget Code 13085		<u>Base</u>	<u>Legislativ</u>	Revised	
Fund Code	Fund Name	Total Requirements	Net Appropriation	Receipts	Total Requirements
1022	Special Appropriations	-	-	-	-
Total F	TE	-	•	•	

(10.0) State Budget and Management - Special

(1010) Ctate Lauget and management openial	GENER	AL FUND
Recommended Base Budget	FY 17-18 \$2,000,000	FY 18-19 \$2,000,000
Legislative Changes		
44 No Legislative Changes Fund Code:		
Total Legislative Changes		
Total Position Changes		
Revised Budget	\$2,000,000	\$2,000,000

Department of Revenue Budget Code 14700

	General Fund Budget	
	FY 2017-18	FY 2018-19
Base Budget		
Requirements	\$138,664,960	\$138,664,960
Receipts	\$55,458,890	\$55,458,890
Net Appropriation	\$83,206,070	\$83,206,070
Legislative Changes		
Requirements	\$1,427,549	\$2,265,908
Receipts	\$0	\$0
Net Appropriation	\$1,427,549	\$2,265,908
Revised Budget		
Requirements	\$140,092,509	\$140,930,868
Receipts	\$55,458,890	\$55,458,890
Net Appropriation	\$84,633,619	\$85,471,978
	General Fund FTE	
Base Budget	1,470.91	1,470.91
Legislative Changes	(4.00)	(4.00)
Revised Budget	1,466.91	1,466.91

Summary of General Fund Appropriations Fiscal Year 2017-18 2017 Legislative Session

Depart	tment of Revenue									
	et Code 14700		Base Budget		Lec	gislative Chang	ies		Revised Budget	
Fund	Fund Name	Requirements	Receipts	Net Appropriation	Requirements	Receipts	Net Appropriation	Requirements	Receipts	Net Appropriation
	Administration	3.348.313	-	3.348.313		-		3.348.313	-	3.348.313
	Enterprise Project Management Office	780,128		780,128	_		_	780,128		780,128
	Human Resources	1.775.598	_	1.775.598	_	_	_	1.775.598	_	1.775.598
1605	Information Technology	16,876,783	413,232	16,463,551	-	_	_	16,876,783	413,232	16,463,551
	Revenue Research	447.299	-	447,299	-	_	_	447.299	-	447,299
	Criminal Investigations	887.087	-	887.087	_	_	_	887.087	_	887.087
1624	Income tax division	2,306,019	-	2,306,019	-	-	_	2,306,019	-	2,306,019
1625	Excise Tax Division	207,200	-	207,200	-	_	-	207.200	-	207,200
1627	Sales and Use Taxes	1,442,510	-	1,442,510	-	-	-	1,442,510	-	1,442,510
	Local Government Division	5,156,563	5,156,563	-	-	-	-	5,156,563	5,156,563	-
1643	Taxpayer Assistance	9,410,439	304.125	9.106.314	-	-	-	9,410,439	304.125	9.106.314
1660	Collection	230,832	-	230,832	-	-	-	230,832	-	230,832
1661	Project Collect Tax	27,588,723	27,588,723	-	-	-	-	27,588,723	27,588,723	-
1662	Taxpayer Call Center	10,353,222	10,353,222	1	-	-	-	10,353,222	10,353,222	-
1663	Examination	25,755,979	-	25,755,979	-	-	_	25,755,979	_	25,755,979
1670	Unauthorized Substance Tax	1,630,339	-	1,630,339	-	-	-	1,630,339	-	1,630,339
1681	Business Operations	7,616,874	458,373	7,158,501	-	-	-	7,616,874	458,373	7,158,501
1683	Financial Services	872,912	-	872,912	-	-	-	872,912	-	872,912
1685	Documents and Payments Processing	12,015,215	1,221,727	10,793,488	(189,708)	-	(189,708)	11,825,507	1,221,727	10,603,780
1700	Motor Fuels	5,090,340	5,090,340	-	-	-	-	5,090,340	5,090,340	-
	International Registration	233,055	233,055	-	-	-	-	233,055	233,055	-
1710	Fuel Tax Compliance	1,616,169	1,616,169	-	-	-	-	1,616,169	1,616,169	-
1711	Federal Grant - Joint Operations Center	590,791	590,791	-	-	-	-	590,791	590,791	-
1800	White Goods - Disposal Tax	425,000	425,000	-	-	-	-	425,000	425,000	-
1820	Scrap Tire Disposal Tax	425,000	425,000	•	-	-	-	425,000	425,000	-
1830	Public Transit Tax	732,570	732,570	-	-	-	-	732,570	732,570	-
	Dry Cleaning Solvent Tax	125,000	125,000	ı	-	-	-	125,000	125,000	-
1870	Solid Waste Disposal Tax	225,000	225,000	•	-	-	-	225,000	225,000	-
1880	911 - Service Charge	500,000	500,000		-	-	-	500,000	500,000	-
1900	Reserves and Transfers	-	-	ı	-	-	-	-	-	-
	gnated Items									
	Compensation Increase Reserve	-	=	-	1,261,929	-	1,261,929	1,261,929	-	1,261,929
	State Retirement Contribution	-	=	-	174,904	-	174,904	174,904	-	174,904
N/A	State Health Plan Reserve	-	<u>-</u>	-	180,424	-	180,424	180,424	-	180,424
Total		138,664,960	55,458,890	83,206,070	1,427,549	-	1,427,549	140,092,509	55,458,890	84,633,619

Summary of General Fund Appropriations Fiscal Year 2018-19 2017 Legislative Session

Depa	rtment of Revenue									
Budg	et Code 14700		Base Budget		<u>Le</u>	egislative Chang	<u>ies</u>	Revised Budget		
Fund	· 	Requirements	Receipts	Net Appropriation	Requirements	Receipts	Net Appropriation	Requirements	Receipts	Net Appropriation
1600	Administration	3,348,313	-	3,348,313	-	-	-	3,348,313	-	3,348,313
1601	Enterprise Project Management Office	780,128	-	780,128	-	-	-	780,128	-	780,128
1603	Human Resources	1,775,598	-	1,775,598	-	-	-	1,775,598	-	1,775,598
1605	Information Technology	16,876,783	413,232	16,463,551	-	-	-	16,876,783	413,232	16,463,551
1607	Revenue Research	447,299	-	447,299	-	-	-	447,299	-	447,299
1609	Criminal Investigations	887,087	-	887,087	-	-	-	887,087	-	887,087
1624	Income tax division	2,306,019	-	2,306,019	-	-	-	2,306,019	-	2,306,019
1625	Excise Tax Division	207,200	-	207,200	-	-	-	207,200	-	207,200
1627	Sales and Use Taxes	1,442,510	-	1,442,510	-	-	-	1,442,510	-	1,442,510
1629	Local Government Division	5,156,563	5,156,563	-	-	-	-	5,156,563	5,156,563	-
1643	Taxpayer Assistance	9,410,439	304,125	9,106,314	-	-	-	9,410,439	304,125	9,106,314
1660	Collection	230,832	-	230,832	-	-	-	230,832	-	230,832
1661	Project Collect Tax	27,588,723	27,588,723	-	-	-	-	27,588,723	27,588,723	-
1662	Taxpayer Call Center	10,353,222	10,353,222	-	-	-	-	10,353,222	10,353,222	-
1663	Examination	25,755,979	-	25,755,979	-	-	-	25,755,979	-	25,755,979
1670	Unauthorized Substance Tax	1,630,339	-	1,630,339	-	-	-	1,630,339	-	1,630,339
1681	Business Operations	7,616,874	458,373	7,158,501	-	-	-	7,616,874	458,373	7,158,501
1683	Financial Services	872,912	-	872,912	-	-	-	872,912	-	872,912
1685	Documents and Payments Processing	12,015,215	1,221,727	10,793,488	(189,708)	-	(189,708)	11,825,507	1,221,727	10,603,780
1700	Motor Fuels	5,090,340	5,090,340	-	-	-	-	5,090,340	5,090,340	-
1708	International Registration	233,055	233,055	-	-	-	-	233,055	233,055	-
1710	Fuel Tax Compliance	1,616,169	1,616,169	-	-	-	-	1,616,169	1,616,169	-
1711	Federal Grant - Joint Operations Center	590,791	590,791	-	-	-	-	590,791	590,791	-
1800	White Goods - Disposal Tax	425,000	425,000	-	-	ı	-	425,000	425,000	-
1820	Scrap Tire Disposal Tax	425,000	425,000	-	-	ı	-	425,000	425,000	-
1830	Public Transit Tax	732,570	732,570	-	-	ı	-	732,570	732,570	-
1840	Dry Cleaning Solvent Tax	125,000	125,000	-	-	Ī	-	125,000	125,000	-
1870	Solid Waste Disposal Tax	225,000	225,000	-	-	ı	-	225,000	225,000	-
1880	911 - Service Charge	500,000	500,000	-	-	ı	-	500,000	500,000	-
1900	Reserves and Transfers	-	-	-	-	-	-	-	-	-
Unde	signated Items									
N/A	Compensation Increase Reserve	-	-	-	1,261,929	-	1,261,929	1,261,929	-	1,261,929
N/A	State Retirement Contribution	_	_	-	811,361	-	811,361	811,361	_	811,361
N/A	State Health Plan Reserve	-	-	-	382,326	-	382,326	382,326	-	382,326
Tota		138,664,960	55,458,890	83,206,070	2,265,908	-	2,265,908	140,930,868	55,458,890	85,471,978

Summary of General Fund Total Requirements FTE Fiscal Year 2017-18 2017 Legislative Session

Depart	ment of Revenue				
Budge	t Code 14700	Base	<u>Legislative</u>	Changes	Revised
Fund Code	Fund Name	Total Requirements	Net Appropriation	Receipts	Total Requirements
1600	Administration	24.65	-	-	24.65
1601	Enterprise Project Management Office	8.00	-	-	8.00
1603	Human Resources	22.00	-	_	22.00
1605	Information Technology	100.50	-	-	100.50
1607	Revenue Research	7.00	-	-	7.00
1609	Criminal Investigations	7.31	-	-	7.31
1624	Income tax division	19.94	-	-	19.94
1625	Excise Tax Division	1.84	-	-	1.84
1627	Sales and Use Taxes	13.39	-	-	13.39
1629	Local Government Division	32.00	-	-	32.00
1643	Taxpayer Assistance	139.59	-	-	139.59
1660	Collection	2.00	-	-	2.00
1661	Project Collect Tax	336.85	-	-	336.85
1662	Taxpayer Call Center	137.00	-	-	137.00
1663	Examination	279.03	-	-	279.03
1670	Unauthorized Substance Tax	19.62	-	-	19.62
1681	Business Operations	22.00	-	-	22.00
1683	Financial Services	11.00	-	-	11.00
1685	Documents and Payments Processing	197.83	(4.00)	-	193.83
1700	Motor Fuels	46.06	-	-	46.06
1708	International Registration	2.46	-	-	2.46
1710	Fuel Tax Compliance	13.12	-	-	13.12
1711	Federal Grant - Joint Operations Center	1.72	-	-	1.72
1800	White Goods - Disposal Tax	5.83	-	-	5.83
1820	Scrap Tire Disposal Tax	5.83	-	-	5.83
1830	Public Transit Tax	7.51	-	-	7.51
1840	Dry Cleaning Solvent Tax	-	-	-	-
1870	Solid Waste Disposal Tax	1.00	-	-	1.00
1880	911 - Service Charge	5.83	-	-	5.83
1900	Reserves and Transfers	-	-	-	-
N/A	Position Eliminations	-	-	-	-
Total F	TE	1,470.91	(4.00)	-	1,466.91

Summary of General Fund Total Requirements FTE Fiscal Year 2018-19 2017 Legislative Session

Depart	ment of Revenue				
Budge	t Code 14700	Base	Legislative	Changes	Revised
Fund		Total	Net		Total
Code	Fund Name	Requirements	Appropriation	Receipts	Requirements
1600	Administration	24.65	-	-	24.65
1601	Enterprise Project Management Office	8.00	-	-	8.00
1603	Human Resources	22.00	-	-	22.00
1605	Information Technology	100.50	-	-	100.50
1607	Revenue Research	7.00	-	-	7.00
1609	Criminal Investigations	7.31	-	-	7.31
1624	Income tax division	19.94	-	-	19.94
1625	Excise Tax Division	1.84	-	-	1.84
1627	Sales and Use Taxes	13.39	-	-	13.39
1629	Local Government Division	32.00	-	-	32.00
1643	Taxpayer Assistance	139.59	-	-	139.59
1660	Collection	2.00	-	-	2.00
1661	Project Collect Tax	336.85	-	-	336.85
1662	Taxpayer Call Center	137.00	-	-	137.00
1663	Examination	279.03	-	-	279.03
1670	Unauthorized Substance Tax	19.62	-	-	19.62
1681	Business Operations	22.00	-	-	22.00
1683	Financial Services	11.00	-	-	11.00
1685	Documents and Payments Processing	197.83	(4.00)	-	193.83
1700	Motor Fuels	46.06	-	-	46.06
1708	International Registration	2.46	-	-	2.46
1710	Fuel Tax Compliance	13.12	-	-	13.12
1711	Federal Grant - Joint Operations Center	1.72	-	-	1.72
1800	White Goods - Disposal Tax	5.83	-	-	5.83
1820	Scrap Tire Disposal Tax	5.83	-	-	5.83
1830	Public Transit Tax	7.51	-	-	7.51
1840	Dry Cleaning Solvent Tax	-	-	-	-
1870	Solid Waste Disposal Tax	1.00	-	-	1.00
1880	911 - Service Charge	5.83	-	-	5.83
1900	Reserves and Transfers	-	-	-	-
N/A	Position Eliminations	-	-	-	-
Total F	TE	1,470.91	(4.00)	-	1,466.91

(11.0) Revenue

(11.0) Revenue	GEI	GENERAL FUND					
Recommended Base Budget	FY 17-18 \$83,206,070		FY 18-19 \$83,206,070				
Legislative Changes							
Reserve for Salaries and Benefits							
45 Compensation Increase Reserve Fund Code: N/A	\$1,261,929	R	\$1,261,929	R			
Provides funding for a salary increase equal to the greater of 1.5% of an employee's base salary or \$750. Total revised net appropriations for State and local employee salaries are \$12 billion in FY 2017-18 and \$12.2 billion in FY 2018-19.							
46 State Retirement Contributions Fund Code: N/A	\$174,904	R	\$811,361	R			
Increases the State's contribution for members of the Teachers' and State Employees' Retirement System (TSERS) to fund the actuarially determined contribution and increased retiree medical premiums supported by the General Fund for the 2017-19 fiscal biennium. The revised net General Fund appropriation for TSERS statewide is \$1.7 billion in FY 2017-18 and \$1.8 billion in FY 2018-19, an increase of \$33.5 million for FY 2017-18 and \$169.6 million for FY 2018-19.							
47 State Health Plan Fund Code: N/A	\$180,424	R	\$382,326	R			
Provides additional funding to continue health benefit coverage for enrolled active employees supported by the General Fund for the 2017-19 fiscal biennium. The revised net General Fund appropriation for enrolled active employees statewide is \$1.5 billion in FY 2017-18 and FY 2018-19, an increase of \$52.2 million for FY 2017-18 and \$110.7 million for FY 2018-19.							

(11.0) Revenue Page J 76

Senate Appropriations Committee on General Government/Information Technology

	FY 17-18		FY 18-19	
Documents and Payments Processing				
48 Position Eliminations Fund Code: 1685	(+,,	R	(\$189,708)	R
Eliminates the following 4 positions that have been vacant in excess of 10 months:	-4.00		-4.00	
60082968 Processing Assistant IV 60082578 Processing Assistant IV 60082622 Processing Assistant IV 60082942 Business Systems Analyst The revised net appropriation for this fund code is \$10.6 million in each year of the biennium.				
	\$1,427,549	R	\$2,265,908	R
Total Legislative Changes	. , ,		. , ,	
Total Position Changes	-4.00		-4.00	
Revised Budget	\$84,633,619		\$85,471,978	

Project Collect Tax

Project Collect Tax			Budget Code: 2	24704	
	FY 20	017-18	FY 20	2018-19	
Beginning Unreserved Fund Balance	\$56,9	92,373	\$20,72	3,466	
Recommended Budget					
Requirements	\$37,7	75,826	\$37,77	5,826	
Receipts	\$33,0	60,361	\$33,06	0,361	
Positions		0.00		0.00	
Legislative Changes					
Requirements:					
Operations and Maintenance for Tax Systems	\$0	R	\$0	R	
Provides funds to DOR from the Collections	\$7,153,442	NR	\$0	NR	
Assistance Fee (CAF) to support Portfolio Warehouse, Modernize eFile and tax systems operations and maintenance upgrades. The revised appropriation for all changes is \$69,329,268 in FY 2017-18.	0.00		0.00		
Identity Theft and Tax Fraud Analysis	\$0	R	\$0	R	
Provides funds to DOR from the Collections	\$4,400,000	NR	\$0	NR	
Assistance Fee (CAF) to contract with a vendor to perform tax fraud analysis using the Government Data Analytics Center (GDAC) and to pay for identity theft protection information technology upgrades. The revised appropriation for all changes is \$69,329,268 for FY 2017-18.	0.00		0.00		
Collections Case Management System	\$0	R	\$0	R	
Provides funds to DOR from the Collections	\$20,000,000	NR	\$0	NR	
Assistance Fee (CAF) to implement a new tax collection system. The revised appropriation for all changes is \$69,329,268 for FY 2017-18.	0.00		0.00		
Subtotal Legislative Changes	\$0	R	\$0	R	
	\$31,553,442	NR	\$0	NR	
	0.00		0.00		

Receipts:

	FY 2017-18	FY 2018-19
Operations and Maintenance for Tax Systems	\$0 R	\$0 R
	\$0 NR	\$0 NR
Identity Theft and Tax Fraud Analysis	\$0 R	\$0 R
	\$0 NR	\$0 NR
Collections Case Management	\$0 R	\$0 R
	\$0 NR	\$0 NR

Senate Appropriations Committee on General Government and Information Technology

\$20,	,723,466	\$16,0	08,001
(\$36,268,907) 0.00		0.00	
		(\$4,7	15,465)
\$33,	,060,361	\$33,0	60,361
\$69,329,268		\$37,775,826	
\$0	NR	\$0	NR
\$0	R	\$0	R
\$0	NR	\$0	NR
\$0	R	\$0	R
\$0	NR	\$0	NR
\$0	R	\$0	R
\$0	NR	\$0	NR
\$0	R	\$0	R
	\$0 \$0 \$0 \$0 \$0 \$0 \$33 (\$36	\$0 NR \$0 R \$0 NR \$0 R \$0 NR \$0 R \$0 NR \$0 NR \$69,329,268 \$33,060,361 (\$36,268,907)	\$0 NR \$0 \$0 R \$0 \$0 NR \$0 \$0 NR \$0 \$0 R \$0 \$0 NR \$0 \$69,329,268 \$37,7 \$33,060,361 \$33,0 (\$36,268,907) (\$4,7

(11.0) Revenue Page J 79

ITAS Replacement

	FY 2017-18		FY 20 ⁻	18-19
Beginning Unreserved Fund Balance	\$5,3	46,558		\$0
Recommended Budget				
Requirements	\$2,0	000,000	\$2,00	0,000
Receipts	\$2,0	00,000	\$2,00	•
Positions		0.00		0.00
Legislative Changes				
Requirements:				
Operations and Maintenance for Tax Systems	\$0	R	\$0	R
Provides funds to DOR from Integrated Tax Administration System (ITAS) Replacement to	\$5,346,558	NR	\$0	NR
support Portfolio Warehouse, Modernize eFile and tax systems operations and maintenance upgrades. The revised appropriation for FY 2017-18 is \$5,346,558.	0.00		0.00	
Subtotal Legislative Changes	\$0	R	\$0	R
	\$5,346,558	NR	\$0	NR
	0.00		0.00	
Receipts:				
Operations and Maintenance for Tax Systems	\$0	R	\$0	R
	\$0	NR	\$0	NR
Subtotal Legislative Changes	\$0	R	\$0	R

Budget Code: 24708

\$0 NR

(11.0) Revenue

\$0 NR

Senate Appropriations Committee on General Government and Information Technology

	FY 2017-18	FY 2018-19
Revised Total Requirements	\$7,346,558	\$2,000,000
Revised Total Receipts	\$2,000,000	\$2,000,000
Change in Fund Balance	(\$5,346,558)	\$0
Total Positions	0.00	0.00
Unappropriated Balance Remaining	\$0	\$0

Office of State Controller Budget Code 14160

C	General Fund Budget	
	FY 2017-18	FY 2018-19
Base Budget		
Requirements	\$24,174,328	\$24,174,328
Receipts	\$821,119	\$821,119
Net Appropriation	\$23,353,209	\$23,353,209
Legislative Changes		
Requirements	\$226,649	\$596,257
Receipts	\$0	\$0
Net Appropriation	\$226,649	\$596,257
Revised Budget		
Requirements	\$24,400,977	\$24,770,585
Receipts	\$821,119	\$821,119
Net Appropriation	\$23,579,858	\$23,949,466
	General Fund FTE	
D D. L	400.04	100.01
Base Budget	169.01	169.01
Legislative Changes	0.00	0.00
Revised Budget	169.01	169.01

Summary of General Fund Appropriations Fiscal Year 2017-18 2017 Legislative Session

	of State Controller et Code 14160	Base Budget		Legislative Changes			Revised Budget			
Fund				Net			Net			Net
Code	Fund Name	Requirements	Receipts	Appropriation	Requirements	Receipts	Appropriation	Requirements	Receipts	Appropriation
1000	Office of State Controller	24,174,328	821,119	23,353,209	(66,621)	-	(66,621)	24,107,707	821,119	23,286,588
Undes	signated Items									
N/A	Compensation Increase Reserve	-	-	-	218,837	-	218,837	218,837	-	218,837
N/A	State Retirement Contribution	-	-		41,001	-	41,001	41,001	-	41,001
N/A	State Health Plan Reserve	-	-	-	33,432	-	33,432	33,432	-	33,432
Total		24,174,328	821,119	23,353,209	226,649	-	226,649	24,400,977	821,119	23,579,858

(12.0) State Controller

Summary of General Fund Appropriations Fiscal Year 2018-19 2017 Legislative Session

Office of State Controller Budget Code 14160			Base Budget		Le	egislative Chang	<u>es</u>		Revised Budget	
Fund Code	Fund Name	Requirements	Receipts	Net Appropriation	Requirements	Receipts	Net Appropriation	Requirements	Receipts	Net Appropriation
1000	Office of State Controller	24,174,328	821,119	23,353,209	116,375	-	116,375	24,290,703	821,119	23,469,584
	ignated Items									
N/A	Compensation Increase Reserve	-	1	-	218,837	-	218,837	218,837	-	218,837
N/A	State Retirement Contribution	-	-	-	190,201	-	190,201	190,201	-	190,201
N/A	State Health Plan Reserve	-	1	-	70,844	-	70,844	70,844	-	70,844
Total		24,174,328	821,119	23,353,209	596,257	-	596,257	24,770,585	821,119	23,949,466

(12.0) State Controller

Summary of General Fund Total Requirements FTE Fiscal Year 2017-18 2017 Legislative Session

Office of State Controller							
Budget Code 14160		<u>Base</u>	<u>Legislativ</u>	Revised			
Fund Code	Fund Name	Total Requirements	Net Appropriation	Receipts	Total Requirements		
1000	Office of State Controller	169.01	-	-	169.01		
Total F	TE	169.01		-	169.01		

Summary of General Fund Total Requirements FTE Fiscal Year 2018-19 2017 Legislative Session

Office	of State Controller					
Budget Code 14160		Base	<u>Legislativ</u>	e Changes	Revised	
Fund Code	Fund Name	Total Requirements	Net Appropriation	Receipts	Total Requirements	
1000	Office of State Controller	169.01	1	-	169.01	
Total F	TE	169.01		-	169.01	

(12.0) State Controller

(12.0) State Controller	GE	NERA	L FUND	
Recommended Base Budget	FY 17-18 \$23,353,209		FY 18-19 \$23,353,209	
Legislative Changes				
Reserve for Salaries and Benefits				
49 Compensation Increase Reserve Fund Code: N/A	\$218,837	R	\$218,837	R
Provides funding for a salary increase equal to the greater of 1.5% of an employee's base salary or \$750. Total revised net appropriations for State and local employee salaries are \$12 billion in FY 2017-18 and \$12.2 billion in FY 2018-19.				
50 State Retirement Contributions Fund Code: N/A	\$41,001	R	\$190,201	R
Increases the State's contribution for members of the Teachers' and State Employees' Retirement System (TSERS) to fund the actuarially determined contribution and increased retiree medical premiums supported by the General Fund for the 2017-19 fiscal biennium. The revised net General Fund appropriation for TSERS statewide is \$1.7 billion in FY 2017-18 and \$1.8 billion in FY 2018-19, an increase of \$33.5 million for FY 2017-18 and \$169.6 million for FY 2018-19.				
51 State Health Plan Fund Code: N/A	\$33,432	R	\$70,844	R
Provides additional funding to continue health benefit coverage for enrolled active employees supported by the General Fund for the 2017-19 fiscal biennium. The revised net General Fund appropriation for enrolled active employees statewide is \$1.5 billion in FY 2017-18 and FY 2018-19, an increase of \$52.2 million for FY 2017-18 and \$110.7 million for FY 2018-19.				
Department-Wide				
52 Lease Reduction Fund Code: 1000	(\$266,029) (\$182,996)	R NR	(\$266,029)	R
Reduces the amount of funds available for leased space due to renegotiation of a 10-year contract. The revised net appropriation available for leased space for the Office of State Controller for FY 2017-18 is \$576,826 and \$759,822 for FY 2018-19.				

Senate Appropriations Committee on General Government/Information Technology

	FY 17-18		FY 18-19	
Department-Wide				
53 Information Technology Service Contracts Fund Code: 1000	\$382,404	R	\$382,404	R
Provides additional funds for service contracts including the North Carolina Accounting System, Cash Management System, HR Payroll System and others that support the Office of State Controller responsibilities. The revised net appropriation for these service contracts is \$2.5 million in each year of the biennium.				
Total Legislative Changes	\$409,645 (\$182,996)	R NR	\$596,257	R
Total Position Changes				
Revised Budget	\$23,579,858		\$23,949,466	

NC Flex FICA Reserve

	FY 2017-18		FY 20 ⁻	18-19
Beginning Unreserved Fund Balance	\$10,3	38,618	\$8,29	4,459
Recommended Budget				
Requirements	\$7,8	344,159	\$7,84	4,159
Receipts	\$7,3	00,000	\$7,30	0,000
Positions		0.00		0.00
Legislative Changes				
Requirements:				
Federal Insurance Contribution Act Savings	\$0	R	\$0	R
Transfers \$1.5 million in FY 2017-18 to General Fund	\$1,500,000	NR	\$0	NR
availability to offset nonrecurring General Government appropriations.	0.00		0.00	
Subtotal Legislative Changes	\$0	R	\$0	R
	\$1,500,000	NR	\$0	NR
	0.00		0.00	
Receipts:				
Federal Insurance Contribution Act Savings	\$0	R	\$0	R
	\$0	NR	\$0	NR
Subtotal Legislative Changes	\$0	R	\$0	R
	\$0	NR	\$0	NR

Budget Code: 24160

Senate Appropriations Committee on General Government and Information Technology

	FY 2017-18	FY 2018-19
Revised Total Requirements	\$9,344,159	\$7,844,159
Revised Total Receipts	\$7,300,000	\$7,300,000
Change in Fund Balance	(\$2,044,159)	(\$544,159)
Total Positions	0.00	0.00
Unappropriated Balance Remaining	\$8,294,459	\$7,750,300

Office of Administrative Hearings Budget Code 18210

General Fund Budget						
	FY 2017-18	FY 2018-19				
Base Budget						
Requirements	\$7,150,460	\$7,150,460				
Receipts	\$1,796,203	\$1,796,203				
Net Appropriation	\$5,354,257	\$5,354,257				
Legislative Changes						
Requirements	\$555,940	\$654,148				
Receipts	\$3,618	\$3,618				
Net Appropriation	\$552,322	\$650,530				
Revised Budget						
Requirements	\$7,706,400	\$7,804,608				
Receipts	\$1,799,821	\$1,799,821				
Net Appropriation	\$5,906,579	\$6,004,787				
	General Fund FTE					
Base Budget	49.50	49.50				
Legislative Changes	6.29	6.29				
Revised Budget	55.79	55.79				

Summary of General Fund Appropriations Fiscal Year 2017-18 2017 Legislative Session

	ffice of Administrative Hearings udget Code 18210		Base Budget		Legislative Changes		e <u>s</u>	Revised Budget		
Fund Code	Fund Name	Requirements	Receipts	Net Appropriation	Requirements	Receipts	Net Appropriation	Requirements	Receipts	Net Appropriation
1100	Administration and Operations	7,150,460	1,796,203	5,354,257	466,455	3,618	462,837	7,616,915	1,799,821	5,817,094
Undes	ignated Items									
N/A	Compensation Increase Reserve	-	-	-	67,355	-	67,355	67,355	-	67,355
N/A	State Retirement Contribution	-	-	-	12,260	-	12,260	12,260	-	12,260
N/A	State Health Plan Reserve	ı	-	ī	9,870	-	9,870	9,870	-	9,870
Total		7,150,460	1,796,203	5,354,257	555,940	3,618	552,322	7,706,400	1,799,821	5,906,579

Summary of General Fund Appropriations Fiscal Year 2018-19 2017 Legislative Session

Office of Administrative Hearings Budget Code 18210		Base Budget			Legislative Changes		Revised Budget			
Fund Code	Fund Name	Requirements	Receipts	Net Appropriation	Requirements	Receipts	Net Appropriation	Requirements	Receipts	Net Appropriation
1100	Administration and Operations	7,150,460	1,796,203	5,354,257	509,004	3,618	505,386	7,659,464	1,799,821	5,859,643
Undes	ignated Items									
N/A	Compensation Increase Reserve	-	-	-	67,355	1	67,355	67,355	-	67,355
N/A	State Retirement Contribution	-	-	-	56,874	-	56,874	56,874	-	56,874
N/A	State Health Plan Reserve	ı	ı	-	20,915	ı	20,915	20,915	-	20,915
Total		7,150,460	1,796,203	5,354,257	654,148	3,618	650,530	7,804,608	1,799,821	6,004,787

Summary of General Fund Total Requirements FTE Fiscal Year 2017-18 2017 Legislative Session

Office	Office of Administrative Hearings									
Budget Code 18210		Base	<u>Legislativ</u>	e Changes	Revised					
Fund Code	Fund Name	Total Requirements	Net Appropriation Receipts		Total Requirements					
1100	Administration and Operations	49.50	6.29	-	55.79					
Total FTE		49.50	6.29		55.79					

Summary of General Fund Total Requirements FTE Fiscal Year 2018-19 2017 Legislative Session

Office	Office of Administrative Hearings									
Budget Code 18210		Base	<u>Legislativ</u>	e Changes	Revised					
Fund Code	Fund Name	Total Requirements	Net Appropriation	Total Requirements						
1100	Administration and Operations	49.50	6.29	-	55.79					
Total FTE		49.50	6.29	•	55.79					

(13.0) Office of Administrative Hearings

(10	5.0) Office of Administrative Hearings	GENERAL FUND						
Rec	ommended Base Budget	FY 17-18 \$5,354,257		FY 18-19 \$5,354,257	•			
	Legislative Changes							
Re	serve for Salaries and Benefits							
54	Compensation Increase Reserve Fund Code: N/A	\$67,355	R	\$67,355	R			
	Provides funding for a salary increase equal to the greater of 1.5% of an employee's base salary or \$750. Total revised net appropriations for State and local employee salaries are \$12 billion in FY 2017-18 and \$12.2 billion in FY 2018-19.							
55	State Retirement Contributions Fund Code: N/A	\$12,260	R	\$56,874	R			
	Increases the State's contribution for members of the Teachers' and State Employees' Retirement System (TSERS) to fund the actuarially determined contribution and increased retiree medical premiums supported by the General Fund for the 2017-19 fiscal biennium. The revised net General Fund appropriation for TSERS statewide is \$1.7 billion in FY 2017-18 and \$1.8 billion in FY 2018-19, an increase of \$33.5 million for FY 2017-18 and \$169.6 million for FY 2018-19.							
56	State Health Plan Fund Code: N/A	\$9,870	R	\$20,915	R			
	Provides additional funding to continue health benefit coverage for enrolled active employees supported by the General Fund for the 2017-19 fiscal biennium. The revised net General Fund appropriation for enrolled active employees statewide is \$1.5 billion in FY 2017-18 and FY 2018-19, an increase of \$52.2 million for FY 2017-18 and \$110.7 million for FY 2018-19.							
Civil	Rights Division							
57	Civil Rights Investigator Fund Code: 1100	\$43,626 \$1,076	R NR	\$87,251	R			
	Provides funding for 1 additional Civil Rights Investigator position effective January 1, 2018 and start-up costs associated with the position. The funds include the annual salary level of \$60,693 and annual benefits and operating costs for the position. The revised net appropriation from all changes for OAH is \$5.9 million in FY 2017-18 and \$6.0 million in FY 2018-19.	1.00		1.00				

Senate Appropriations Committee on General Government/Information Technology

Civil Rights Division 58 Human Relations Commission Transfer Fund Code: 1100 FY 17-18 FY 18-19 FY 18-19 FY 18-19

5.29

5.29

Transfers all funding and positions for the Human Relations Commission from the Department of Administration to the Office of Administrative Hearings (OAH) as a Type I transfer. The Human Relations Commission will become part of the Civil Rights Division within OAH. The revised net appropriation from all changes for the Office of Administrative Hearings is \$5.9 million in FY 2017-18 and \$6.0 million in FY 2018-19.

Hearings Division

59 Medicaid Administrative Law Judge

Fund Code: 1100

Provides funding for an upgrade of an Attorney II position to a newly designated Medicaid Administrative Law Judge position. The total increase in costs for the upgrade is \$3,618. The revised amount to be transferred from the Department of Health and Human Services is \$136,201 in support of this position. The revised net appropriation from all changes for the Office of Administrative Hearings is \$5.9 million in FY 2017-18 and \$6.0 million in FY 2018-19.

Total Legislative Changes	\$551,246 R \$1,076 NR	\$650,530 R
Total Position Changes	6.29	6.29
Revised Budget	\$5,906,579	\$6,004,787

Department of Administration Budget Code 14100

General Fund Budget							
	FY 2017-18	FY 2018-19					
Base Budget							
Requirements	\$73,622,445	\$73,622,445					
Receipts	\$11,636,042	\$11,636,042					
Net Appropriation	\$61,986,403	\$61,986,403					
Legislative Changes							
Requirements	\$542,114	\$872,845					
Receipts	\$263,070	\$263,070					
Net Appropriation	\$279,044	\$609,775					
Revised Budget							
Requirements	\$74,164,559	\$74,495,290					
Receipts	\$11,899,112	\$11,899,112					
Net Appropriation	\$62,265,447	\$62,596,178					
	General Fund FTE						
Base Budget	429.25	429.25					
Legislative Changes	(8.35)	(8.35)					
Revised Budget	420.90	420.90					

Summary of General Fund Appropriations Fiscal Year 2017-18 2017 Legislative Session

Depart	tment of Administration									
Budge	et Code 14100		Base Budget		Leg	islative Chang	es		Revised Budget	
Fund Code	Fund Name	Requirements	Receipts	Net Appropriation	Requirements	Receipts	Net Appropriation	Requirements	Receipts	Net Appropriation
1111	Office of the Secretary	1,825,465	176,355	1,649,110	50,000	-	50,000	1,875,465	176,355	1,699,110
1121	Fiscal Management	1,956,622	710,331	1,246,291	-	-	-	1,956,622	710,331	1,246,291
1122	Personnel	837,632	189,952	647,680	-	-	-	837,632	189,952	647,680
1123	Ofc. for Historically Underutilized Businesses	620,484	129,382	491,102	-	-	-	620,484	129,382	491,102
1124	Justice for Sterilization Victims	-	-	-	-	-	-	-	-	-
1230	Non-Public Education	449,770	-	449,770	-	-	-	449,770	-	449,770
1241	Management Information Systems	869,354	34,330	835,024	-	-	-	869,354	34,330	835,024
1311	Office of State Human Resources	8,349,341	115,619	8,233,722	-	-	-	8,349,341	115,619	8,233,722
1411	State Construction Office	6,291,050	693,708	5,597,342	-	-	-	6,291,050	693,708	5,597,342
1412	State Property Office	1,688,254	738,107	950,147	-	-	-	1,688,254	738,107	950,147
1421	Facilities Management Division	31,271,709	3,668,687	27,603,022	-	-	-	31,271,709	3,668,687	27,603,022
1511	Purchase and Contract	3,052,158	-	3,052,158	-	-	-	3,052,158	-	3,052,158
1731	Council for Women and Domestic Violence	1,069,679	-	1,069,679	-	-	-	1,069,679	-	1,069,679
1732	Displaced Homemakers	-	-	-	-	-	-	-	-	-
1734	Sexual Assault Program	2,895,560	-	2,895,560	-	-	-	2,895,560	-	2,895,560
1741	Human Relations Commission	580,844	-	580,844	(580,844)	-	(580,844)	-	-	-
1742	Martin Luther King Commission	23,378	-	23,378	-	-	-	23,378	-	23,378
1761	Youth Advocacy and Involvement Office	10,369	-	10,369	-	-	-	10,369	-	10,369
1771	Veterans Affairs - Administration	1,082,055	1,082,055	-	-	-	-	1,082,055	1,082,055	-
1772	State Veterans Home Program	-	-	-	-	-	-	-	-	-
1781	Domestic Violence Program	5,091,486	-	5,091,486	-	-	-	5,091,486	-	5,091,486
1782	Domestic Violence Center	3,913,212	3,913,212	-	-	-	-	3,913,212	3,913,212	-
1810	State Ethics Commission	1,273,553	58,170	1,215,383	20,000	-	20,000	1,293,553	58,170	1,235,383
1851	Pension - Surviving Spouse	12,000	-	12,000	-	-	-	12,000	-	12,000
1861	Commission on Indian Affairs	332,336	-	332,336	-	-	-	332,336	-	332,336
1900	Reserves and Transfers	126,134	126,134	-	-	-	-	126,134	126,134	-
Undes	 ignated Items	+								
	Position Changes	-	-	-	329,741	263,070	66,671	329,741	263,070	66,671
	Compensation Increase Reserve	-	-	<u>-</u>	562,441	-	562,441	562,441	-	562,441
	State Retirement Contribution	-	-		79,693	-	79,693	79,693	-	79,693
N/A	State Health Plan Reserve	-	-	-	81,083	-	81,083	81,083	-	81,083
Total		\$73,622,445	\$11,636,042	\$61,986,403	\$542,114	\$263,070	\$279,044	\$74,164,559	\$11,899,112	\$62,265,447

(14.0) Administration

Summary of General Fund Appropriations Fiscal Year 2018-19 2017 Legislative Session

Department of Administration										
Budget Code 14100		Base Budget			Legislative Changes			Revised Budget		
Fund				Net			Net			Net
	Fund Name	Requirements	Receipts	Appropriation	Requirements	Receipts	Appropriation	Requirements	Receipts	Appropriation
1111	Office of the Secretary	1,825,465	176,355	1,649,110	-	-	-	1,825,465	176,355	1,649,110
1121	Fiscal Management	1,956,622	710,331	1,246,291	-	-	-	1,956,622	710,331	1,246,291
1122	Personnel	837,632	189,952	647,680	-	-	-	837,632	189,952	647,680
1123	Ofc. for Historically Underutilized Businesses	620,484	129,382	491,102	-	-	-	620,484	129,382	491,102
1124	Justice for Sterilization Victims	-	-	-	-	-	-	-	-	-
1230	Non-Public Education	449,770	-	449,770	-	-	-	449,770	-	449,770
1241	Management Information Systems	869,354	34,330	835,024	-	-	-	869,354	34,330	835,024
1311	Office of State Human Resources	8,349,341	115,619	8,233,722	-	-	-	8,349,341	115,619	8,233,722
1411	State Construction Office	6,291,050	693,708	5,597,342	-	-	-	6,291,050	693,708	5,597,342
1412	State Property Office	1,688,254	738,107	950,147	-	-	-	1,688,254	738,107	950,147
1421	Facilities Management Division	31,271,709	3,668,687	27,603,022	-	-	-	31,271,709	3,668,687	27,603,022
1511	Purchase and Contract	3,052,158	-	3,052,158	-	-	-	3,052,158	-	3,052,158
1731	Council for Women and Domestic Violence	1,069,679	-	1,069,679	-	-	-	1,069,679	-	1,069,679
1732	Displaced Homemakers	-	-	-	-	-	-	-	-	-
1734	Sexual Assault Program	2,895,560	-	2,895,560	-	-	-	2,895,560	-	2,895,560
	Human Relations Commission	580,844	-	580,844	(580,844)	-	(580,844)	-	-	-
1742	Martin Luther King Commission	23,378	-	23,378	-	-	-	23,378	-	23,378
1761	Youth Advocacy and Involvement Office	10,369	-	10,369	-	-	-	10,369	-	10,369
	Veterans Affairs - Administration	1,082,055	1,082,055	-	-	-	-	1,082,055	1,082,055	-
1772	State Veterans Home Program	-	-	-	-	-	-	-	-	-
1781	Domestic Violence Program	5,091,486	-	5,091,486	-	-	-	5,091,486	-	5,091,486
	Domestic Violence Center	3,913,212	3,913,212	-	-	-	-	3,913,212	3,913,212	-
	State Ethics Commission	1,273,553	58,170	1,215,383	20,000	-	20,000	1,293,553	58,170	1,235,383
1851	Pension - Surviving Spouse	12,000	-	12,000	-	-	-	12,000	-	12,000
1861	Commission on Indian Affairs	332,336	-	332,336	-	-	-	332,336	-	332,336
1900	Reserves and Transfers	126,134	126,134	-	-	-	-	126,134	126,134	<u>-</u>
Undesignated Items										
N/A	Position Changes	-	-	-	329,741	263,070	66,671	329,741	263,070	66,671
	Compensation Increase Reserve	-	-	-	562,441	-	562,441	562,441	-	562,441
	State Retirement Contribution	-	-	-	369,688	-	369,688	369,688	-	369,688
N/A	State Health Plan Reserve	-	-		171,819	-	171,819	171,819	-	171,819
Total		\$73,622,445	\$11,636,042	\$61,986,403	\$872,845	\$263,070	\$609,775	\$74,495,290	\$11,899,112	\$62,596,178

(14.0 Administration)

Summary of General Fund Total Requirements FTE Fiscal Year 2017-18 2017 Legislative Session

Budge	t Code 14100	Base	Base Legislative Changes				
Fund Code	Fund Name	Total Requirements	Net Appropriation	Receipts	Total Requirements		
1111	Office of the Secretary	13.00	-	-	13.00		
1121	Fiscal Management	25.52	-	-	25.52		
1122	Personnel	11.00	-	-	11.00		
1123	Ofc. for Historically Underutilized Businesses	8.00	-	-	8.00		
1124	Justice for Sterilization Victims	-	-	-	-		
1230	Non-Public Education	5.75	-	-	5.75		
1241	Management Information Systems	-	-	-	-		
1311	Office of State Human Resources	64.75	-	-	64.75		
1411	State Construction Office	61.00	-	-	61.00		
1412	State Property Office	19.00	-	-	19.00		
1421	Facilities Management Division	149.00	-	-	149.00		
1511	Purchase and Contract	32.10	-	-	32.10		
1731	Council for Women and Domestic Violence	11.00	-	-	11.00		
1732	Displaced Homemakers	-	-	-	-		
1734	Sexual Assault Program	0.36	-	-	0.36		
1741	Human Relations Commission	7.29	(7.29)	-	-		
1742	Martin Luther King Commission	-	- 1	-	-		
1761	Youth Advocacy and Involvement Office	-	-	-	-		
1771	Veterans Affairs - Administration	-	-	-	-		
1772	State Veterans Home Program	-	-	-	-		
1781	Domestic Violence Program	4.64	-	-	4.64		
1782	Domestic Violence Center	-	-	-	-		
1810	State Ethics Commission	13.00	-	-	13.00		
1851	Pension - Surviving Spouse	-	-	-	-		
1861	Commission on Indian Affairs	3.84	-	-	3.84		
1900	Reserves and Transfers	-	-	_	-		
N/A	Position Changes	-	(1.06)	_	(1.06)		
Total F	· · ·	429.25	(8.35)	-	420.90		

Summary of General Fund Total Requirements FTE Fiscal Year 2018-19 2017 Legislative Session

Budget Code 14100		<u>Base</u>	Base Legislative Changes		
Fund Code	Fund Name	Total Requirements	Net Appropriation	Receipts	Total Requirements
1111	Office of the Secretary	13.00	-	-	13.00
1121	Fiscal Management	25.52	-	-	25.52
1122	Personnel	11.00	-	-	11.00
1123	Ofc. for Historically Underutilized Businesses	8.00	-	-	8.00
1124	Justice for Sterilization Victims	-	-	-	-
1230	Non-Public Education	5.75	-	-	5.75
1241	Management Information Systems	-	-	-	-
1311	Office of State Human Resources	64.75	-	-	64.75
1411	State Construction Office	61.00	-	-	61.00
1412	State Property Office	19.00	-	-	19.00
1421	Facilities Management Division	149.00	-	-	149.00
1511	Purchase and Contract	32.10	-	-	32.10
1731	Council for Women and Domestic Violence	11.00	-	-	11.00
1732	Displaced Homemakers	-	-	_	-
1734	Sexual Assault Program	0.36	-	_	0.36
1741	Human Relations Commission	7.29	(7.29)	-	-
1742	Martin Luther King Commission	-	-	-	-
1761	Youth Advocacy and Involvement Office	-	-	-	-
1771	Veterans Affairs - Administration	-	-	-	-
1772	State Veterans Home Program	-	-	-	-
1781	Domestic Violence Program	4.64	-	-	4.64
1782	Domestic Violence Center	-	-	-	-
1810	State Ethics Commission	13.00	-	_	13.00
1851	Pension - Surviving Spouse	-	-	-	-
	Commission on Indian Affairs	3.84	-	-	3.84
	Reserves and Transfers	-	-	-	-
N/A	Position Changes	-	(1.06)	-	(1.06)
Total F	<u> </u>	429.25	(8.35)	-	420.90

(14.0) Administration

(-			GENE	RAL	L FUND	
Red	commended Base Budget	FY 17 \$61,986			FY 18-19 \$61,986,403	
	Legislative Changes					
Re	serve for Salaries and Benefits					
60	Compensation Increase Reserve Fund Code: N/A	\$562,4	441 I	R	\$562,441	R
	Provides funding for a salary increase equal to the greater of 1.5% of an employee's base salary or \$750. Total revised net appropriations for State and local employee salaries are \$12 billion in FY 2017-18 and \$12.2 billion in FY 2018-19.					
61	State Retirement Contributions Fund Code: N/A	\$79,0	693 I	R	\$369,688	R
	Increases the State's contribution for members of the Teachers' and State Employees' Retirement System (TSERS) to fund the actuarially determined contribution and increased retiree medical premiums supported by the General Fund for the 2017-19 fiscal biennium. The revised net General Fund appropriation for TSERS statewide is \$1.7 billion in FY 2017-18 and \$1.8 billion in FY 2018-19, an increase of \$33.5 million for FY 2017-18 and \$169.6 million for FY 2018-19.					
62	State Health Plan Fund Code: N/A	\$81,0	083 I	R	\$171,819	R
	Provides additional funding to continue health benefit coverage for enrolled active employees supported by the General Fund for the 2017-19 fiscal biennium. The revised net General Fund appropriation for enrolled active employees statewide is \$1.5 billion in FY 2017-18 and FY 2018-19, an increase of \$52.2 million for FY 2017-18 and \$110.7 million for FY 2018-19.					

Senate Appropriations Committee on General Government/Information Technology

The revised net appropriation for the Department of Administration is \$62.3 million in FY 2017-18 and \$62.6 million in FY 2018-19.

		FY 17-18		FY 18-19	
Adv	ocacy Programs				
63	Human Relations Commission Director Position Elimination Fund Code: 1741	(\$111,042)	R	(\$111,042)	R
	Eliminates the Human Relations Commission Director position (60014486), including salary and benefits. The Human Relations Commission will be transferred to the Office of Administrative Hearings, where the Director of the Civil Rights Division will oversee operations. The revised net appropriation for the Human Relations Commission from all actions in this report within the Department of Administration is \$0 in each year of the biennium.	-1.00		-1.00	
64	Human Relations Commission Transfer	(\$418,135)	R	(\$418,135)	R
	Fund Code: 1741	F 20		F 00	
	Transfers all funding and positions for the Human Relations Commission to the Civil Rights Division within the Office of Administrative Hearings as a Type I transfer. The revised net appropriation for the Human Relations Commission from all actions in this report within the Department of Administration is \$0 in each year of the biennium.	-5.29		-5.29	
Dep	artment Wide				
65	Position Funding Realignment Fund Code: N/A	\$263,070	R	\$263,070	R
	Provides funding to move the following positions from partial receipt support to 100% General Fund appropriations.	2.94		2.94	
	60013848 Deputy Secretary - 0.31 FTE 60013849 Deputy Secretary - 0.13 FTE 60089847 Administrative Assistant - 0.80 FTE 60008588 Accountant - 0.60 FTE 60014112 Accountant - 0.35 FTE 60014099 Departmental Purchasing Agent II - 0.75 FTE				

Senate Appropriations Committee on General Government/Information Technology

	FY 17-18		FY 18-19	
Department Wide				
66 Vacant Position Eliminations Fund Code: N/A	(\$248,066)	R	(\$248,066)	R
Eliminates the following vacant positions, including salaries and benefits, which have been vacant over 6 months:	-5.00		-5.00	
60013858 Office Assistant IV 60013857 Engineer 65024966 Administrative Assistant I 60014669 HVAC Technician 60014835 Grounds Worker				
The revised net appropriation for the Department of Administration is \$62.3 million in FY 2017-18 and \$62.6 million in FY 2018-19.				
Office of the Secretary				
67 Measurability Assessment and Efficiency Study Fund Code: 1111	\$50,000	NR		
Provides funding for the Department of Administration to contract with the Program Evaluation Division for a measurability assessment and efficiency study of the agency. The revised net appropriation for the Office of the Secretary is \$1.7 million in FY 2017-18.				
State Ethics Commission				
68 Electronic System Maintenance Fund Code: 1810	\$20,000	R	\$20,000	R
Provides an additional \$20,000 for annual maintenance for the new electronic Statement of Economic Interest (SEI) and ethics education system. The revised net appropriation for the Ethics Commission is \$1.3 million in each year of the biennium.				
Tatal Lawislating Objective	\$229,044	R	\$609,775	R
Total Legislative Changes	\$50,000	NR	. ,	
Total Position Changes	-8.35		-8.35	
Revised Budget	\$62,265,447		\$62,596,178	

Housing Finance Agency Budget Code 13010

	General Fund Budget	
	FY 2017-18	FY 2018-19
Base Budget		
Requirements	\$10,660,000	\$10,660,000
Receipts	\$0	\$0
Net Appropriation	\$10,660,000	\$10,660,000
Legislative Changes		
Requirements	\$16,050,841	\$0
Receipts	\$16,050,841	\$0
Net Appropriation	\$0	\$0
Revised Budget		
Requirements	\$26,710,841	\$10,660,000
Receipts	\$16,050,841	\$0
Net Appropriation	\$10,660,000	\$10,660,000
	General Fund FTE	
Base Budget	0.00	0.00
Legislative Changes	0.00	0.00
Revised Budget	0.00	0.00

Summary of General Fund Appropriations Fiscal Year 2017-18 2017 Legislative Session

	ng Finance Agency									
Budge	et Code 13010		Base Budget		Le	gislative Change	es_		Revised Budget	
Fund	Fund Name	Requirements	Receipts	Net Appropriation	Requirements	Receipts	Net Appropriation	Requirements	Receipts	Net Appropriation
	Housing Finance Agency - Appropriations	10,660,000	Receipts	10,660,000	16,050,841	16,050,841	Appropriation	26,710,841	16,050,841	10,660,000
1100	Trousing Finance Agency Appropriations	10,000,000		10,000,000	10,000,041	10,000,041		20,7 10,041	10,000,041	10,000,000
Undes	ignated Items									
Total		\$10,660,000	\$0	\$10,660,000	\$16,050,841	\$16,050,841	\$0	\$26,710,841	\$16,050,841	\$10,660,000

Summary of General Fund Appropriations Fiscal Year 2018-19 2017 Legislative Session

	ng Finance Agency et Code 13010		Base Budget		<u>Le</u>	egislative Chang	es_		Revised Budget	
Fund Code	Fund Name	Requirements	Receipts	Net Appropriation	Requirements	Receipts	Net Appropriation	Requirements	Receipts	Net Appropriation
1100	Housing Finance Agency - Appropriations	10,660,000	-	10,660,000	-	-	-	10,660,000	-	10,660,000
Undes	ignated Items									
Total		\$10,660,000	\$0	\$10,660,000	\$0	\$0	\$0	\$10,660,000	\$0	\$10,660,000

Summary of General Fund Total Requirements FTE Fiscal Year 2017-18 2017 Legislative Session

Housin	ng Finance Agency				
Budget Code 13010		Base	<u>Legislativ</u>	Revised	
Fund Code	Fund Name	Total Requirements	Net Appropriation	Receipts	Total Requirements
1100	Housing Finance Agency - Appropriations	-	-	ı	-
Total F	TE	-	-	-	-

Summary of General Fund Total Requirements FTE Fiscal Year 2018-19 2017 Legislative Session

Housir	g Finance Agency					
Budge	t Code 13010	<u>Base</u>	<u>Legislative</u>	e Changes_	Revised	
Fund Code	Fund Name	Total Requirements	Net Appropriation	Receipts	Total Requirements	
1100	Housing Finance Agency - Appropriations	-	-	ı	-	
Total FTE		-	-	-	-	

Senate Appropriations Committee on General Government/Information Technology

(15.0) Housing Finance Agency

GENERAL FUND

FY 17-18

FY 18-19

Recommended Base Budget

\$10,660,000

\$10,660,000

Legislative Changes

69 Workforce Housing Loan Program

Fund Code: 1100

Provides \$16,050,841 in funds received by the State from the Settlement Agreement dated January 13, 2017, and entered into with Moody's Corporation, Moody's Investors Service, Inc., and Moody's Analytics, Inc., to the Workforce Housing Loan Program (WHLP) to assist with the development of low-income housing units across the State. The revised total requirements for the WHLP are \$16.1 million in FY 2017-18 only and the revised net appropriation is \$0.

Total Legislative Changes

Total Position Changes

Revised Budget \$10,660,000 \$10,660,000

NC Housing Finance Authority – Partnership

	FY 2	017-18	FY 20	18-19
Beginning Unreserved Fund Balance	nreserved Fund Balance \$103,811,465		\$102,973,46	
Recommended Budget				
Requirements	\$11,4	198,000	\$11,49	8,000
Receipts	\$10,6	660,000	\$10,66	0,000
Positions		0.00		0.00
Legislative Changes				
Requirements:				
Community Living Housing Fund	\$0	R	\$0	R
Provides funds to the Community Living Housing Fund (CLHF) to increase access to permanent,	\$4,221,055	NR	\$0	NR
community-based integrated housing for individuals with disabilities in support of the Olmstead Settlement. The revised appropriation for the CLHF is \$4.2 million in FY 2017-18 only.	0.00		0.00	
Subtotal Legislative Changes	\$0	R	\$0	R
	\$4,221,055	NR	\$0	NR
	0.00		0.00	
Receipts:				
Community Living Housing Fund	\$0	R	\$0	R
Adjusts the fund to reflect receipts transferred from the Department of Health and Human Services.	\$4,221,055	NR	\$0	NR
Subtotal Legislative Changes	\$0	R	\$0	R

\$4,221,055 NR

\$0 NR

Budget Code: 63011

Senate Appropriations Committee on General Government and Information Technology

	FY 2017-18	FY 2018-19
Revised Total Requirements	\$15,719,055	\$11,498,000
Revised Total Receipts	\$14,881,055	\$10,660,000
Change in Fund Balance	(\$838,000)	(\$838,000)
Total Positions	0.00	0.00
Unappropriated Balance Remaining	\$102,973,465	\$102,135,465

Lieutenant Governor Budget Code 13100

	General Fund Budget	
	FY 2017-18	FY 2018-19
Base Budget		
Requirements	\$703,302	\$703,302
Receipts	\$0	\$0
Net Appropriation	\$703,302	\$703,302
Legislative Changes		
Requirements	\$90,175	\$67,964
Receipts	\$0	\$0
Net Appropriation	\$90,175	\$67,964
Revised Budget		
Requirements	\$793,477	\$771,266
Receipts	\$0	\$0
Net Appropriation	\$793,477	\$771,266
	General Fund FTE	
Base Budget	6.00	6.00
Legislative Changes	1.00	1.00
Revised Budget	7.00	7.00

Summary of General Fund Appropriations Fiscal Year 2017-18 2017 Legislative Session

	nant Governor t Code 13100		Base Budget		Lo	gislative Chang	00		Revised Budget	
Бииде	t Code 13100		Dase Budget		Le	gisialive Chang	<u>es</u>		Revised Budget	
Fund				Net			Net			Net
Code	Fund Name	Requirements	Receipts	Appropriation	Requirements	Receipts	Appropriation	Requirements	Receipts	Appropriation
1110	Administration	703,302	-	703,302	77,812	-	77,812	781,114	-	781,114
Undes	ignated Items									
N/A	Compensation Increase Reserve	-	-	-	9,350	-	9,350	9,350	-	9,350
N/A	State Retirement Contribution	-	-	-	1,753	-	1,753	1,753	-	1,753
N/A	State Health Plan Reserve	-	-	-	1,260	-	1,260	1,260	-	1,260
Total		\$703,302	\$0	\$703,302	\$90,175	\$0	\$90,175	\$793,477	\$0	\$793,477

Summary of General Fund Appropriations Fiscal Year 2018-19 2017 Legislative Session

	nant Governor t Code 13100		Base Budget		<u>Le</u>	gislative Chang	es		Revised Budget	
Fund				Net			Net			Net
Code	Fund Name	Requirements	Receipts	Appropriation	Requirements	Receipts	Appropriation	Requirements	Receipts	Appropriation
1110	Administration	703,302	-	703,302	47,812	-	47,812	751,114	-	751,114
Undes	ignated Items									
N/A	Compensation Increase Reserve	-	-	-	9,350	-	9,350	9,350	-	9,350
N/A	State Retirement Contribution	-	-	-	8,132	-	8,132	8,132	-	8,132
N/A	State Health Plan Reserve	-	-	-	2,670	-	2,670	2,670	-	2,670
Total		\$703,302	\$0	\$703,302	\$67,964	\$0	\$67,964	\$771,266	\$0	\$771,266

Summary of General Fund Total Requirements FTE Fiscal Year 2017-18 2017 Legislative Session

Lieutenant Governor								
Budge	udget Code 13100 Base Legislative Changes				Revised			
Fund Code	Fund Name	Total Requirements	Net Appropriation Receipts		Total Requirements			
1110	Administration	6.00	1.00	-	7.00			
Total F	Total FTE		1.00	-	7.00			

Summary of General Fund Total Requirements FTE Fiscal Year 2018-19 2017 Legislative Session

Lieute	nant Governor				
Budge	t Code 13100	Base	<u>Legislativ</u>	Revised	
Fund Code	Fund Name	Total Requirements	Net Appropriation Receipts		Total Requirements
1110	Administration	6.00	1.00	-	7.00
Total F	TE	6.00	1.00	-	7.00

(16.0) Lieutenant Governor

(10.0) Eleateriant Governor	GE	NERA	L FUND	
Recommended Base Budget	FY 17-18 \$703,302		FY 18-19 \$703,302	
Legislative Changes				
Reserve for Salaries and Benefits				
70 Compensation Increase Reserve Fund Code: N/A	\$9,350	R	\$9,350	R
Provides funding for a salary increase equal to the greater of 1.5% of an employee's base salary or \$750. Total revised net appropriations for State and local employee salaries are \$12 billion in FY 2017-18 and \$12.2 billion in FY 2018-19.				
71 State Retirement Contributions Fund Code: N/A	\$1,753	R	\$8,132	R
Increases the State's contribution for members of the Teachers' and State Employees' Retirement System (TSERS) to fund the actuarially determined contribution and increased retiree medical premiums supported by the General Fund for the 2017-19 fiscal biennium. The revised net General Fund appropriation for TSERS statewide is \$1.7 billion in FY 2017-18 and \$1.8 billion in FY 2018-19, an increase of \$33.5 million for FY 2017-18 and \$169.6 million for FY 2018-19.				
72 State Health Plan Fund Code: N/A	\$1,260	R	\$2,670	R
Provides additional funding to continue health benefit coverage for enrolled active employees supported by the General Fund for the 2017-19 fiscal biennium. The revised net General Fund appropriation for enrolled active employees statewide is \$1.5 billion in FY 2017-18 and FY 2018-19, an increase of \$52.2 million for FY 2017-18 and \$110.7 million for FY 2018-19.				
Administration				
73 Supplies and Equipment Fund Code: 1110	\$30,000	NR		
Provides an additional \$30,000 for the purchase or upgrade of technology and communications equipment and supplies. The revised net appropriation for the Office of the Lieutenant Governor from all items in this report is \$793,477 in FY 2017-18 and \$771,266 in FY 2018-19.				

Senate Appropriations Committee on General Government/Information Technology

	FY 17-18		FY 18-19	
Administration				
74 Administrative Assistant Position Fund Code: 1110	\$47,812	R	\$47,812	R
Creates a new Administrative Assistant I position. The total cost of the position, including salaries and benefits, is \$47,812. The revised net appropriation for the Office of the Lieutenant Governor from all items in this report is \$793,477 in FY 2017-18 and \$771,266 in FY 2018-19.	1.00		1.00	
Total Legislative Changes	\$60,175 \$30,000	R NR	\$67,964	R
Total Position Changes	1.00		1.00	
Revised Budget	\$793,477		\$771,266	

Secretary of State Budget Code 13200

General Fund Budget							
	FY 2017-18	FY 2018-19					
Base Budget							
Requirements	\$12,923,217	\$12,983,865					
Receipts	\$171,794	\$171,794					
Net Appropriation	\$12,751,423	\$12,812,071					
Legislative Changes							
Requirements	\$319,562	\$469,546					
Receipts	\$0	\$0					
Net Appropriation	\$319,562	\$469,546					
Revised Budget							
Requirements	\$13,242,779	\$13,453,411					
Receipts	\$171,794	\$171,794					
Net Appropriation	\$13,070,985	\$13,281,617					
	General Fund FTE						
Base Budget	175.88	175.88					
Legislative Changes	(1.00)	(1.00)					
Revised Budget	174.88	174.88					

Summary of General Fund Appropriations Fiscal Year 2017-18 2017 Legislative Session

Secre	tary of State										
	et Code 13200		Base Budget			Legislative Changes			Revised Budget		
Fund				Net			Net			Net	
Code	Fund Name	Requirements	Receipts	Appropriation	Requirements	Receipts	Appropriation	Requirements	Receipts	Appropriation	
1110	General Administration	3,390,384	-	3,390,384	-	-	-	3,390,384	-	3,390,384	
1120	Publications Division	203,879	553	203,326	-	-	-	203,879	553	203,326	
1150	Lobbyist Registration	329,367	=	329,367	-	-	-	329,367	-	329,367	
1200	Trademark Offender	134,316	134,316	-	-	-	-	134,316	134,316	-	
1210	Corporations Division	3,262,709	2,100	3,260,609	58,024	-	58,024	3,320,733	2,100	3,318,633	
1220	Certification and Filing Division	2,460,857	34,825	2,426,032	-	-	-	2,460,857	34,825	2,426,032	
1230	Securities Division	2,412,212	-	2,412,212	-	-	-	2,412,212	-	2,412,212	
1600	Charitable Solicitation Licensing	729,493	=	729,493	ı	-	-	729,493	-	729,493	
				-							
	signated Items			-							
N/A	Compensation Increase Reserve	-	-	-	194,890	ı	194,890	194,890	-	194,890	
N/A	State Retirement Contribution	-	=	-	29,923	•	29,923	29,923	-	29,923	
N/A	State Health Plan Reserve	-	-	-	36,725	-	36,725	36,725	-	36,725	
Total		12,923,217	\$171,794	12,751,423	\$319,562	\$0	\$319,562	\$13,242,779	\$171,794	\$13,070,985	

(17.0) Secretary of State

Summary of General Fund Appropriations Fiscal Year 2018-19 2017 Legislative Session

Secre	tary of State									
	et Code 13200 <u>Base Budget</u> <u>Legislative Changes</u>		es	Revised Budget						
Fund				Net			Net			Net
Code	Fund Name	Requirements	Receipts	Appropriation	Requirements	Receipts	Appropriation	Requirements	Receipts	Appropriation
1110	General Administration	3,390,384	-	3,390,384	-	-	-	3,390,384	-	3,390,384
1120	Publications Division	203,879	553	203,326	-	-	-	203,879	553	203,326
1150	Lobbyist Registration	329,367	-	329,367	-	-	-	329,367	-	329,367
1200	Trademark Offender	134,316	134,316	-	-	-	-	134,316	134,316	-
1210	Corporations Division	3,262,709	2,100	3,260,609	58,024	-	58,024	3,320,733	2,100	3,318,633
1220	Certification and Filing Division	2,506,343	34,825	2,471,518	-	-	-	2,506,343	34,825	2,471,518
1230	Securities Division	2,427,374	-	2,427,374	-	-	-	2,427,374	-	2,427,374
1600	Charitable Solicitation Licensing	729,493	-	729,493	-	-	-	729,493	-	729,493
Unde	 signated Items									
N/A	Compensation Increase Reserve	-	-	-	194,890	-	194,890	194,890	-	194,890
N/A	State Retirement Contribution	-	-	-	138,810	-	138,810	138,810	-	138,810
N/A	State Health Plan Reserve	-	-	-	77,822	-	77,822	77,822	-	77,822
Total		12,983,865	\$171,794	12,812,071	\$469,546	\$0	\$469,546	\$13,453,411	\$171,794	\$13,281,617

(17.0) Secretary of State

Summary of General Fund Total Requirements FTE Fiscal Year 2017-18 2017 Legislative Session

Secret	Secretary of State								
Budge	t Code 13200	Base	<u>Legislative</u>	Changes	Revised				
Fund Code	Fund Name	Total Requirements	Net Appropriation	Receipts	Total Requirements				
1110	General Administration	34.10	-	-	34.10				
1120	Publications Division	2.73	-	-	2.73				
1150	Lobbyist Registration	5.00	-	-	5.00				
1200	Trademark Offender	1.00	-	-	1.00				
1210	Corporations Division	57.87	(1.00)	-	56.87				
1220	Certification and Filing Division	39.00	-	-	39.00				
1230	Securities Division	26.75	-	-	26.75				
1600	Charitable Solicitation Licensing	9.43	-	-	9.43				
Total F	TE	175.88	-1.00	0.00	174.88				

Summary of General Fund Total Requirements FTE Fiscal Year 2018-19 2017 Legislative Session

Secret	Secretary of State								
Budge	Budget Code 13200		Legislative	e Changes	Revised				
Fund Code	Fund Name	Total Requirements	Net Appropriation	Total Requirements					
1110	General Administration	34.10	-	-	34.10				
1120	Publications Division	2.73	-	-	2.73				
1150	Lobbyist Registration	5.00	-	-	5.00				
1200	Trademark Offender	1.00	-	-	1.00				
1210	Corporations Division	57.87	(1.00)	-	56.87				
1220	Certification and Filing Division	39.00	-	-	39.00				
1230	Securities Division	26.75	-	-	26.75				
1600	Charitable Solicitation Licensing	9.43	-	-	9.43				
Total F	TE	175.88	(1.00)	-	174.88				

(17.0) Secretary of State

(17.0) Cooletary of Clate	GE	NERA	L FUND	
Recommended Base Budget	FY 17-18 \$12,751,423		FY 18-19 \$12,812,071	
Legislative Changes				
Reserve for Salaries and Benefits				
75 Compensation Increase Reserve Fund Code: N/A	\$194,890	R	\$194,890	R
Provides funding for a salary increase equal to the greater of 1.5% of an employee's base salary or \$750. Total revised net appropriations for State and local employee salaries are \$12 billion in FY 2017-18 and \$12.2 billion in FY 2018-19.				
76 State Retirement Contributions Fund Code: N/A	\$29,923	R	\$138,810	R
Increases the State's contribution for members of the Teachers' and State Employees' Retirement System (TSERS) to fund the actuarially determined contribution and increased retiree medical premiums supported by the General Fund for the 2017-19 fiscal biennium. The revised net General Fund appropriation for TSERS statewide is \$1.7 billion in FY 2017-18 and \$1.8 billion in FY 2018-19, an increase of \$33.5 million for FY 2017-18 and \$169.6 million for FY 2018-19.				
77 State Health Plan Fund Code: N/A	\$36,725	R	\$77,822	R
Provides additional funding to continue health benefit coverage for enrolled active employees supported by the General Fund for the 2017-19 fiscal biennium. The revised net General Fund appropriation for enrolled active employees statewide is \$1.5 billion in FY 2017-18 and FY 2018-19, an increase of \$52.2 million for FY 2017-18 and \$110.7 million for FY 2018-19.				

Senate Appropriations Committee on General Government/Information Technology

	FY 17-18		FY 18-19	
Corporations Division				
78 Vacant Position Elimination Fund Code: 1210	(\$41,976)	R	(\$41,976)	R
Eliminates 1 position, including the related salary and benefits, that has been vacant longer than 6 months.	-1.00		-1.00	
6008673 Processing Assistant V				
The revised net appropriation from all items in this report for the Corporations Division is \$3.3 million in each year of the biennium.				
79 Call Center Temporary Positions Fund Code: 1210	\$100,000	R	\$100,000	R
Provides \$100,000 to the Corporations Division for the use of temporary employees in the call center. The revised net appropriation from all items in this report for the Corporations Division is \$3.3 million in each year of the biennium.				
Total Legislative Changes	\$319,562	R	\$469,546	R
Total Position Changes	-1.00		-1.00	
Revised Budget	\$13,070,985		\$13,281,617	

Office of State Auditor Budget Code 13300

General Fund Budget					
	FY 2017-18	FY 2018-19			
Base Budget					
Requirements	\$19,327,612	\$19,327,612			
Receipts	\$5,947,874	\$5,947,874			
Net Appropriation	\$13,379,738	\$13,379,738			
Legislative Changes					
Requirements	\$205,384	\$357,707			
Receipts	\$0	\$0			
Net Appropriation	\$205,384	\$357,707			
Revised Budget					
Requirements	\$19,532,996	\$19,685,319			
Receipts	\$5,947,874	\$5,947,874			
Net Appropriation	\$13,585,122	\$13,737,445			
	General Fund FTE				
Base Budget	166.00	166.00			
Legislative Changes	(3.00)	(3.00)			
Revised Budget	163.00	163.00			

Summary of General Fund Appropriations Fiscal Year 2017-18 2017 Legislative Session

Office	of State Auditor									
Budge	et Code 13300		Base Budget			<u>Legislative Changes</u>			Revised Budget	
Fund				Net			Net			Net
Code	Fund Name	Requirements	Receipts	Appropriation	Requirements	Receipts	Appropriation	Requirements	Receipts	Appropriation
1110	Administration	2,719,135	-	2,719,135	-	-	-	2,719,135	-	2,719,135
1210	Field Audit Division	16,608,477	5,947,874	10,660,603	(36,715)	-	(36,715)	16,571,762	5,947,874	10,623,888
Undes	ignated Items									
N/A	Compensation Increase Reserve	-	-	-	182,934	-	182,934	182,934	-	182,934
N/A	State Retirement Contribution	-	-	-	34,175	-	34,175	34,175	-	34,175
N/A	State Health Plan Reserve	-	-	-	24,990	-	24,990	24,990	-	24,990
Total		\$19,327,612	\$5,947,874	\$13,379,738	\$205,384	\$0	\$205,384	\$19,532,996	\$5,947,874	\$13,585,122

Summary of General Fund Appropriations Fiscal Year 2018-19 2017 Legislative Session

Office	of State Auditor									
Budge	et Code 13300	Base Budget			Legislative Changes				Revised Budget	
Fund				Net			Net			Net
	Fund Name	Requirements	Receipts	Appropriation	Requirements	Receipts	Appropriation	Requirements	Receipts	Appropriation
1110	Administration	2,719,135	-	2,719,135	-	-	-	2,719,135	-	2,719,135
1210	Field Audit Division	16,608,477	5,947,874	10,660,603	(36,715)	-	(36,715)	16,571,762	5,947,874	10,623,888
Undes	signated Items									
N/A	Compensation Increase Reserve	-	-	-	182,934	-	182,934	182,934	-	182,934
N/A	State Retirement Contribution	-	-	-	158,533	-	158,533	158,533	-	158,533
N/A	State Health Plan Reserve	-	-		52,955	-	52,955	52,955	-	52,955
Total		\$19,327,612	\$5,947,874	\$13,379,738	\$357,707	\$0	\$357,707	\$19,685,319	\$5,947,874	\$13,737,445

Summary of General Fund Total Requirements FTE Fiscal Year 2017-18 2017 Legislative Session

Office of State Auditor								
Budget Code 13300		Base	<u>Legislative</u>	e Changes_	Revised			
Fund Code	Fund Name	Total Requirements	Net Appropriation	Receipts	Total Requirements			
1110	Administration	23.00	-	-	23.00			
1210	Field Audit Division	143.00	(3.00)	-	140.00			
Total F	TE	166.00	(3.00)	-	163.00			

Summary of General Fund Total Requirements FTE Fiscal Year 2018-19 2017 Legislative Session

Office	Office of State Auditor							
Budget Code 13300		13300 Base Legislative Changes		e Changes_	Revised			
Fund Code	Fund Name	Total Requirements	Net Appropriation	Receipts	Total Requirements			
1110	Administration	23.00	-	-	23.00			
1210	Field Audit Division	143.00	(3.00)	-	140.00			
Total F	TE	166.00	(3.00)	-	163.00			

(18.0) Auditor

(GENERAL FUND			
Rec	ommended Base Budget	FY 17-18 \$13,379,738		FY 18-19 \$13,379,738	Ī
	Legislative Changes				
Res	serve for Salaries and Benefits				
	Compensation Increase Reserve Fund Code: N/A	\$182,934	R	\$182,934	R
	Provides funding for a salary increase equal to the greater of 1.5% of an employee's base salary or \$750. Total revised net appropriations for State and local employee salaries are \$12 billion in FY 2017-18 and \$12.2 billion in FY 2018-19.				
	State Retirement Contributions Fund Code: N/A	\$34,175	R	\$158,533	R
	Increases the State's contribution for members of the Teachers' and State Employees' Retirement System (TSERS) to fund the actuarially determined contribution and increased retiree medical premiums supported by the General Fund for the 2017-19 fiscal biennium. The revised net General Fund appropriation for TSERS statewide is \$1.7 billion in FY 2017-18 and \$1.8 billion in FY 2018-19, an increase of \$33.5 million for FY 2017-18 and \$169.6 million for FY 2018-19.				
	State Health Plan Fund Code: N/A	\$24,990	R	\$52,955	R
	Provides additional funding to continue health benefit coverage for enrolled active employees supported by the General Fund for the 2017-19 fiscal biennium. The revised net General Fund appropriation for enrolled active employees statewide is \$1.5 billion in FY 2017-18 and FY 2018-19, an increase of \$52.2 million for FY 2017-18 and \$110.7 million for FY 2018-19.				
Field	Audit Division				
	Subject Matter Experts Fund Code: 1210	\$250,000	R	\$250,000	R
	Provides an additional \$250,000 for the use of subject matter experts during auditing work. The revised net appropriation for Financial/Audit Services is \$1.0 million in each year of the biennium.				

(18.0) Auditor Page J 133

Senate Appropriations Committee on General Government/Information Technology

	FY 17-18		FY 18-19	
Field Audit Division				
84 Vacant Position Eliminations Fund Code: 1210	(\$286,715)	R	(\$286,715)	R
Eliminates 3 positions, including the related salaries and benefits, that have been vacant longer than 6 months.	-3.00		-3.00	
6008980 Assistant State Auditor 6008864 Assistant State Auditor 6008862 Assistant State Auditor				
The revised net appropriation for the Office of the State Auditor is \$13.6 million in FY 2017-18 and \$13.7 million FY 2018-19.				
Total Legislative Changes	\$205,384	R	\$357,707	R
Total Position Changes	-3.00		-3.00	
Revised Budget	\$13,585,122		\$13,737,445	

Transportation Section K



Department of Transportation Budget Code 84210

Highway Fund Budget ¹										
		FY 2017-18		FY 2018-19						
Base Budget										
Requirements	\$	7,245,197,068	\$	7,237,942,131						
Receipts	\$	5,236,376,809	\$	5,229,096,914						
Net Appropriation	\$	2,008,820,259	\$	2,008,845,217						
Legislative Changes										
Requirements	\$	197,176,182	\$	258,048,314						
Receipts	\$	14,750,000	\$	14,830,500						
Net Appropriation	\$	182,426,182	\$	243,217,814						
Revised Budget										
Requirements	\$	7,442,373,250	\$	7,495,990,445						
Receipts	\$	5,251,126,809	\$	5,243,927,414						
Net Appropriation	\$	2,191,246,441	\$	2,252,063,031						
	Hi	ghway Fund FTE								
	- 									
Base Budget		12,316.00		12,316.00						

(387.00)

11,929.00

(386.00)

Legislative Changes

Revised Budget

¹ The Base Budget and Revised Budget amounts include duplicate receipt-supported fund codes for field operations, grant programs, and equipment established pursuant to S.L. 2011-145, Section 28.2. The revised FY 2017-18 budget without the inclusion of these duplicate fund codes is \$3,363,859,248 in requirements, \$1,172,612,807 in receipts, and \$2,191,246,441 in net appropriation. The revised FY 2018-19 budget net of duplicate receipts is \$3,417,476,443 in requirements, \$1,165,413,412 in receipts, and \$2,252,063,031 in net appropriation.

Department of Transportation	1								
Budget Code 84210		Base Budget		ه ا	gislative Chang	188		Revised Budget	
		Buoo Buugot			giolativo oriani			Novioca Baagot	l
Fund			Net			Net			Net
Code Fund Name	Requirements	Receipts	Appropriation	Requirements	Receipts	Appropriation	Requirements	Receipts	Appropriation
0001 Board of Transportation	79,834		79,834	-	-	-	79,834	•	79,834
0002 Communications	1,792,975	-	1,792,975	-	-	-	1,792,975	-	1,792,975
0006 Legal - Attorney General Staff	1,425,655	-	1,425,655	-	-	-	1,425,655	-	1,425,655
0007 Administration - Secretary	3,081,458	139,700	2,941,758	-	-	-	3,081,458	139,700	2,941,758
0177 Computer Systems	386,728	386,728	-	-	-	-	386,728	386,728	-
1096 Strategic Prioritization - Office of Transportation - Administration	179,446	-	179,446	-	-	-	179,446	-	179,446
1104 Governance Office - Admin	645,574	-	645,574	-	-	-	645,574	-	645,574
7011 Inspector General	2,539,045	697,922	1,841,123	-	-	-	2,539,045	697,922	1,841,123
7015 Human Resources	4,527,752	-	4,527,752	-	-	-	4,527,752	-	4,527,752
7020 Financial	9,794,920	4,226,752	5,568,168	3,800,000	-	3,800,000	13,594,920	4,226,752	9,368,168
7025 Information Technology	58,389,153	6,569,209	51,819,944	2,070,914	-	2,070,914	60,460,067	6,569,209	53,890,858
7030 Administrative Support Services	12,718,196	-	12,718,196	-	-	-	12,718,196	-	12,718,196
7031 Facilities Management	8,328,625	1,323,598	7,005,027	-	-	-	8,328,625	1,323,598	7,005,027
ADMINISTRATION- DOT	103,889,361	13,343,909	90,545,452	5,870,914	-	5,870,914	109,760,275	13,343,909	96,416,366
						T			T
0055 Chief Engineer	823,334	-	823,334	-	-	-	823,334	-	823,334
0056 Deputy Chief Engineer of Operations	847,085	-	847,085	-	-	-	847,085	-	847,085
0064 Director of Preconstruction			-	-	-	-			-
0149 Transportation Mobility and Safety	5,476,639	5,476,639	-	-	-	-	5,476,639	5,476,639	-
0178 Project Development and Environmental Analysis	901,876	901,876	-	-	-	-	901,876	901,876	-
0179 PDE Engineer Trainee Program	-		-	-	-	-	-	-	-
1018 Chief Engineer DOH Special Projects	364,066	364,066	-	-	-	-	364,066	364,066	-
1065 Utilities Unit - Administration	307,055	307,055	-	-	-	-	307,055	307,055	-
1067 Materials and Tests Unit	1,074,979	1,074,979	-	-	-	-	1,074,979	1,074,979	-
1069 Roadside Environmental Unit	2,452,868	-	2,452,868	-	-	-	2,452,868	-	2,452,868
1070 Construction Unit	634,892	634,892	-	-	-	-	634,892	634,892	-
1078 Office of Civil Rights Admin	334,373	334,373	-	-	-	-	334,373	334,373	-
1129 Office of Civil Rights	378,698	378,698		-	-	-	378,698	378,698	-
1130 Office of Civil Rights	787,724	-	787,724	-	-	-	787,724	-	787,724
1186 Structure Management	335,069	335,069	-	-	-	-	335,069	335,069	-
1201 Division 1 - Right of Way Administration	49,286	49,286	-	-	-	-	49,286	49,286	-
1202 Division 2 - Right of Way Administration	50,137	50,137	-	-	-	-	50,137	50,137	-
1203 Division 3 - Right of Way Administration	60,685	60,685	-	-	-	-	60,685	60,685	-
1204 Division 4 - Right of Way Administration	51,774	51,774	-	-	-	-	51,774	51,774	-
1205 Division 5 - Right of Way Administration	62,781	62,781	-	-	-	-	62,781	62,781	-
1206 Division 6 - Right of Way Administration	52,884	52,884	-	-	-	-	52,884	52,884	-
1207 Division 7 - Right of Way Administration			-		-	-			
1208 Division 8 - Right of Way Administration	47,596	47,596	-	-	-	-	47,596	47,596	-
1209 Division 9 - Right of Way Administration	109,227	109,227	-	-	-	-	109,227	109,227	-
1210 Division 10 - Right of Way Administration	46,765	46,765	-	-	-	-	46,765	46,765	-
1211 Division 11 - Right of Way Administration	52,593	52,593	-	-	-	-	52,593	52,593	-
1212 Division 12 - Right of Way Administration	41,667	41,667	-	-	-	-	41,667	41,667	-
1213 Division 13 - Right of Way Administration	45,491	45,491	-	-	-	-	45,491	45,491	-
1214 Division 14 - Right of Way Administration	52,133	52,133	-	-	-	-	52,133	52,133	-
1256 Program Development - Administration	1,561,390	1,561,390		-	-	-	1,561,390	1,561,390	-
1272 Program Development - HF Admin	69,715	-	69,715	-	-	-	69,715	-	69,715
7070 Transportation Planning Program	168,244	168,244	-	750,000	-	750,000	918,244	168,244	750,000

Base Budget Receipts Appropriation Requirements Receipts Receipts Receipts Appropriation Requirements Receipts Receipts Receipts Appropriation Requirements Receipts Receipts Appropriation Requirements Receipts Appropriation Requirements Receipts Receipts Appropriation Requirements Receipts Appropriation Receipts Appropriation Receipts Appropriation Ap	Department of Transportation				1							
Processor Proc	<u> </u>		Base Budget		Legislative Changes		ies		Revised Budget			
Code Fund Name Requirements Receipts Appropriation Requirements Receipts Receipts Appropriation Requirements Receipts Appropriation Receipts Appropriation Requirements Receipts Appropriation Requirements Receipts Appropriation Requirements Receipts Appropriation Receipts Appropriation Requirements Receipts Appropriation Receipts Appropriation Receipts Appropriation				NI-4		9.0.0				NI-4		
1,587,766		Requirements	Receipts		Requirements	Receipts		Requirements	Receipts			
1,798,170 1,79		·	•				-	·	· ·			
1,738,523							_					
7095 Division 4										1,738,523		
1,835,321							+			1,643,843		
1705 Division 6										1,835,321		
1115 Division 7						-	_		-	1,720,353		
1715 Division 8							_			1,818,700		
1,599,278			-		_	-	_		-	1,533,563		
1725 Division 10				11						1,599,278		
1,451,895 . . 1,451,895 . . 1,451,895 							_			2,130,501		
1,450,420 1,45			-		_	_	-		_	1,451,895		
1,396,517 1,396,517 1,396,517 1,396,517 1,396,517 1,396,517 1,396,517 1,396,517 1,396,517 1,396,517 1,396,517 1,396,517 1,396,517 1,396,517 1,593,918			_		_	_	-		_	1,450,420		
7.145 Division 14			-		- 1	-	-	, , -	-	1,396,517		
1.560,490 1.560,490 1.560,490 1.560,490 1.560,490			-		-	-	-		-	1,753,918		
Vistor Vision V			1.560.490		-	-	-		1.560.490	-		
Tiss Technical Services - Administration		-	-	-	-	-	-	-	-	-		
1,059,855 - - - - - - - - -		5,227,881	4,830,782	397,099	-	-	-	5,227,881	4,830,782	397,099		
3.274_193 580_944 2,693_249	7175 Field Operations Support		-	1,059,855	-	-	-			1,059,855		
3274,193 580,944 2,693,249 - - 3,274,193 580,944 2,693,249 - - 3,274,193 580,944 2,693,279 - 2,619,608 2,6	7176 State Asset Management	1,591,588	40,000	1,551,588	-	-	-	1,591,588	40,000	1,551,588		
ADMINISTRATION-DOH			580,944		-	-	-		580,944	2,693,249		
ADMINISTRATION-DOH	7190 Right of Way - Administration	2,619,608	2,619,608	-	-	-	-	2,619,608	2,619,608	· -		
Test Construction - Public Service Roads	ADMINISTRATION- DOH	55,924,348	21,892,124	34,032,224	750,000	-	750,000	56,674,348	21,892,124	34,782,224		
Test Construction - Public Service Roads					ļ.,,		1					
12,100,000 - 12,100,000 - 12,100,000 - - 12,100,000 - 12,100,000 - 12,100,000 - 12,100,000 - 12,000,000 - 12,000,000 - 12,000,000							-	12,000,000		12,000,000		
Table Construction - Contingency 12,000,000 - 12,000,000 - - - - 12,000,000 - 12,000,000 - 12,000,000 - 12,000,000 - 12,000,000 - 12,000,000 - 12,000,000 - - - - - - - - -								-		<u> </u>		
Division of Small Urban Construction 2,500,000 - 2,500,000 - 2,500,000 - 2,500,000												
Reserve - General Maintenance 463,365,911 - 463,365,911	7818 Construction - Contingency							12,000,000				
Mobility/Modernization Program								-		-		
CONSTRUCTION		4,036,171		4,036,171				-		-		
Nation N		- 44 250 070		44 250 070								
7821 Maintenance - Primary - <td>CONSTRUCTION</td> <td>44,359,878</td> <td>-</td> <td>44,359,878</td> <td>31,740,122</td> <td></td> <td>31,740,122</td> <td>76,100,000</td> <td>-</td> <td>76,100,000</td>	CONSTRUCTION	44,359,878	-	44,359,878	31,740,122		31,740,122	76,100,000	-	76,100,000		
7822 Maintenance - Secondary - </td <td>0934 Reserve - General Maintenance</td> <td>463,365,911</td> <td>-</td> <td>463,365,911</td> <td>(142,636,175)</td> <td>-</td> <td>(142,636,175)</td> <td>320,729,736</td> <td>-</td> <td>320,729,736</td>	0934 Reserve - General Maintenance	463,365,911	-	463,365,911	(142,636,175)	-	(142,636,175)	320,729,736	-	320,729,736		
7824 Contract Resurfacing 498,432,709 - 498,432,709 (10,000,000) - (10,000,000) 488,432,709 - 488,432,779 7839 Bridge Program 242,578,738 - 242,578,738 38,580,000 - 38,580,000 281,158,738 - 281,158,73 Bridge Preservation - - - 80,000,000 - 80,000,000 80,000,000 - 80,000,000 - 80,000,000 - 80,000,000 - 80,000,000 - 104,000,000 - <t< td=""><td>7821 Maintenance - Primary</td><td>-</td><td>-</td><td>-</td><td>-</td><td>-</td><td>-</td><td>-</td><td>-</td><td>-</td></t<>	7821 Maintenance - Primary	-	-	-	-	-	-	-	-	-		
7839 Bridge Program 242,578,738 - 242,578,738 33,580,000 - 33,580,000 281,158,738 - 281,000,000 - 80,000,000 - 80,000,000 - 80,000,000 - 104,000,000 - 104,000,000 - 104,000,000 - 104,000,000 - 104,000,000 - 104,000,000 - 104,000,000 - 104,000,000 - 104,000,000 -	7822 Maintenance - Secondary	-	-	-	-	-	-	-	=	-		
Bridge Preservation	7824 Contract Resurfacing	498,432,709	-	498,432,709	(10,000,000)	-	(10,000,000)	488,432,709	-	488,432,709		
Roadside Environmental - - 104,000,000	7839 Bridge Program	242,578,738	-	242,578,738	38,580,000	-	38,580,000	281,158,738	-	281,158,738		
7841 Pavement Preservation 85,161,756 - 85,161,756 30,000,000 - 30,000,000 115,161,756 - 113,89,482,939 - 1389,482,939 - 1,389,482,939 - 1,389,482,939 - 1,389,482,939 - 1,389,482,939 - - - - - - - - - - - - - - - <t< td=""><td>Bridge Preservation</td><td></td><td>-</td><td>-</td><td>80,000,000</td><td>-</td><td>80,000,000</td><td>80,000,000</td><td>-</td><td>80,000,000</td></t<>	Bridge Preservation		-	-	80,000,000	-	80,000,000	80,000,000	-	80,000,000		
MAINTENANCE 1,289,539,114 - 1,289,539,114 99,943,825 - 99,943,825 1,389,482,939 - 1,389,482,939 7827 FHWA Construction 886,489,400 886,489,400 - - - - 886,489,400 886,489,400 - PLANNING & RESEARCH 886,489,400 886,489,400 - - - - 886,489,400 886,489,400 - 7832 OSHA Program 358,030 - 358,030 - - - - 358,030 - 358,030 - - - - - 358,030 - 358,030 - - - - - - 358,030 - - - - - - - - 358,030 - <						-				104,000,000		
7827 FHWA Construction					30,000,000	-	30,000,000		-	115,161,756		
PLANNING & RESEARCH 886,489,400 886,489,400 - - - - 886,489,400 886,489,400 - 7832 OSHA Program 358,030 - 358,030 - - - 358,030 - 358,030 - 358,030 - 358,030 - 358,030 - 358,030 - 358,030 - 358,030 - - - - - - - 358,030 - <td>MAINTENANCE</td> <td>1,289,539,114</td> <td>-</td> <td>1,289,539,114</td> <td>99,943,825</td> <td>-</td> <td>99,943,825</td> <td>1,389,482,939</td> <td>-</td> <td>1,389,482,939</td>	MAINTENANCE	1,289,539,114	-	1,289,539,114	99,943,825	-	99,943,825	1,389,482,939	-	1,389,482,939		
PLANNING & RESEARCH 886,489,400 886,489,400 - - - - 886,489,400 886,489,400 - 7832 OSHA Program 358,030 - 358,030 - - - 358,030 - 358,030 - 358,030 - 358,030 - 358,030 - 358,030 - 358,030 - 358,030 - - - - - - - 358,030 - <td>7927 EHWA Construction</td> <td>996 490 400</td> <td>996 490 400</td> <td></td> <td>1</td> <td></td> <td></td> <td>996 490 400</td> <td>996 490 400</td> <td></td>	7927 EHWA Construction	996 490 400	996 490 400		1			996 490 400	996 490 400			
7832 OSHA Program 358,030 - 358,030										-		
		880,489,400	000,489,400	-	-	-	-	000,489,400	000,489,400	-		
	7832 OSHA Program	358.030	-	358,030	- 1	-	-	358,030	-	358,030		
			-	,	-	-	-		-	358,030		

Budget Code Part	Department of Transportation										
Prod Part			Rase Rudget		Le	gislative Chang	nes		Revised Budget		
Requirements Recuirements Recuirements Recuirements Requirements Recuirements Recu			Dasc Daaget		<u> </u>	gisiative oriang			itevisca Baaget		
Table		Dto	Descipto		D	D into		Di	Descipto		
STATE AUT O MUNICIPALITIES	Code Fund Name	Requirements	Receipts	Appropriation	Requirements	Receipts	Appropriation	Requirements	Receipts	Appropriation	
STATE AUT O MUNICIPALITIES	7000 00 / 411 15 1	4.47.500.000		447.500.000				4.47.500.000		4.47.500.000	
174,032 724,							_				
0036 Public Transportation 434,522	STATE AID TO MUNICIPALITIES	147,500,000	-	147,500,000	- 1	-	-	147,500,000	-	147,500,000	
0036 Public Transportation 434,522	0035 Bicycle Program	724 032		724 032		_	1 _	724 032	_	724 032	
1,000 1,00							-				
0337 Rail Division		- /		- /			250,000				
Rail Equipment Overhoud			, ,		· · · · · · · · · · · · · · · · · · ·		-				
Rail Equipment Overhalar		- /	4.247.816	- /	1.597.200	_	1,597,200	- /	4.247.816	- /	
7830 Airports Program 66,517.417 20,000,000 46,517.417 45,700,000 - 45,700,000 112,217.417 20,000,000 92,217.417 74,000 74,	Rail Equipment Overhaul	-	-			-			-	4,643,000	
1,302,269	0041 Aeronautics	2,299,073	203,717	2,095,356	· -	-	-	2,299,073	203,717	2,095,356	
MULT-MODAL 28,994,498 64,977,564 224,016,934 52,199,200 - 52,199,200 34,1146,698 26,907,564 276,207,134 276,207,207,207,207,207,207,207,207,207,207	7830 Airports Program	66,517,417	20,000,000	46,517,417	45,700,000	-	45,700,000	112,217,417	20,000,000	92,217,417	
MuLT-MODAL 288,994,498 64,977,564 224,016,934 52,190,200 - 52,190,200 341,184,698 64,977,564 276,207,134 255,367 -	7040 Ferry Administration	1,302,269		1,302,269		-	-	1,302,269		1,302,269	
Overline	7825 Ferry Operations	46,181,106	2,500,000	43,681,106	-	-	-	46,181,106	2,500,000	43,681,106	
13,500,000 13,	MULTI-MODAL	288,994,498	64,977,564	224,016,934	52,190,200	-	52,190,200	341,184,698	64,977,564	276,207,134	
13,500,000 13,											
GOVERNOR'S HIGHWAY SAFETY PROGRAM	0042 Governor's Highway Safety Program						-			255,367	
11,128,541 - - - - - - - - -	7828 Governor's Highway Safety Program							, ,		-	
Motor Vehicle Exhaust Emissions	GOVERNOR'S HIGHWAY SAFETY PROGRAM	14,010,734	13,755,367	255,367	-	-	-	14,010,734	13,755,367	255,367	
Motor Vehicle Exhaust Emissions	0040 Daires Lieuwaisa						1				
100 Month 100 10										11 120 541	
1055 DMV Pield Services 97,575,917 18,216,647 79,359,270 4,210,000 - 4,210,000 101,785,917 18,216,647 83,569,270 100								, ,			
Topic Mode Processing Services 18,028,848 8,187,019 9,841,829 2,430,377 - 2,430,377 20,459,225 8,187,019 12,272,206 15,887,669 759,748 15,127,21 15,887,669 759,748 15,127,921 15,887,669 759,748 15,127,921 15,887,669 759,748 15,127,921		1	,		,		,	-, -,	,		
15,887,669 759,748 15,127,921 - - - 15,887,669 759,748 15,127,921 - - - 15,887,669 759,748 15,127,921 147,291,355 27,174,414 120,116,941 7,140,377 - 7,140,377 154,431,732 27,174,414 127,257,318 127,257,31											
DIVISION OF MOTOR VEHICLES 147,291,355 27,174,414 120,116,941 7,140,377 - 7,140,377 154,431,732 27,174,414 127,257,318					<u> </u>		, ,	, ,			
Department of Revenue - International Registration Plan 232,060 - 232,060 - - - 232,060 - 232,060 - 232,060 - 232,060 - 232,060 - 232,060 - 232,060 - 232,060 - 232,060 - 232,060 - 232,060 - 232,060 - 232,060 - 232,060 - 232,060 - - - 5,351,999 - - 5,351,999 - 5,351,999 - 5,351,999 - 5,351,999 - - 5,056,503 - 5,056,503 - 5,056,503 - 5,056,503 - 5,056,503 - 5,056,503 - 5,056,503 - - 5,056,503 - 5,056,503 - 5,056,503 - 5,056,503 - 5,056,503 - 5,056,503 - - 5,056,503 - 5,056,503 - - 5,056,503 - 5,056,503 - - 5,056,503 - - 5,056,503 - - 5,056,503 - - 5,056,503 - - 5,056,503 - - 5,056,503 - - 5,056,503 - - 5,056,503 - - - 5,056,503 - - - 5,056,503 - - - 5,056,503 - - - 5,056,503 - - - 5,056,503 - - - 5,056,503 - - - - - - - - -					7.140.377	-	7.140.377				
Department of Agriculture - Gasoline Inspection Fee 5,351,999 - 5,		,=,,		120,110,011	.,,		1,110,011	10 1, 10 1,10 = [121,221,212	
Department of Revenue - Gasoline Tax Collections 5,056,503 - 5,056	0852 Department of Revenue - International Registration Plan	232,060	-	232,060	-	-	-	232,060	-	232,060	
0865 DHHS - Chemical Testing 569,753 - 569,753 - - - 569,753 - 569,753 0889 Office of State Budget and Management - Civil Penalty 59,025,029 59,025,029 - - - 59,025,029 59,025,029 - - 505,399 - - 505,399 - 505,399 - - 505,399 - 505,399 - - 505,399 - 505,399 - - 505,399 - 505,399 - - 505,399 - 505,399 - - 505,399 - 505,399 - - 505,816 - 56,816 - 56,816 - - - 56,816 - 56,816 - - - 2,123,200 - 2,123,200 - - - - 2,123,200 - 158,000 - 158,000 - 158,000 - 158,000 - 158,000 - 158,000 -	0862 Department of Agriculture - Gasoline Inspection Fee	5,351,999	-	5,351,999	-	-	-	5,351,999	-	5,351,999	
0889 Office of State Budget and Management - Civil Penalty 59,025,029 59,025,029 - - - 59,025,029 59,025,029 - 0893 Office of State Controller - Best Shared Services 505,399 - - - - - 505,399 - 505,399 - 505,399 - - - - 505,399 - 505,399 - - - - - 505,399 - 505,399 - - - - 505,399 - 505,399 - - 56,816 - 56,816 - - - - - - 505,399 - - - - 505,399 -	0864 Department of Revenue - Gasoline Tax Collections	5,056,503	-	5,056,503	-	-	-	5,056,503	-	5,056,503	
0893 Office of State Controller - Best Shared Services 505,399 - 505,399 - - - - 505,399 - 505,399 - 505,399 - 505,399 - 505,399 - 505,399 - 505,399 - 505,399 - 505,399 - 505,399 - - 56,816 - 56,816 - 56,816 - 56,816 - 56,816 - 56,816 - 56,816 - 56,816 - 56,816 - 2,123,200 - 2,123,200 - 2,123,200 - 2,123,200 - 158,000 158,000 158,000 158,000 158,000 158,000 158,000 73,078,759 59,025,029 13,895,730 158,000 - 158,000 73,078,759 59,025,029 14,053,730 0868 General Fund - Sales Tax Exemption - - - - - - - - - - - - - -		569,753	-	569,753	-	-	-	569,753	-	569,753	
1260 State Ethics Commission 56,816 - 56,816			59,025,029		-	-	-		59,025,029		
7834 Motor Carrier Safety 2,123,200 - 2,123,200 - - - 2,123,200 - 2,123,200 0878 Local Fire Protection Funds- DOT Facilities - - - 158,000 - 158,000 158,000 158,000 158,000 158,000 158,000 158,000 73,078,759 59,025,029 14,053,730 158,000 - 158,000 73,078,759 59,025,029 14,053,730 158,000 - 158,000 73,078,759 59,025,029 14,053,730 158,000 - <t< td=""><td></td><td></td><td>-</td><td></td><td></td><td>-</td><td>-</td><td></td><td>-</td><td></td></t<>			-			-	-		-		
North Carolina State Ports Authority North Carolina S				,							
OTHER STATE AGENCIES 72,920,759 59,025,029 13,895,730 158,000 - 158,000 73,078,759 59,025,029 14,053,730 158,000 - 158,000 73,078,759 59,025,029 14,053,730 158,000 - 158,000 - 158,		2,123,200		, ,					-		
0868 General Fund - Sales Tax Exemption -		-							50 005 000		
1165 General Fund - Highway Patrol	OTHER STATE AGENCIES	72,920,759	59,025,029	13,895,730	158,000	-	158,000	/3,0/8,/59	59,025,029	14,053,730	
1165 General Fund - Highway Patrol	0969 Canaral Fund Calaa Tay Evamption	- 			+		1	ı			
TRANSFER TO GENERAL FUND					<u> </u>						
0869 Reserve - Global TransPark 750,000 - 750,000 - 400,000 - 400,000 1,150,000 - 1,150,000 1288 North Carolina State Ports Authority 35,000,000 - 35,000,000 - (35,000,000) - - - -											
1288 North Carolina State Ports Authority 35,000,000 - 35,000,000 - (35,000,000) - (35,000,000)	I TARIOI EN TO GENERAL FUND	- 	<u> </u>	<u> </u>	 	<u> </u>	-	-	<u> </u>	-	
1288 North Carolina State Ports Authority 35,000,000 - 35,000,000 - (35,000,000) - (35,000,000)	0869 Reserve - Global TransPark	750 000		750 000	400 000		400,000	1 150 000		1 150 000	
								-,100,000		-, 100,000	
							(,,,	1,150,000		1,150,000	
		,,		,,			. ,	,,		,,	

Department of Transportation									
Budget Code 84210		Base Budget		۵۱.	gislative Chang	201		Revised Budget	
		Dasc Daaget			gisiative Oriang			Revised Badget	
Fund	Dt	Descipto	Net	D (-	D into	Net	Bt	D into	Net
Code Fund Name	Requirements	Receipts	Appropriation	Requirements	Receipts	Appropriation	Requirements	Receipts	Appropriation
0871 Employer's Contribution - Retirement	266,525	-	266,525	996,928	-	996,928	1,263,453	-	1,263,453
0873 Legislative Salary Increases	1,327,923	-	1,327,923	7,293,491	-	7,293,491	8,621,414	-	8,621,414
0875 Legislative Salary Increases-Compensation Bonus	-	-	-	-	-	-	-	-	-
0877 Stormwater Management	500,000	-	500,000	-	-	-	500,000	-	500,000
0878 State Fire Protection Grant Fund	-	-	-	-	-	-		-	
0881 Consolidated Call Center	556,074	-	556,074	-	-	-	556,074	-	556,074
0882 Reserve - Visitor Center	400,000	400,000	-	-	-	-	400,000	400,000	<u> </u>
0885 Reserve - State Employee Medical Plan	884,311	-	884,311	1,325,625	-	1,325,625	2,209,936	-	2,209,936
0933 Reserve - Minority Contractor Development	150,000	-	150,000	-	-	-	150,000	-	150,000
0937 Reserve - Administration Reduction	(2,064,244)	-	(2,064,244)	-	-	-	(2,064,244)	-	(2,064,244)
1289 Workers' Compensation Adjustment Reserve	6,830,000		6,830,000	-	-		6,830,000	-	6,830,000
OTHER RESERVES	8,850,589	400,000	8,450,589	9,616,044	-	9,616,044	18,466,633	400,000	18,066,633
0892 GARVEE Bond Redemption	70,805,000	70,805,000	-	-	_	_	70,805,000	70,805,000	_
DEBT SERVICE	70,805,000	70,805,000	-	-			70,805,000	70,805,000	-
DEBT SERVICE	70,005,000	70,805,000	-	- 1	-	-	70,000,000	70,005,000	-
7826 Capital Improvements	_		_	9,616,700		9,616,700	9,616,700		9,616,700
CAPITAL IMPROVEMENTS	-		-	9,616,700	<u>-</u>	9,616,700	9,616,700		9,616,700
CAFITAL IMPROVEMENTS	-		<u>-</u>	9,010,700		9,010,700	9,010,700	-	9,010,700
0704 Legal - Field	8,236,182	8,236,182	-	-		_	8,236,182	8,236,182	-
0714 Engineer Trainee Program	4,138,739	4,138,739	-	_	-	_	4,138,739	4,138,739	-
0720 Governor's Highway Safety Program	21,424,686	21,424,686	_	-	_	_	21,424,686	21,424,686	-
1017 Director of Preconstruction - Field			-	-	-	_	- 1,121,000		_
1020 Utilities Unit - Engineering and Encroachments	4,292,549	4,292,549	-	-	-	_	4,292,549	4,292,549	_
1066 Utilities Unit - Field	63,661,088	63,661,088	-	-	-	-	63,661,088	63,661,088	-
1068 Materials and Tests - Field	28,672,182	28,672,182	-	-	-	-	28,672,182	28,672,182	-
1071 Construction Unit - Field	3,840,643	3,840,643	-	-	-	-	3,840,643	3,840,643	-
1080 Roadside Environmental Unit - SW Field	7,257,152	7,257,152	-	-	-	-	7,257,152	7,257,152	-
1081 Office of Civil Rights - Field	3,029,089	3,029,089		-	-	-	3,029,089	3,029,089	
1087 Safe Routes to School - Field	2,322,449	2,322,449	-	-	-	-	2,322,449	2,322,449	-
1088 Public Information - Field	745,717	745,717	-	-	=	-	745,717	745,717	-
1097 Strategic Prioritization - Office of Transportation - Field	1,661,922	1,661,922	-	-	-	-	1,661,922	1,661,922	-
1098 HR Talent Management - Field	357,756	357,756	-	-	-	-	357,756	357,756	-
1099 Governance Office - Field	672,680	672,680	-	-	-	-	672,680	672,680	-
1111 Inspector General - Field	-	-	-	-	-	-	-	-	-
1112 State Road Maintenance - Field	6,623,093	6,623,093	-	-	-	-	6,623,093	6,623,093	-
1136 State Road Maintenance - Field	1,847,198	1,847,198	-	-	-	-	1,847,198	1,847,198	-
1255 Performance Metrics Management	175,264	175,264	-	-	-	-	175,264	175,264	,
1258 Program Development - Field	9,050,749	9,050,749	-	-	-	-	9,050,749	9,050,749	-
7200 01 Field	62,729,829	62,729,829	-	-	-	-	62,729,829	62,729,829	-
7235 02 Field	66,745,541	66,745,541	-	-	-	-	66,745,541	66,745,541	-
7265 03 Field	106,820,091	106,820,091	-	-	-	-	106,820,091	106,820,091	-
7295 04 Field	67,274,000	67,274,000		-	-	-	67,274,000	67,274,000	
7325 05 Field	93,102,008	93,102,008		-	-	-	93,102,008	93,102,008	
7355 06 Field	74,468,457	74,468,457	-	-	-	-	74,468,457	74,468,457	-
7385 07 Field	95,941,616	95,941,616		-	-	-	95,941,616	95,941,616	
7415 08 Field	73,995,420	73,995,420	-	-	-	-	73,995,420	73,995,420	-

Department of Transportation										
Budget Code 84210		Base Budget		<u>Le</u>	gislative Chang	<u>es</u>	Revised Budget			
Fund Code Fund Name	Requirements	Receipts	Net Appropriation	Requirements	Receipts	Net Appropriation	Requirements	Receipts	Net Appropriation	
7445 09 Field	128,469,813	128,469,813	-	-	-	-	128,469,813	128,469,813	-	
7470 10 Field	124,994,869	124,994,869	-	-	-	-	124,994,869	124,994,869	-	
7500 11 Field	103,246,606	103,246,606	-	-	-	-	103,246,606	103,246,606	-	
7530 12 Field	79,712,234	79,712,234	-	-	-	-	79,712,234	79,712,234	-	
7555 13 Field	72,147,258	72,147,258	-	-	-	-	72,147,258	72,147,258	-	
7580 14 Field	75,729,519	75,729,519	-	-	-	-	75,729,519	75,729,519	-	
7610 IT - Field	43,838,553	43,838,553	-	-	-	-	43,838,553	43,838,553	-	
7615 Ferry	52,415,641	52,415,641	-	-	-	-	52,415,641	52,415,641	-	
7620 Facilities Management and Operations Support	17,087,736	17,087,736	-	-	-	-	17,087,736	17,087,736	-	
7625 Preconstruction Design - Field	55,894,338	55,894,338	-	-	-	-	55,894,338	55,894,338	-	
7626 Technical Services - Field	98,542,690	98,542,690	-	-	-	-	98,542,690	98,542,690	-	
7627 Structure Management - Field	41,420,694	41,420,694	-	-	-	-	41,420,694	41,420,694	-	
7665 Construction Materials - Field	1,665,268	1,665,268	-	-	-	-	1,665,268	1,665,268	-	
7671 Traffic Mobility and Safety	40,701,592	40,701,592	-	-	-	-	40,701,592	40,701,592	-	
7675 Right of Way - Field	22,513,596	22,513,596	-	-	-	-	22,513,596	22,513,596	-	
7685 Transportation Planning Program - Field	27,746,288	27,746,288	-	750,000	750,000	-	28,496,288	28,496,288	-	
7690 IT Group	26,288,315	26,288,315	-	-	-	-	26,288,315	26,288,315	-	
7695 Project Development and Environmental Analysis - Field	67,153,485	67,153,485	-	-	-	-	67,153,485	67,153,485	-	
7700 Construction and Maintenance - Field	1,686,802,651	1,686,802,651	-	-	-	-	1,686,802,651	1,686,802,651	-	
7705 Grants - Field	339,572,512	339,572,512	-	-	-	-	339,572,512	339,572,512	-	
7710 Equipment and Inventory Unit	163,484,244	163,484,244	-	-	-	-	163,484,244	163,484,244	-	
FIELD OPERATIONS	4,078,514,002	4,078,514,002	-	750,000	750,000	-	4,079,264,002	4,079,264,002	-	
Department-wide Items										
Vacant Positions	-	-	-	14.000.000	14,000,000	_	14.000.000	14.000.000	-	
DEPARTMENT-WIDE ITEMS	-	-	-	14,000,000	14,000,000	-	14,000,000	14,000,000	-	
Total	\$ 7,245,197,068	\$ 5,236,376,809	\$ 2,008,820,259	\$ 197,176,182	\$ 14,750,000	\$ 182,426,182	\$ 7,442,373,250	\$ 5,251,126,809	\$ 2,191,246,441	
Total (excluding duplicate receipt-supported fund codes)	\$ 3,166,683,066	\$ 1.157.862.807	\$ 2.008.820.259	\$ 197,176,182	\$ 14.750,000	\$ 182,426,182	\$ 3,363,859,248	\$ 1.172.612.807	\$ 2,191,246,441	

Department of Transportation									
Budget Code 84210		Base Budget		ه ا	gislative Chang	165		Revised Budget	
		Buoo Buugot			giolativo Oriang			Rovidou Buugot	l
Fund			Net			Net			Net
Code Fund Name	Requirements	Receipts	Appropriation	Requirements	Receipts	Appropriation	Requirements	Receipts	Appropriation
0001 Board of Transportation	79,834		79,834	-	-	-	79,834	-	79,834
0002 Communications	1,792,975	-	1,792,975	-	=	-	1,792,975	-	1,792,975
0006 Legal - Attorney General Staff	1,425,655	-	1,425,655	-	=	-	1,425,655	-	1,425,655
0007 Administration - Secretary	3,081,458	139,700	2,941,758	-	=	-	3,081,458	139,700	2,941,758
0177 Computer Systems	386,728	386,728	-	-	=	-	386,728	386,728	-
1096 Strategic Prioritization - Office of Transportation - Administration	179,446	-	179,446	-	=	-	179,446	-	179,446
1104 Governance Office - Admin	645,574	-	645,574	-	-	-	645,574	-	645,574
7011 Inspector General	2,539,045	697,922	1,841,123	-	=	-	2,539,045	697,922	1,841,123
7015 Human Resources	4,527,752	-	4,527,752	-	=	-	4,527,752	-	4,527,752
7020 Financial	9,794,920	4,226,752	5,568,168	3,880,500	80,500	3,800,000	13,675,420	4,307,252	9,368,168
7025 Information Technology	58,414,111	6,569,209	51,844,902		-	-	58,414,111	6,569,209	51,844,902
7030 Administrative Support Services	12,718,196	-	12,718,196	-	-	-	12,718,196	-	12,718,196
7031 Facilities Management	8,328,625	1,323,598	7,005,027	-	-	-	8,328,625	1,323,598	7,005,027
ADMINISTRATION- DOT	103,914,319	13,343,909	90,570,410	3,880,500	80,500	3,800,000	107,794,819	13,424,409	94,370,410
0055 Chief Engineer	823,334	-	823,334	-	-	-	823,334	-	823,334
0056 Deputy Chief Engineer of Operations	847,085	-	847,085	-	-	-	847,085	-	847,085
0064 Director of Preconstruction	-	-	-	-	-	-	-	-	-
0149 Transportation Mobility and Safety	5,476,639	5,476,639	-	-	-	-	5,476,639	5,476,639	-
0178 Project Development and Environmental Analysis	901,876	901,876	-	-	-	-	901,876	901,876	-
0179 PDE Engineer Trainee Program	-	-	-	-	-	-	-	-	-
1018 Chief Engineer DOH Special Projects	364,066	364,066	-	-	-	-	364,066	364,066	-
1065 Utilities Unit - Administration	307,055	307,055	-	-	-	-	307,055	307,055	-
1067 Materials and Tests Unit	1,074,979	1,074,979	-	-	-	-	1,074,979	1,074,979	-
1069 Roadside Environmental Unit	2,452,868	-	2,452,868	-	-	-	2,452,868	-	2,452,868
1070 Construction Unit	634,892	634,892	-	-	-	-	634,892	634,892	-
1078 Office of Civil Rights Admin	334,373	334,373	-	-	-	-	334,373	334,373	-
1129 Office of Civil Rights	378,698	378,698	-	-	-	-	378,698	378,698	-
1130 Office of Civil Rights	787,724	-	787,724	-	=	-	787,724	-	787,724
1186 Structure Management	335,069	335,069	-	-	-	-	335,069	335,069	-
1201 Division 1 - Right of Way Administration	49,286	49,286	-	-	-	-	49,286	49,286	-
1202 Division 2 - Right of Way Administration	50,137	50,137	-	-	-	-	50,137	50,137	-
1203 Division 3 - Right of Way Administration	60,685	60,685	-	-	=	-	60,685	60,685	-
1204 Division 4 - Right of Way Administration	51,774	51,774	-	-	=	-	51,774	51,774	-
1205 Division 5 - Right of Way Administration	62,781	62,781	-	-	-	-	62,781	62,781	-
1206 Division 6 - Right of Way Administration	52,884	52,884	-	-	=	-	52,884	52,884	-
1207 Division 7 - Right of Way Administration	-	-	-	-	-	-	-	-	-
1208 Division 8 - Right of Way Administration	47,596	47,596	-	-	-	-	47,596	47,596	-
1209 Division 9 - Right of Way Administration	109,227	109,227	-	-	-	-	109,227	109,227	-
1210 Division 10 - Right of Way Administration	46,765	46,765	-	-	-	-	46,765	46,765	-
1211 Division 11 - Right of Way Administration	52,593	52,593	-	-	-	-	52,593	52,593	-
1212 Division 12 - Right of Way Administration	41,667	41,667	-	-	-	-	41,667	41,667	-
1213 Division 13 - Right of Way Administration	45,491	45,491	-	-	-	-	45,491	45,491	-
1214 Division 14 - Right of Way Administration	52,133	52,133	-	-	-	-	52,133	52,133	-
1256 Program Development - Administration	1,561,390	1,561,390	-	-	-	-	1,561,390	1,561,390	-
1272 Program Development - HF Admin	69,715	-	69,715	-	-	-	69,715	-	69,715
7070 Transportation Planning Program	168,244	168,244	1	750,000	-	750,000	918,244	168,244	750,000

Department of Transportation				1					
Budget Code 84210		Base Budget		Legislative Changes			Revised Budget		
		<u> Baco Baagot</u>		<u> </u>	giolative Oriang			Novious Buaget	
Fund Code Fund Name	Requirements	Receipts	Net Appropriation	Requirements	Receipts	Net Appropriation	Requirements	Receipts	Net Appropriation
	•	•	- ' '			Арргорпаціон	·	· ·	
7080 Division 1	1,567,705	-	1,567,705	-	-	-	1,567,705	-	1,567,705
7085 Division 2	1,709,170	-	1,709,170	-	-	-	1,709,170	-	1,709,170
7090 Division 3 7095 Division 4	1,738,523 1,643,843	-	1,738,523 1,643,843	-	-	-	1,738,523 1,643,843	<u>-</u>	1,738,523 1,643,843
7100 Division 5	1,835,321	-	1,835,321	-		-	1,835,321	-	1,835,321
7105 Division 6	1,720,353	-	1,720,353	-		-	1,720,353		1,720,353
7110 Division 7	1,720,333	-	1,818,700	-		-	1,720,333	<u>-</u>	1,818,700
7115 Division 8	1,533,563	-	1,513,700	-	<u> </u>	-	1,533,563	<u>-</u>	1,533,563
713 Division 9	1,599,278	-	1,535,565	-	<u> </u>		1,599,278	<u>-</u>	1,599,278
7125 Division 10	2,130,501	-	2,130,501	-	<u> </u>	-	2,130,501		2,130,501
7130 Division 11	1,451,895		1,451,895	-		_	1,451,895		1,451,895
7135 Division 12	1,450,420	-	1,450,420	-		_	1,450,420		1,450,420
7140 Division 13	1,396,517	-	1,396,517	-		_	1,396,517	-	1,396,517
7145 Division 14	1,753,918	-	1,753,918	-	-	_	1,753,918	_	1,753,918
7150 Preconstruction Design Administration	1,560,490	1,560,490	-	-	_	-	1,560,490	1,560,490	-
7152 OCR - On-the-Job Training Grant	1,500,450	1,500,450	_	_	-	_	1,300,430	1,300,430	
7153 Technical Services - Administration	5,227,881	4,830,782	397,099	-	-	_	5,227,881	4,830,782	397,099
7175 Field Operations Support	1,059,855	1,000,102	1,059,855	-	_	_	1,059,855	1,000,702	1,059,855
7176 State Asset Management	1,591,588	40,000	1,551,588	_		_	1,591,588	40,000	1,551,588
7185 Safety	3,274,193	580,944	2,693,249	-	_	_	3,274,193	580,944	2,693,249
7190 Right of Way - Administration	2,619,608	2,619,608		-	_	-	2,619,608	2,619,608	-
ADMINISTRATION- DOH	55,924,348	21,892,124	34,032,224	750,000		750,000	56,674,348	21,892,124	34,782,224
	,-,-	, ,	, , ,	,		,	, . ,	, ,	- , - ,
7812 Construction - Secondary	12,000,000	-	12,000,000	-	-	-	12,000,000	-	12,000,000
7814 Construction - Public Service Roads	1,723,707	-	1,723,707	(1,723,707)	-	(1,723,707)	-	-	-
7817 Spot Safety	12,100,000	-	12,100,000	- 1	-	-	12,100,000	-	12,100,000
7818 Construction - Contingency	12,000,000	-	12,000,000	-	-	-	12,000,000	-	12,000,000
7837 Division of Small Urban Construction	2,500,000	-	2,500,000	(2,500,000)	-	(2,500,000)	-	-	-
7838 Economic Development	4,036,171	-	4,036,171	(4,036,171)	-	(4,036,171)	-	-	-
Mobility/Modernization Program	-	-	-	40,000,000	-	40,000,000	40,000,000	-	40,000,000
CONSTRUCTION	44,359,878	-	44,359,878	31,740,122	-	31,740,122	76,100,000	-	76,100,000
0934 Reserve - General Maintenance	463,365,911	-	463,365,911	(121,448,179)	-	(121,448,179)	341,917,732	-	341,917,732
7821 Maintenance - Primary	-	-	-	-	-	-	-	-	-
7822 Maintenance - Secondary	-	-	-	-	-	-	-	-	-
7824 Contract Resurfacing	498,432,709	-	498,432,709	-	-	-	498,432,709	-	498,432,709
7839 Bridge Program	242,578,738	-	242,578,738	38,580,000	-	38,580,000	281,158,738	-	281,158,738
Bridge Preservation	-			90,000,000	-	90,000,000	90,000,000	-	90,000,000
Roadside Environmental	-		-	104,000,000	-	104,000,000	104,000,000	-	104,000,000
7841 Pavement Preservation	85,161,756	-	85,161,756	40,000,000	-	40,000,000	125,161,756	-	125,161,756
MAINTENANCE	1,289,539,114	-	1,289,539,114	151,131,821	-	151,131,821	1,440,670,935	-	1,440,670,935
7007 FUNA Construction	000 050 000	000 050 000		 			000 050 000	000 050 000	
7827 FHWA Construction	883,056,800	883,056,800	-	-	-	-	883,056,800	883,056,800	-
PLANNING & RESEARCH	883,056,800	883,056,800	-	-	-	-	883,056,800	883,056,800	-
7832 OSHA Program	358,030	_	358.030	_		_	358,030		358,030
OSHA Program	358,030 358,030	-	358,030 358,030	-	-	-	358,030 358,030		358,030 358,030
ОЭПА	აეგ,030	•	358,030	-	-	-	აეგ,030	-	356,030

Department of Transportation									
Budget Code 84210		Base Budget		Lei	gislative Chang	res		Revised Budget	
		Dasc Daaget		<u> </u>	gisiative oriang			itevisca Baaget	
Fund	B (-	Desciole	Net	D	D into	Net	Di	Descipto	Net
Code Fund Name	Requirements	Receipts	Appropriation	Requirements	Receipts	Appropriation	Requirements	Receipts	Appropriation
7000 00 / 411 15 1	4.47.500.000		447.500.000			1	4.47.500.000		4.47.500.000
7836 State Aid - Highway Fund for WBS	147,500,000	-	147,500,000	-	-	-	147,500,000	-	147,500,000
STATE AID TO MUNICIPALITIES	147,500,000	-	147,500,000	-	-	-	147,500,000	-	147,500,000
0035 Bicycle Program	724,032		724,032	_			724,032		724,032
0036 Public Transportation	434.523		434.523	-		_	434.523		434,523
7831 Public Transportation - Highway Fund	130,629,621	38,786,552	91,843,069	250,000		250,000	130,879,621	38,786,552	92,093,069
0037 Rail Division	621.357	-	621.357	-	_	230,000	621.357	-	621.357
7829 Railroad Program	36,797,805	_	36,797,805	1,597,200	_	1,597,200	38,395,005	_	38,395,005
Rail Equipment Overhaul	-	-	-	4,834,000	-	4,834,000	4,834,000	-	4,834,000
0041 Aeronautics	2,299,073	203,717	2,095,356	-	-	-	2,299,073	203,717	2,095,356
7830 Airports Program	66,517,417	20,000,000	46,517,417	55,400,000	-	55,400,000	121,917,417	20,000,000	101,917,417
7040 Ferry Administration	1,302,269	-	1,302,269	-	-	-	1,302,269	-	1,302,269
7825 Ferry Operations	46,181,106	2,500,000	43,681,106	-	-	-	46,181,106	2,500,000	43,681,106
MULTI-MODAL	285,507,203	61,490,269	224,016,934	62,081,200	-	62,081,200	347,588,403	61,490,269	286,098,134
0042 Governor's Highway Safety Program	510,734	255,367	255,367	-	-	-	510,734	255,367	255,367
7828 Governor's Highway Safety Program	13,500,000	13,500,000	-	-	-	-	13,500,000	13,500,000	-
GOVERNOR'S HIGHWAY SAFETY PROGRAM	14,010,734	13,755,367	255,367	-	-	-	14,010,734	13,755,367	255,367
						1			T
0049 Driver Licensing		-	<u>-</u>	-	-	-	-	-	
0054 Motor Vehicle Exhaust Emissions	11,128,541	-	11,128,541	-	-	-	11,128,541	-	11,128,541
7050 DMV - Commissioner's Office	4,670,380	11,000	4,659,380	500,000	-	500,000	5,170,380	11,000	5,159,380
7055 DMV Field Services	97,575,917	18,216,647	79,359,270	4,210,000	-	4,210,000	101,785,917	18,216,647	83,569,270
7056 DMV Processing Services 7060 License and Theft Bureau	18,028,848	8,187,019	9,841,829	(300,944)	-	(300,944)	17,727,904	8,187,019	9,540,885
DIVISION OF MOTOR VEHICLES	15,887,669 147,291,355	759,748 27,174,414	15,127,921 120,116,941	4,409,056	<u> </u>	4.409.056	15,887,669 151,700,411	759,748 27,174,414	15,127,921 124,525,997
DIVISION OF MOTOR VEHICLES	147,291,355	27,174,414	120,116,941	4,409,036	-	4,409,036	151,700,411	27,174,414	124,525,997
0852 Department of Revenue - International Registration Plan	232,060		232,060	- 1		_	232,060		232,060
0862 Department of Agriculture - Gasoline Inspection Fee	5,351,999	-	5,351,999	-		-	5,351,999	-	5,351,999
0864 Department of Revenue - Gasoline Tax Collections	5,056,503	-	5,056,503	-	-	_	5,056,503	-	5,056,503
0865 DHHS - Chemical Testing	569,753	_	569,753	-	_	_	569,753	_	569,753
0889 Office of State Budget and Management -Civil Penalty	59,025,029	59,025,029	-	- 1	-	-	59,025,029	59,025,029	-
0893 Office of State Controller - Best Shared Services	505,399	-	505,399	- 1	-	-	505,399	-	505,399
1260 State Ethics Commission	56,816	-	56,816	-	-	-	56,816	-	56,816
7834 Motor Carrier Safety	2,123,200	-	2,123,200	-	-	-	2,123,200	-	2,123,200
0878 Local Fire Protection Funds- DOT Facilities	-	-	-	158,000	-	158,000	158,000		158,000
OTHER STATE AGENCIES	72,920,759	59,025,029	13,895,730	158,000	-	158,000	73,078,759	59,025,029	14,053,730
0868 General Fund - Sales Tax Exemption	-	-	-	-	-	-	-	-	-
1165 General Fund - Highway Patrol	-	-	-	-	-	-	-	-	-
TRANSFER TO GENERAL FUND	-	-	-	-	-	-	-	-	-
			•	<u> </u>		,			,
0869 Reserve - Global TransPark	750,000	-	750,000	400,000	-	400,000	1,150,000	-	1,150,000
1288 North Carolina State Ports Authority	35,000,000	-	35,000,000	(35,000,000)	-	(35,000,000)	-	-	-
TRANSFER TO AUTHORITIES	35,750,000	-	35,750,000	(34,600,000)	-	(34,600,000)	1,150,000	-	1,150,000

Base Budget Part	Department of Transportation				1					
Principle Prin	·		Dana Budmat			mininting Cham			Davissal Budest	
Code Fund Name Requirements Receipts Repropriation Requirements Receipts Appropriation Requirements Receipts Repropriation Requirements Receipts Repropriation Requirements Receipts Recei	Budget Code 64210		base budget		<u>Le</u>	gisiative Chang	<u>jes</u>		Revised Budget	ı
1987 Enginetive Contribution Reliement 298.575	Fund									
1,277,923	Code Fund Name	Requirements	Receipts	Appropriation	Requirements	Receipts	Appropriation	Requirements	Receipts	Appropriation
1875 Ligoplantw Salary Increases Compensation Bonua	0871 Employer's Contribution - Retirement	266,525	-	266,525	5,045,061	-	5,045,061	5,311,586	-	5,311,586
Semanter Management	0873 Legislative Salary Increases	1,327,923		1,327,923	-	-	-		-	1,327,923
1878 Size Fire Protection Craim Fund			•		7,293,491	-	7,293,491		-	7,293,491
B881 Consolidated Call Center		500,000	-	500,000	-	-	-	500,000	-	500,000
1882 Reserve - Visitor Center 400,000 400,000 - - - 400,000 400,000 - - - 400,000 400,000 - - 3,083,374 - 3,883,374 -		-	-		-	-	-		-	-
1885 Reserve - State Employee Medical Plan 884.311				556,074	-	-	-	,	-	556,074
150,000 	0882 Reserve - Visitor Center		400,000			-	-		400,000	-
1937 Reserve - Administration Reduction (2,064,244)	0885 Reserve - State Employee Medical Plan		-		2,809,063	-	2,809,063		-	3,693,374
1289 Workers Compensation Adjustment Reserve			-		-	-	-		-	
CAPITAL IMPROVEMENTS			-		-	-	-		-	(2,064,244)
100						-	-			
Page	OTHER RESERVES	8,850,589	400,000	8,450,589	15,147,615	-	15,147,615	23,998,204	400,000	23,598,204
Page					ļ					1
Table Capital Improvements								, ,		
CAPITAL IMPROVEMENTS	DEBT SERVICE	70,445,000	70,445,000	-	-	-	-	70,445,000	70,445,000	-
CAPITAL IMPROVEMENTS			1	•						
0.704 Legal - Field					-,,		- / /	-,,		-,,
1714 Engineer Trainee Program	CAPITAL IMPROVEMENTS	-	-	-	8,600,000	-	8,600,000	8,600,000	•	8,600,000
1714 Engineer Trainee Program	0704 Logol Field	0.226.402	0.006.400		1			0 226 102	0.006.100	I
2720 Governor's Highway Safety Program 21,424,686 21,424,686 - - - 21,424,686 - - - - - - - - -					1		+			
Director of Preconstruction - Field	0720 Governor's Highway Safety Program									
Lillities Unit - Engineering and Encroachments		21,424,000	21,424,000					21,424,000	21,424,000	
1066 Utilities Unit - Field 63,661,088 63,661,088 - - 63,661,088 63,661,088 - - 63,661,088 63,661,088 - - 63,661,088 63,661,088 - - 63,661,088 - - - 63,661,088 - - - 63,661,088 - - - - 67,661,082 - - - - - - - - -		4 202 540	4 202 540					4 202 540	4 202 540	
1668 Materials and Tests - Field 28.672,182 28.672,182 -										
1071 Construction Unit - Field 3,840,643 3,840,643 - - - 3,840,643 3,840,643 - - - 3,840,643 - - - 3,840,643 - - - - 3,840,643 - -								, ,		
1080 Roadside Environmental Unit - SW Field 7,257,152 7,257,152								, ,		
Office of Civil Rights - Field							_			
1087 Safe Routes to School - Field 2,322,449 2,322,449 - - - - 2,322,449 2,322,449 - - - - 2,322,449 2,322,449 - - - - - 2,322,449 - - - - - - 2,322,449 - - - - - - - - -				_	_		_			_
1088 Public Information - Field 745,717 745,717					_		_			
1097 Strategic Prioritization - Office of Transportation - Field 1,661,922 1,661,922 - - - - 1,661,922 1,661,922 - - 1,661,922 1,661,922 - - 1,661,922 - - 1,661,922 1,661,922 - - 1,661,922 - 1,661,922 - - 1,661,922 - - 1,661,922 - 1,661,922 - - 1,661,922 - - 1,661,922 - - 1,661,922 - 1,661,923 - 1,661,922 - 1,661,922 - 1,661,923										
1098 HR Talent Management - Field 357,756 357,756 - - - - 357,756 357,756 - - - - 357,756 357,756 -										
1099 Governance Office - Field 672,680 672,680 - - - - 672,680 672,680 - - - - 672,680 672,680 - - - - - 672,680 672,680 - - - - - - - - -							_			
1111 Inspector General - Field -				-	_	-	_			_
1112 State Road Maintenance - Field 6,623,093 6,623,093 - - - - 6,623,093 6,623,093 - 1136 State Road Maintenance - Field 1,847,198 1,847,198 - - - - 1,847,198 1,847,198 - 1255 Performance Metrics Management 175,264 175,264 - - - - 175,264 175,264 - 1258 Program Development - Field 9,050,749 9,050,749 - - - 9,050,749 9,050,749 - 7200 O1 Field 62,729,829 62,729,829 - - - 62,729,829 62,729,829 - - - 62,729,829 62,729,829 - - - 62,729,829 62,729,829 - - - 62,729,829 62,729,829 - - - 62,729,829 62,729,829 - - - 62,729,829 62,729,829 - - - - 66,745,541 <td< td=""><td></td><td>-</td><td>-</td><td>-</td><td>_</td><td>_</td><td>_</td><td>-</td><td>-</td><td>_</td></td<>		-	-	-	_	_	_	-	-	_
1136 State Road Maintenance - Field 1,847,198 1,847,198 - - - - 1,847,198 1,847,198 - 1255 Performance Metrics Management 175,264 175,264 - - - - 175,264 175,264 - 1258 Program Development - Field 9,050,749 9,050,749 - - - 9,050,749 9,050,749 - 7200 O1 Field 62,729,829 62,729,829 - - - 62,729,829 62,729,829 - - - 62,729,829 62,729,829 - - - 62,729,829 62,729,829 - - - 62,729,829 62,729,829 - - - 62,729,829 62,729,829 - - - 62,729,829 62,729,829 - - - 62,729,829 62,729,829 - - - 66,745,541 66,745,541 - - - 66,745,541 - - - 66,745,541 <td< td=""><td></td><td>6.623.093</td><td>6.623.093</td><td>-</td><td>-</td><td>_</td><td>-</td><td>6.623.093</td><td>6.623.093</td><td>_</td></td<>		6.623.093	6.623.093	-	-	_	-	6.623.093	6.623.093	_
1255 Performance Metrics Management 175,264 175,264 - - - - 175,264 175,264 - - - 175,264 175,264 - - - 175,264 175,264 - - - - 175,264 175,264 - - - 9,050,749 9,050,749 - - - 9,050,749 9,050,749 - - - 9,050,749 9,050,749 - - - 9,050,749 9,050,749 - - - 9,050,749 9,050,749 - - - 9,050,749 9,050,749 - - - 62,729,829 62,729,829 - - - 62,729,829 62,729,829 - - - 62,729,829 62,729,829 - - - 66,745,541 66,745,541 - - - 66,745,541 66,745,541 - - - 66,745,541 - - - - 106,820,091 - <				-	-	_	-			-
1258 Program Development - Field 9,050,749 9,050,749 - - - 9,050,749 9,050,749 - 7200 01 Field 62,729,829 62,729,829 - - - 62,729,829 62,729,829 - 7235 02 Field 66,745,541 66,745,541 - - - 66,745,541 66,745,541 - 7295 03 Field 106,820,091 106,820,091 - - - 106,820,091 106,820,091 - 7325 04 Field 67,274,000 67,274,000 - - - 67,274,000 67,274,000 7325 05 Field 93,102,008 93,102,008 - - - 93,102,008 - 7335 06 Field 74,468,457 74,468,457 - - - 74,468,457 74,468,457 - 7385 07 Field 95,941,616 95,941,616 - - - - 95,941,616 95,941,616				-	-	-	-			-
7200 01 Field 62,729,829 62,729,829 - - - - 62,729,829 62,729,829 - - - 62,729,829 62,729,829 - - - 62,729,829 62,729,829 - - - 66,745,541 66,745,541 - - - 66,745,541 66,745,541 - - - - 66,745,541 66,745,541 - - - - 66,745,541 - - - - 66,745,541 - - - - 106,820,091 106,820,091 - - - - 106,820,091 106,820,091 - - - - 67,274,000 67,274,000 - - - - 67,274,000 67,274,000 - - - - - - 93,102,008 93,102,008 - - - - 93,102,008 93,102,008 - - - - 93,102,008 93,102,008 - -				-	-	-	-			-
7235 02 Field 66,745,541 66,745,541 - - - 66,745,541 66,745,541 - 7265 03 Field 106,820,091 106,820,091 - - - 106,820,091 106,820,091 - 7295 04 Field 67,274,000 67,274,000 - - - 67,274,000 67,274,000 - 7325 05 Field 93,102,008 93,102,008 - - - - 93,102,008 93,102,008 - 7355 06 Field 74,468,457 74,468,457 - - - 74,468,457 74,468,457 - 7385 07 Field 95,941,616 95,941,616 - - - - 95,941,616 - - - 95,941,616 - - - - 95,941,616 - - - - - 95,941,616 - - - - - - 95,941,616 - - - -	7200 01 Field		-,,	_	-	_	-			_
7265 03 Field 106,820,091 106,820,091 - - - - 106,820,091 106,820,091 - - - 106,820,091 106,820,091 - - - - 106,820,091 106,820,091 - - - - 67,274,000 67,274,000 - - - - 67,274,000 67,274,000 - - - - 67,274,000 67,274,000 - - - 93,102,008 93,102,008 - - - - 93,102,008 93,102,008 - - - - 93,102,008 93,102,008 - - - - 93,102,008 93,102,008 - - - - 74,468,457 - - - - 74,468,457 - - - 74,468,457 - - - 74,468,457 - - - - 74,468,457 - - - - - 74,468,457 - - <td>7235 02 Field</td> <td></td> <td>- / - / -</td> <td>-</td> <td></td> <td>-</td> <td>-</td> <td></td> <td>- / -/</td> <td>-</td>	7235 02 Field		- / - / -	-		-	-		- / -/	-
7295 04 Field 67,274,000 67,274,000 - - - - 67,274,000 67,274,000 - 7325 05 Field 93,102,008 93,102,008 - - - - 93,102,008 93,102,008 - 7355 06 Field 74,468,457 74,468,457 - - - - 74,468,457 74,468,457 - 7385 07 Field 95,941,616 95,941,616 - - - - 95,941,616 -	7265 03 Field			-	-	-	-			-
7325 05 Field 93,102,008 93,102,008 - - - - 93,102,008 93,102,008 - 7355 06 Field 74,468,457 74,468,457 - - - - 74,468,457 74,468,457 - 7385 07 Field 95,941,616 95,941,616 - - - - 95,941,616 -	7295 04 Field				-	-	-	, ,		-
7355 06 Field 74,468,457 74,468,457 74,468,457 74,468,457 - 7385 07 Field 95,941,616 95,941,616 95,941,616 95,941,616 -	7325 05 Field			-	-	-	-	, ,		-
7385 07 Field 95,941,616 95,941,616 95,941,616 95,941,616 -	7355 06 Field			-	-	-	-	, ,		-
	7385 07 Field			-	-	-	-			-
	7415 08 Field	73,995,420	73,995,420	-	-	-	-		73,995,420	-

Department of Transportation									
Budget Code 84210		Base Budget		Le	gislative Chang	<u>es</u>		Revised Budget	
Fund			Net			Net			Net
Code Fund Name	Requirements	Receipts	Appropriation	Requirements	Receipts	Appropriation	Requirements	Receipts	Appropriation
7445 09 Field	128,469,813	128,469,813	-	-	-	-	128,469,813	128,469,813	-
7470 10 Field	124,994,869	124,994,869	-	-	-	-	124,994,869	124,994,869	-
7500 11 Field	103,246,606	103,246,606	-	-	-	-	103,246,606	103,246,606	-
7530 12 Field	79,712,234	79,712,234	-	-	-	-	79,712,234	79,712,234	-
7555 13 Field	72,147,258	72,147,258	-	-	-	-	72,147,258	72,147,258	-
7580 14 Field	75,729,519	75,729,519	-	-	=	-	75,729,519	75,729,519	-
7610 IT - Field	43,838,553	43,838,553	-	-	-	-	43,838,553	43,838,553	-
7615 Ferry	52,415,641	52,415,641	-	-	-	-	52,415,641	52,415,641	-
7620 Facilities Management and Operations Support	17,087,736	17,087,736	-	-	-	-	17,087,736	17,087,736	-
7625 Preconstruction Design - Field	55,894,338	55,894,338	-	-	-	-	55,894,338	55,894,338	-
7626 Technical Services - Field	98,542,690	98,542,690	-	-	-	-	98,542,690	98,542,690	-
7627 Structure Management - Field	41,420,694	41,420,694	-	-	-	-	41,420,694	41,420,694	-
7665 Construction Materials - Field	1,665,268	1,665,268	-	-	-	-	1,665,268	1,665,268	-
7671 Traffic Mobility and Safety	40,701,592	40,701,592	-	-	-	-	40,701,592	40,701,592	-
7675 Right of Way - Field	22,513,596	22,513,596	-	-	-	-	22,513,596	22,513,596	-
7685 Transportation Planning Program - Field	27,746,288	27,746,288	-	750,000	750,000	-	28,496,288	28,496,288	-
7690 IT Group	26,288,315	26,288,315	-	-	=	-	26,288,315	26,288,315	-
7695 Project Development and Environmental Analysis - Field	67,153,485	67,153,485	-	-	-	-	67,153,485	67,153,485	-
7700 Construction and Maintenance - Field	1,686,802,651	1,686,802,651	-	-	-	-	1,686,802,651	1,686,802,651	-
7705 Grants - Field	339,572,512	339,572,512	-	-	-	-	339,572,512	339,572,512	-
7710 Equipment and Inventory Unit	163,484,244	163,484,244	-	-	-	-	163,484,244	163,484,244	-
FIELD OPERATIONS	4,078,514,002	4,078,514,002	-	750,000	750,000	-	4,079,264,002	4,079,264,002	-
Department-wide Items									
Vacant Positions	-	-	-	14,000,000	14,000,000	-	14,000,000	14,000,000	-
DEPARTMENT-WIDE ITEMS	-		-	14,000,000	14,000,000	-	14,000,000	14,000,000	-
Total	\$ 7,237,942,131	\$5,229,096,914	\$ 2,008,845,217	\$ 258,048,314	\$ 14,830,500	\$ 243,217,814	\$ 7,495,990,445	\$ 5,243,927,414	\$ 2,252,063,031
					•				
Total (excluding duplicate receipt-supported fund codes)	\$ 3,159,428,129	\$1,150,582,912	\$ 2,008,845,217	\$ 258,048,314	\$ 14,830,500	\$ 243,217,814	\$ 3,417,476,443	\$1,165,413, 4 12	\$ 2,252,063,031

Denart	ment of Transportation	1			
	t Code 84210	Base	Legislative	Revised	
	Fund Name	Total Requirements	Net Appropriation	Receipts	Total Requirements
	Board of Transportation	-	-	-	-
	Communications	17.00	-	-	17.00
	Legal - Attorney General Staff Administration - Secretary	17.00 24.00	-	-	17.00 24.00
	Computer Systems	3.00	-	<u> </u>	3.00
	Strategic Prioritization - Office of Transportation - Administration	1.00	-	-	1.00
1104	Governance Office - Admin	6.00	-	-	6.00
	Inspector General	25.00	-	-	25.00
	Human Resources	55.00	-	-	55.00
	Financial Information Technology	112.00 123.00	-	-	112.00 123.00
	Administrative Support Services	20.00	-		20.00
	Facilities Management	28.00	-	-	28.00
	ADMINISTRATION- DOT	431.00	-	-	431.00
	Chief Engineer	7.00	-	-	7.00
	Deputy Chief Engineer of Operations	4.00	-	-	4.00
	Director of Preconstruction Transportation Mobility and Safety	49.00	-		49.00
	Project Development and Environmental Analysis	7.00	-		7.00
	PDE Engineer Trainee Program	-	-	-	-
	Chief Engineer DOH Special Projects	3.00	-	-	3.00
1065	Utilities Unit - Administration	4.00	-	-	4.00
	Materials and Tests Unit	16.00	-	-	16.00
	Roadside Environmental Unit	23.00	-	-	23.00
	Construction Unit	6.00	-	-	6.00
	Office of Civil Rights Admin Office of Civil Rights	3.00 4.00	-	-	3.00 4.00
	Office of Civil Rights Office of Civil Rights	8.00			8.00
	Structure Management	3.00	-	-	3.00
	Division 1 - Right of Way Administration	1.00	-	-	1.00
	Division 2 - Right of Way Administration	1.00	-	-	1.00
	Division 3 - Right of Way Administration	1.00	-	-	1.00
	Division 4 - Right of Way Administration	1.00	-	-	1.00
	Division 5 - Right of Way Administration Division 6 - Right of Way Administration	1.00	-		1.00 1.00
	Division 7 - Right of Way Administration	1.00	-		1.00
	Division 8 - Right of Way Administration	1.00	-	-	1.00
	Division 9 - Right of Way Administration	2.00	-	-	2.00
	Division 10 - Right of Way Administration	1.00	-	-	1.00
	Division 11 - Right of Way Administration	1.00	-	-	1.00
	Division 12 - Right of Way Administration	1.00	-	-	1.00
	Division 13 - Right of Way Administration Division 14 - Right of Way Administration	1.00	-	-	1.00
	Program Development - Administration	16.00			1.00 16.00
	Program Development - HF Admin	1.00	-	-	1.00
	Transportation Planning Program	3.00	-	-	3.00
	Division 1	17.00	-	-	17.00
	Division 2	18.00	-	-	18.00
	Division 3	19.00	-	-	19.00
	Division 4 Division 5	17.00 20.00	-	-	17.00 20.00
	Division 6	18.00	-	<u>-</u>	18.00
	Division 7	20.00	-	-	20.00
	Division 8	17.00	-	-	17.00
7120	Division 9	18.00	-	-	18.00
	Division 10	24.00	-	-	24.00
	Division 11	14.00	-	-	14.00
	Division 12 Division 13	15.00 14.00	-	-	15.00 14.00
	Division 13	19.00	-	<u> </u>	19.00
<i>i</i> 140	ווטופועוע 14	19.00	-	-	19.00

Denart	ment of Transportation		Ι		T
	t Code 84210	Base	Legislative	Legislative Changes	
Fund	Fund Name	Total Requirements	Net Appropriation	Revised Total Requirements	
	Preconstruction Design Administration	14.00	-	-	14.00
	OCR - On-the-Job Training Grant	-	-	-	-
	Technical Services - Administration	49.00	-	-	49.00
	Field Operations Support State Asset Management	10.00 17.00	-	-	10.00 17.00
	Safety	16.00	-	<u>-</u>	16.00
	Right of Way - Administration	27.00	-	-	27.00
- 100	ADMINISTRATION- DOH	554.00	-	-	554.00
	Construction - Secondary	-	-	-	-
	Construction - Public Service Roads	-	-	-	-
	Spot Safety Construction - Contingency	-	-	-	-
	Division of Small Urban Construction	-	-		-
	Economic Development	 	-		
, 555	CONSTRUCTION	-	-	-	-
0934	Reserve - General Maintenance	-	-	-	-
	Maintenance - Primary	-	-	-	-
	Maintenance - Secondary	-	-	-	-
	Contract Resurfacing	-	-	-	-
	Bridge Program	-	-	-	-
7841	Pavement Preservation	-	-	-	-
	MAINTENANCE	-	-	-	-
7827	FHWA Construction	_	_	_	_
7027	PLANNING & RESEARCH	-	<u>-</u>	<u> </u>	-
	TEARRING & RECEARON				
7832	OSHA Program	-	-	-	-
	OSHA	-	-	-	-
7836	State Aid - Highway Fund for WBS	-	-	-	-
	STATE AID TO MUNICIPALITIES	-	-	-	-
2005	D: 1 D	2.22			
	Bicycle Program Public Transportation	3.00	-	-	3.00
	Public Transportation Rail Division	4.00 7.00	-	-	4.00 7.00
	Aeronautics	16.00	-		16.00
	Ferry Administration	13.00	-	_	13.00
	Ferry Operations	-	-	-	-
	Railroad Program	-	-	-	-
7830	Airports Program	-	-	-	-
7831	Public Transportation - Highway Fund	-	-	-	-
<u> </u>	MULTI-MODAL	43.00	-	-	43.00
0040	0 1 11:1	5.00			5.00
	Governor's Highway Safety Program Governor's Highway Safety Program	5.00	-	-	5.00
1020	GOVERNOR'S HIGHWAY SAFETY PROGRAM	5.00	-	<u> </u>	5.00
-	COVERNOR O HIGHWAT DAI ETT I ROOKAM	3.00	_		3.00
0049	Driver Licensing	-	-	-	-
	Motor Vehicle Exhaust Emissions	109.00	-	-	109.00
	DMV - Commissioner's Office	49.00	-	-	49.00
	DMV Field Services	951.00	-	-	951.00
	DMV Processing Services	274.00	6.00	-	280.00
7060	License and Theft Bureau	175.00	-	-	175.00
	DIVISION OF MOTOR VEHICLES	1,558.00	6.00	-	1,564.00
0050	Department of Deveryor International Desire (C. D.				
	Department of Revenue - International Registration Plan	-	-	-	-
	Department of Agriculture - Gasoline Inspection Fee Department of Revenue - Gasoline Tax Collections	-			-
	DHHS - Chemical Testing	-	-	<u> </u>	-
0000	Di il lo Originida i esting	· -	-		<u> </u>

Denart	ment of Transportation		1		Ī
	t Code 84210	Base	Legislative	Revised	
Fund	Fund Name	Total Requirements	Net Appropriation	Total Requirements	
	Office of State Budget and Management -Civil Penalty	-	-	-	-
	Office of State Controller - Best Shared Services	-	-	-	-
	State Ethics Commission Motor Carrier Safety	-	-		-
7034	OTHER STATE AGENCIES	 	-	<u> </u>	-
	OTHER STATE AGENCIES				
0868	General Fund - Sales Tax Exemption	-	-	-	-
1165	General Fund - Highway Patrol	-	-	-	-
	TRANSFER TO GENERAL FUND	-	-	-	-
0000	December Clahal Transports				
	Reserve - Global TransPark North Carolina State Ports Authority	-	-		-
1200	TRANSFER TO AUTHORITIES	-	-	-	-
	Employer's Contribution - Retirement	-	-	-	-
	Legislative Salary Increases	-	-	-	-
	Legislative Salary Increases-Compensation Bonus	-	-	-	-
	Stormwater Management	-	-	-	-
	State Fire Protection Grant Fund Consolidated Call Center	-	-	<u> </u>	-
	Reserve - Visitor Center	<u> </u>	-		
	Reserve - State Employee Medical Plan	_	_	-	_
	Reserve - Minority Contractor Development	-	-	-	-
	Reserve - Administration Reduction	-	-	-	-
1289	Workers' Compensation Adjustment Reserve	-	-	-	-
	OTHER RESERVES	-	-	-	-
2000	OARVEE D. I.D. I				
0892	GARVEE Bond Redemption DEBT SERVICE	-	-	<u>-</u>	-
	DEBT SERVICE	-	· ·		-
7826	Capital Improvements	-	-	-	-
	CAPITAL IMPROVEMENTS	-	-	_	-
	Legal - Field	45.00	-	-	45.00
	Engineer Trainee Program	44.00	-	-	44.00
	Governor's Highway Safety Program Director of Preconstruction - Field	7.00	-	-	7.00
	Utilities Unit - Engineering and Encroachments	21.00	-		21.00
	Utilities Unit - Field	17.00	-	-	17.00
	Materials and Tests - Field	180.00	-	-	180.00
1071	Construction Unit - Field	22.00	-	-	22.00
	Roadside Environmental Unit - SW Field	37.00	-	-	37.00
	Office of Civil Rights - Field	22.00	-	-	22.00
	Safe Routes to School - Field Public Information - Field	1.00	-	-	1.00
	Strategic Prioritization - Office of Transportation - Field	7.00	-	-	7.00 2.00
	HR Talent Management - Field	1.00	-		1.00
	Governance Office - Field	5.00	-	-	5.00
	Inspector General - Field	-	-	-	-
	State Road Maintenance - Field	16.00	-	-	16.00
	State Road Maintenance - Field	3.00	-	-	3.00
	Performance Metrics Management	2.00	-	-	2.00
	Program Development - Field 01 Field	14.00 414.00	-	-	14.00 414.00
	02 Field	348.00	-	<u> </u>	348.00
	03 Field	360.00	-	<u> </u>	360.00
	04 Field	401.00	-	-	401.00
	05 Field	446.00	-	-	446.00
7355	06 Field	375.00	-	-	375.00
	07 Field	340.00	-	-	340.00
7415	08 Field	383.00	-	-	383.00

Depart	ment of Transportation				
Budge	t Code 84210	Base	Legislative	Changes	Revised
Fund Code	Fund Name	Total Requirements	Net Appropriation	Total Requirements	
7445	09 Field	309.00	-	-	309.00
7470	10 Field	358.00	-	-	358.00
7500	11 Field	456.00	-	-	456.00
7530	12 Field	333.00	-		333.00
7555	13 Field	385.00	-		385.00
7580	14 Field	431.00	-		431.00
7610	IT - Field	158.00	-	-	158.00
7615	Ferry	451.00	-		451.00
7620	Facilities Management and Operations Support	9.00	-		9.00
7625	Preconstruction Design - Field	204.00	-	-	204.00
7626	Technical Services - Field	268.00	-		268.00
7627	Structure Management - Field	189.00	-		189.00
7665	Construction Materials - Field	-	-		-
7671	Traffic Mobility and Safety	165.00	-		165.00
7675	Right of Way - Field	61.00	-		61.00
7685	Transportation Planning Program - Field	109.00	-	7.00	116.00
7690	IT Group	119.00	-	-	119.00
7695	Project Development and Environmental Analysis - Field	97.00	-	-	97.00
7700	Construction and Maintenance - Field	1,103.00	-	-	1,103.00
7705	Grants - Field	71.00	-		71.00
7710	Equipment and Inventory Unit	936.00	-	-	936.00
	FIELD OPERATIONS	9,725.00	-	7.00	9,732.00
DEDT	AUDE				
DEPT-				(100.00)	(100.00)
	Vacant Positions	-	-	(400.00)	(400.00)
	DEPARTMENT-WIDE ITEMS	-	-	(400.00)	(400.00)
Total F	TE	12,316.00	6.00	(393.00)	11,929.00

Depart	ment of Transportation				
Budge	t Code 84210	Base	Legislative	Revised	
	Fund Name	Total Requirements	Net Appropriation Receipts		Total Requirements
	Board of Transportation	- 47.00	-	-	-
	Communications Legal - Attorney General Staff	17.00 17.00	-	-	17.00 17.00
	Administration - Secretary	24.00	-	-	24.00
	Computer Systems	3.00	-	-	3.00
	Strategic Prioritization - Office of Transportation - Administration	1.00	-	-	1.00
	Governance Office - Admin	6.00	-	-	6.00
	Inspector General Human Resources	25.00	-	-	25.00
	Financial	55.00 112.00	-	1.00	55.00 113.00
	Information Technology	123.00	-	-	123.00
	Administrative Support Services	20.00	-	-	20.00
7031	Facilities Management	28.00	-	-	28.00
	ADMINISTRATION- DOT	431.00	-	1.00	432.00
0055	Chief Engineer	7.00	_		7.00
	Deputy Chief Engineer of Operations	4.00	-	-	4.00
0064	Director of Preconstruction	-	-	-	-
	Transportation Mobility and Safety	49.00	-	-	49.00
	Project Development and Environmental Analysis	7.00	-	-	7.00
	PDE Engineer Trainee Program Chief Engineer DOH Special Projects	3.00	-	-	- 2.00
	Utilities Unit - Administration	4.00	-	-	3.00 4.00
	Materials and Tests Unit	16.00	_	-	16.00
1069	Roadside Environmental Unit	23.00	-	-	23.00
	Construction Unit	6.00	-	-	6.00
	Office of Civil Rights Admin	3.00	-	-	3.00
	Office of Civil Rights	4.00	-	-	4.00
	Office of Civil Rights Structure Management	8.00 3.00	-	-	8.00 3.00
	Division 1 - Right of Way Administration	1.00	-	-	1.00
	Division 2 - Right of Way Administration	1.00	-	-	1.00
	Division 3 - Right of Way Administration	1.00	-	-	1.00
	Division 4 - Right of Way Administration	1.00	-	-	1.00
	Division 5 - Right of Way Administration	1.00	-	-	1.00
	Division 6 - Right of Way Administration Division 7 - Right of Way Administration	1.00	-	-	1.00
	Division 8 - Right of Way Administration	1.00	-	-	1.00
	Division 9 - Right of Way Administration	2.00	-	-	2.00
	Division 10 - Right of Way Administration	1.00	-	-	1.00
	Division 11 - Right of Way Administration	1.00	-	-	1.00
	Division 12 - Right of Way Administration	1.00	-	-	1.00
	Division 13 - Right of Way Administration Division 14 - Right of Way Administration	1.00	-	-	1.00 1.00
	Program Development - Administration	16.00	-	-	16.00
	Program Development - HF Admin	1.00	-	-	1.00
	Transportation Planning Program	3.00	-	-	3.00
	Division 1	17.00	-	-	17.00
	Division 2	18.00	-	-	18.00
	Division 3 Division 4	19.00 17.00	-	-	19.00 17.00
	Division 5	20.00	-	-	20.00
7105	Division 6	18.00	-	-	18.00
	Division 7	20.00	-	-	20.00
	Division 8	17.00	-	-	17.00
	Division 9 Division 10	18.00	-	-	18.00
	Division 10	24.00 14.00	-	-	24.00 14.00
	Division 12	15.00	-	-	15.00
	Division 13	14.00	-	-	14.00
7145	Division 14	19.00	-	-	19.00
	Preconstruction Design Administration	14.00	-	-	14.00
7152	OCR - On-the-Job Training Grant	-	-	-	-

	ment of Transportation				
Budge	t Code 84210	Base	Legislative	Revised	
Fund Code	Fund Name	Total Requirements	Net Appropriation	Total Requirements	
	Technical Services - Administration	49.00	-	-	49.00
	Field Operations Support	10.00	-	-	10.00
	State Asset Management	17.00	-	-	17.00
	Safety Right of Way - Administration	16.00 27.00	-	-	16.00 27.00
7 190	ADMINISTRATION- DOH	554.00	-	-	554.00
	Construction - Secondary	-	-	-	-
	Construction - Public Service Roads	-	-	-	-
7817	Spot Safety Construction - Contingency	-	-	<u> </u>	-
7837	Division of Small Urban Construction	-	-	<u> </u>	-
	Economic Development	-	-	-	-
	CONSTRUCTION	-	-	-	-
0934	Reserve - General Maintenance	-	-		-
7821	Maintenance - Primary	-	-	-	-
	Maintenance - Secondary	-	-	-	-
	Contract Resurfacing	-	-	-	-
7839	Bridge Program Pavement Preservation	-	-	-	-
7041	MAINTENANCE	-	-	-	-
7827	FHWA Construction	-	-		-
1021	PLANNING & RESEARCH	-	-	-	-
7832	OSHA Program		_		_
1032	OSHA Program	-	-	-	-
7836	State Aid - Highway Fund for WBS STATE AID TO MUNICIPALITIES	-	-	-	-
	STATE AID TO MUNICIPALITIES	-	-	-	-
0035	Bicycle Program	3.00	-	-	3.00
	Public Transportation	4.00	-	-	4.00
	Rail Division Aeronautics	7.00	-	-	7.00
	Ferry Administration	16.00 13.00	-	-	16.00 13.00
	Ferry Operations	-	-	-	-
	Railroad Program	-	-	-	-
7830	Airports Program	-	-	-	-
7831	Public Transportation - Highway Fund MULTI-MODAL	43.00		<u> </u>	43.00
	Governor's Highway Safety Program Governor's Highway Safety Program	5.00	-	-	5.00
7020	GOVERNOR'S HIGHWAY SAFETY PROGRAM	5.00	-	-	5.00
0049	Driver Licensing		-		-
	Motor Vehicle Exhaust Emissions	109.00	-	-	109.00
7050	DMV - Commissioner's Office	49.00	-	-	49.00
	DMV Field Services	951.00	-	<u>-</u>	951.00
	DMV Processing Services	274.00	6.00	-	280.00
7060	License and Theft Bureau DIVISION OF MOTOR VEHICLES	175.00 1,558.00	6.00		175.00 1,564.00
		1,330.00	0.00		1,304.00
	Department of Revenue - International Registration Plan	-	-	-	-
	Department of Agriculture - Gasoline Inspection Fee	-	-	-	-
	Department of Revenue - Gasoline Tax Collections DHHS - Chemical Testing	-	-	-	-
0889	Office of State Budget and Management -Civil Penalty	-	-		-
0893	Office of State Controller - Best Shared Services	-	-	-	-
	State Ethics Commission	-	-	-	-
7834	Motor Carrier Safety	-	-	-	-

	ment of Transportation	Bara	Landalada	Desired.	
Budge	t Code 84210	Base	Legislative	Revised	
Fund Code	Fund Name	Total Requirements	Net Appropriation		
	OTHER STATE AGENCIES	-	-	-	-
	General Fund - Sales Tax Exemption	-	-	-	-
1165	General Fund - Highway Patrol	-	-	-	-
	TRANSFER TO GENERAL FUND	-	-	-	-
	Reserve - Global TransPark	-	-	-	-
1288	North Carolina State Ports Authority	-	-	-	-
	TRANSFER TO AUTHORITIES	-	-	-	-
2074					
	Employer's Contribution - Retirement	-	-	-	-
	Legislative Salary Increases Legislative Salary Increases-Compensation Bonus	-	-	-	-
	Stormwater Management	-	-	-	-
	State Fire Protection Grant Fund	-		-	-
	Consolidated Call Center	 	-		
	Reserve - Visitor Center	-	-	-	-
	Reserve - State Employee Medical Plan		-	-	-
	Reserve - Minority Contractor Development	-	-	-	-
	Reserve - Administration Reduction	-	-		-
	Workers' Compensation Adjustment Reserve	-	-	-	-
	OTHER RESERVES	-	-		-
0892	GARVEE Bond Redemption	-	-	-	-
	DEBT SERVICE	-	-	-	-
7826	Capital Improvements	-	-	-	-
	CAPITAL IMPROVEMENTS	-	-	-	-
0704	Legal - Field	45.00	_	-	45.00
	Engineer Trainee Program	44.00	-	-	44.00
	Governor's Highway Safety Program	7.00	-		7.00
	Director of Preconstruction - Field	-	-	-	-
	Utilities Unit - Engineering and Encroachments	21.00	-	-	21.00
	Utilities Unit - Field	17.00	-	-	17.00
1068	Materials and Tests - Field	180.00	-	-	180.00
1071	Construction Unit - Field	22.00	-	•	22.00
	Roadside Environmental Unit - SW Field	37.00	-	•	37.00
	Office of Civil Rights - Field	22.00	-	-	22.00
	Safe Routes to School - Field	1.00	-	-	1.00
	Public Information - Field	7.00	-	-	7.00
	Strategic Prioritization - Office of Transportation - Field	2.00	-	-	2.00
	HR Talent Management - Field	1.00	-	-	1.00
	Governance Office - Field Inspector General - Field	5.00	-	-	5.00
	State Road Maintenance - Field	16.00	-	-	16.00
	State Road Maintenance - Field	3.00	-		3.00
	Performance Metrics Management	2.00	-	-	2.00
	Program Development - Field	14.00	_	_	14.00
	01 Field	414.00	-	-	414.00
	02 Field	348.00	-	-	348.00
7265	03 Field	360.00	-	-	360.00
	04 Field	401.00	-	-	401.00
	05 Field	446.00	-	•	446.00
	06 Field	375.00	-	-	375.00
	07 Field	340.00	-	-	340.00
	08 Field	383.00	-	-	383.00
	09 Field	309.00	-	-	309.00
	10 Field	358.00	-	-	358.00
	11 Field 12 Field	456.00 333.00	-	-	456.00 333.00
	12 I IGIU		-	-	
	13 Field	385.00	-	-	385.00

Depart	ment of Transportation				
	t Code 84210	Base	Legislative	Changes	Revised
Fund Code	Fund Name	Total Requirements	Net Appropriation	Receipts	Total Requirements
7610	IT - Field	158.00	-	-	158.00
7615	Ferry	451.00	-	-	451.00
7620	Facilities Management and Operations Support	9.00	-	-	9.00
7625	Preconstruction Design - Field	204.00	-	-	204.00
7626	Technical Services - Field	268.00	-	-	268.00
7627	Structure Management - Field	189.00	-	-	189.00
7665	Construction Materials - Field	-	-	-	-
7671	Traffic Mobility and Safety	165.00	-	-	165.00
7675	Right of Way - Field	61.00	-	-	61.00
7685	Transportation Planning Program - Field	109.00	-	7.00	116.00
7690	IT Group	119.00	-	-	119.00
7695	Project Development and Environmental Analysis - Field	97.00	-	-	97.00
7700	Construction and Maintenance - Field	1,103.00	-	-	1,103.00
7705	Grants - Field	71.00	-	-	71.00
7710	Equipment and Inventory Unit	936.00	-	-	936.00
	FIELD OPERATIONS	9,725.00	-	7.00	9,732.00
DEPT-	L WIDE				
	Vacant Positions		-	(400.00)	(400.00)
	DEPARTMENT-WIDE ITEMS	-	-	(400.00)	(400.00)
Total F	TE	12,316.00	6.00	(392.00)	11,930.00

Highway Fund

HIGHWAY FUND

FY 17-18

\$750,000

FY 18-19

\$750,000

R

Recommended Base Budget

\$2,008,820,259

\$2,008,845,217

Legislative Changes

Adjustments to Availability

1 Division of Motor Vehicles (DMV) Hearing Fees

Fund Code: N/A

Increases forecasted revenue by \$2,150,000 in FY 2017-18 and \$4,300,000 in FY 2018-19 based on the implementation of DMV hearing fees, effective January 1, 2018.

2 HUT Lease Proceeds

Fund Code: N/A

Transfers recurring funds of \$10,000,000 from short-term vehicle lease proceeds to the Highway Fund for capital improvements at commercial airports.

Administration- DOH

3 Matching Grant Funds

Fund Code: 7070

Provides funding to planning organizations for a portion of the 20% federal matching requirement for State Planning and Research funds. The revised net appropriation for the Transportation Planning Branch is \$750,000 in each year of the biennium.

Administration- DOT

4 Financial- Toll Revenue Accountant Position

Fund Code: 7020

Establishes a Highway Trust Fund-supported Accountant position (salary: \$59,342), effective July 1, 2018, to support additional requirements associated with the opening of the I-77 managed lane and Monroe Connector projects. Receipts total \$80,500 in FY 2018-19.

Senate Appropriations Committee on Department of Transportation	FY 17-18		FY 18-19	
5 IT- Credit Card Replacement Fund Code: 7025 Provides funding for the purchase of 1,700 credit card readers to be used by DMV and License Plate Agency offices. The revised net appropriation for Information Technology is \$53,890,858 in FY 2017-18 and \$51,844,902 in FY 2018-19.	\$2,070,914	NR		
Capital				
6 Asset Management Long Range Facility Planning Fund Code: 7826	\$250,000	NR	\$250,000	NR
Provides funding for long range site planning across the State at larger Department of Transportation (DOT) facilities. The revised net appropriation for capital expenditures is \$9,616,700 in FY 2017-18 and \$8,600,000 in FY 2018-19.				
7 Capital Projects Fund Code: 7826	\$3,000,000	NR	\$3,000,000	NR
Provides funds for additional capital projects. The revised net appropriation for capital expenditures is \$9,616,700 in FY 2017-18 and \$8,600,000 in FY 2018-19.				
8 QMS Lab/Resident Engineer's office Fund Code: 7826	\$1,254,000	NR		
Provides funding for a 5,500 square foot Quality Management System lab and Resident Engineer's office in Guilford County. The revised net appropriation for capital expenditures is \$9,616,700 in FY 2017-18 and \$8,600,000 in FY 2018-19.				
9 Repairs and Renovations Fund Code: 7826	\$5,112,700	NR	\$5,350,000 !	NR
Provides funding for repairs and renovations. The revised net appropriation for capital expenditures is \$9,616,700 in FY 2017-18 and \$8,600,000 in FY 2018-19.	ψ5,112,100		ψ0,000,000···	

Senate Appropriations Committee on Department of Transportation

FY 17-18

(\$8,259,878)

R

FY 18-19

(\$8,259,878)

R

Construction

10 Eliminate Construction Fund Codes

Fund Code: 7814, 7837, 7838

Eliminates funding to the Access and Service Roads account (Fund Code 7814), the Small Urban Construction account (Fund Code 7837) and the Economic Development account (Fund Code 7838) and transfers funding to the new Mobility/Modernization Program. The revised net appropriation to each of the three accounts is \$0 in each year of the biennium.

11 Mobility/Modernization Fund

Fund Code: N/A \$40,000,000 NR \$40,000,000 NR

Establishes a new fund for immediate need construction projects. 60% of the funds will be divided equally among the 14 Division Engineers for high impact construction projects, such as intersection and operational improvements. 25% of the funds will be used for safety and mobility projects that reduce congestion. 15% of the funds are provided to the Secretary of Transportation for economic development projects. The revised net appropriation for Mobility/Modernization is \$40,000,000 in each year of the biennium.

Department Wide

12 Vacant Positions

Fund Code: N/A

Eliminates 400 receipt-supported positions throughout DOT. Receipts total \$14,000,000 in each year of the biennium.

Division of Motor Vehicles (DMV)

13 Hearings Unit

Fund Code: 7056 \$2,950,000 NR \$500,000 NR

Adjusts funding based on the revised implementation date of January 1, 2018 for DMV hearing fees. The revised net appropriation for the DMV Hearings Unit is \$2,950,000 in FY 2017-18 and \$500,000 in FY 2018-19.

14 License Plate Agency Compensation

Fund Code: 7055 \$4,210,000 NR \$4,210,000 NR

Realigns funding for Branch Agent Compensation based on historical actuals. The revised net appropriation for Branch Agent Compensation is \$12,974,738 in each year of the biennium.

Senate Appropriations Committee on Department of Transportation	FY 17-18		FY 18-19	
15 Medical Review Program Fund Code: 7056	(\$519,623)	R	(\$800,944)	R
Converts 5 temporary Nurse Consultant positions and 1 Administrative Assistant IV position to permanent positions. Eliminates funding for 5 temporary Nurse Consultant positions and provides funding for 1 additional temporary Administrative Assistant IV position, expiring on June 30, 2018. The revised net appropriation for DMV Processing Services is \$12,272,206 in FY 2017-18 and \$9,540,885 in FY 2018-19.	6.00		6.00	
16 Online and Enhanced Services Fund Code: 7050	\$500,000	NR	\$500,000	NR
Provides funding for a multi-channel public outreach campaign to promote DMV online and enhanced services. The revised net appropriation for advertising/marketing is \$560,554 in each year of the biennium.				
Intermodal				
17 Aviation- Commercial Airports Fund Code: 7830	\$10,000,000 \$30,000,000	R NR	\$50,000,000	R
Increases funding for capital improvements at commercial airports. The revised net appropriation for the Airports Program is \$92,217,417 in FY 2017-18 and \$101,917,417 in FY 2018-19.				
18 Aviation Fuel Tax- Statutory Adjustment Fund Code: 7830	\$5,700,000	R	\$5,400,000	R
Increases revenue to reflect the revised revenue estimate of the Aviation Fuel Tax for the Aviation Division per G.S. 105-164.44M. The revised net appropriation for the Airports Program is \$92,217,417 in FY 2017-18 and \$101,917,417 in FY 2018-19.				
19 Public Transportation- Regional Consolidation and Regional Coordination				
Fund Code: 7831	\$250,000	NR	\$250,000	NR
Establishes a new Regional Consolidation and Regional Coordination Program to encourage regional consolidation and regional coordination of public transit systems. The revised net appropriation for Public Transportation is \$92,093,069 in each year of the biennium.				

Senate Appropriations Committee on Department of Transportation	FY 17-18		FY 18-19	
20 Rail- Equipment Overhaul Fund Code: N/A	\$1,200,000 \$3,443,000	R NR	\$1,200,000 \$3,634,000	R NR
Establishes a new Rail Equipment Overhaul Fund for the overhaul and improvement of rail equipment. The revised net appropriation for the Rail Equipment Overhaul Program is \$4,643,000 in FY 2017-18 and \$4,834,000 in FY 2018-19.				
21 Rail- Federal Match Fund Code: 7829	\$1,597,200	R	\$1,597,200	R
Provides funding for matching federal Congestion Mitigation and Air Quality grants. The revised net appropriation for the Rail Program is \$38,395,005 in each year of the biennium.				
Maintenance				
22 Bridge Preservation Fund Code: N/A	\$80,000,000	R	\$90,000,000	R
Establishes a new Bridge Preservation Fund to employ cost effective solutions to maximize bridge life and lower lifetime cost. The revised net appropriation for the Bridge Preservation Program is \$80,000,000 in FY 2017-18 and \$90,000,000 in FY 2018-19.				
23 Bridge Program Fund Code: 7839	\$38,000,000	R	\$38,000,000	R
Provides \$30,000,000 to replace deficient bridges costing more than \$20,000,000 and provides \$8,000,000 to meet the 2015 directive to reduce the total number of structurally deficient bridges to 10% of the bridge inventory by 2030. The revised net appropriation for the Bridge Program is \$281,158,738 in each year of the biennium.				
24 Bridge Program- Statutory Adjustment Fund Code: 7839	\$580,000	R	\$580,000	R
Adjusts funding for the Bridge Program based on the revised revenue forecast. This program receives the balance of funds generated from the Gasoline Inspection Fee after deducting expenses for the Department of Revenue for collecting the tax and expenses for the Department of Agriculture and Consumer Services for fuel inspection. The revised net appropriation for the Bridge Program is \$281,158,738 in each year of the biennium.				

Senate Appropriations Committee on Department of Transportation

FY 17-18

FY 18-19

25 Contract Resurfacing

Fund Code: 7824

(\$10,000,000) NR

Decreases funding for contract resurfacing activities. The revised net appropriation for Contract Resurfacing is \$320,930,736 in FY 2017-18 and \$342.508.732 in FY 2018-19.

26 General Maintenance Reserve (GMR)

(\$142,636,175)

R (\$121,448,179)

R

Fund Code: 0934

Transfers funding for bridge preservation and the Roadside Environmental Unit and increases GMR funds by \$54,363,825 in FY 2017-18 and \$75,551,821 in FY 2018-19 to address critical maintenance needs. The revised net appropriation for the General Maintenance Reserve is \$320,729,736 in FY 2017-18 and \$341,917,732 in FY 2018-19.

27 Pavement Preservation

\$30,000,000 R

\$40,000,000

Fund Code: 7841

Increases funding for pavement preservation activities and authorizes the use of the funds for pavement markings and markers. The revised net appropriation for the Pavement Preservation Program is \$115,161,756 in FY 2017-18 and \$125,161,756 in FY 2018-19.

28 Roadside Environmental

\$104,000,000

\$104.000.000

R

R

Fund Code: N/A

Establishes a new Roadside Environmental Fund dedicated to funding for vegetation management, mowing, litter prevention and removal, beautification efforts, rest areas, and guardrail replacements. The revised net appropriation for the Roadside Environmental Program is \$104,000,000 in each year of the biennium.

Reserves

29 Compensation Increase Reserve

\$7,293,491

\$7,293,491

R

Fund Code: 0873

Provides funding for a salary increase equal to the greater of 1.5% of an employee's base salary or \$750. Total revised net appropriations for State and local employee salaries are \$12 billion in FY 2017-18 and \$12.2 billion in FY 2018-19.

Senate Appropriations Committee on Department of Transportation	FY 17-18		FY 18-19	
30 State Health Plan Reserve Fund Code: 0885	\$1,325,625	R	\$2,809,063	R
Provides additional funding to continue health benefit coverage for enrolled active employees supported in each year of the biennium. The revised net appropriation for enrolled active employees is \$37.0 million in FY 2017-18 and \$38.5 million in FY 2018-19.				
31 State Retirement Contribution Fund Code: 0871	\$996,928	R	\$5,045,061	R
Increases the State's contribution for members of the Teachers' and State Employees' Retirement System (TSERS) to fund the actuarially determined contribution and increased retiree medical premiums in each year of the biennium. The revised net appropriation for TSERS is \$50.3 million in FY 2017-18 and \$54.4 million in FY 2018-19.				
Transfers				
32 Data Analytics Fund Code: 7020	\$3,800,000	R	\$3,800,000	R
Provides funding to continue and enhance DOT's existing contract for transportation analytics services. Funds shall be used to continue the development and optimization of cash flow models, to improve data management, and to support additional analytics services in order to improve the efficiency and operations of DOT. The revised net appropriation for data analytics is \$3,800,000 in each year of the biennium.				
33 Fire Protection Grant Funds Fund Code: 0878	\$158,000	R	\$158,000	R
Continues the funding for fire protection of DOT buildings across the State. These funds go out to local fire districts for fire protection of State government buildings. This continues the transfer of \$158,000 from DOT to the Office of the State Fire Marshal. The revised net appropriation for the Fire Protection Program is \$158,000 in each year of the biennium.				
34 Global TransPark	\$400 000	NR	\$400,000	NR
Fund Code: 0869 Provides funding for the development of a strategic plan, contracted marketing services, and operating support. The revised net appropriation for the Global TransPark is \$1,150,000 in each year of the biennium.	\$400,000	INIX	\$400,000	INIX

FY 17-18

FY 18-19

35 State Ports Authority

Fund Code: 1288

Eliminates the Highway Fund appropriation to the North Carolina State Ports Authority and Fund Code 1288 and transfers remaining funds in the Highway Fund to the new Ports Authority Fund established in the Highway Trust Fund.

(\$35,000,000) R (\$35,000,000) R

Transportation Planning Branch

36 Corridor Development Unit

Fund Code: 7685

Establishes a new Corridor Development Unit in the Division of Planning and Programming to assist small Metropolitan Planning Organizations (MPO) and Rural Transportation Planning Organizations (RPO) in defining projects included in long-range planning documents. This unit will be staffed by 6 Engineers/Planners (\$64,273 salary/\$98,903 with benefits) and one Engineering Supervisor (\$90,912 salary/ \$137,550 with benefits) located in Raleigh. The total cost of the 7 new receipt-supported positions is \$730,968. The revised net appropriation for the Transportation Planning Branch is \$0 in each year of the biennium.

37 Corridor Development Unit

Fund Code: 7685

Directs DOT to convert 14 vacant receipt-supported positions to 14 Engineers/Planners, with a salary commensurate to the Division Planning Engineers. These positions, to be located in each Highway Division, will serve as the main DOT contact for small MPOs and RPOs for planning purposes. The revised net appropriation for the Transportation Planning Branch is \$0 in each year of the biennium.

Total Legislative Changes	\$98,985,568	\$98,985,568 R \$185,123,8		
Total Edgiolativo Ghangee	\$83,440,614	NR	\$58,094,000	NR
Total Position Changes	6.00		6.00	
Revised Budget	\$2,191,246,441		\$2,252,063,031	

Department of Transportation Budget Code 84290

	Highwa	ay Trust Fund Budg	jet	
		FY 2017-18	FY 2018-19	
Base Budget				
Requirements	\$	1,371,280,000	\$	1,371,280,000
Receipts	\$	-	\$	-
Net Appropriation	\$	1,371,280,000	\$	1,371,280,000
Legislative Changes				
Requirements	\$	176,334,829	\$	215,040,316
Receipts	\$	-	\$	-
Net Appropriation	\$	176,334,829	\$	215,040,316
Revised Budget				
Requirements	\$	1,547,614,829	\$	1,586,320,316
Receipts	\$	-	\$	-
Net Appropriation	\$	1,547,614,829	\$	1,586,320,316
	Highv	way Trust Fund FTE		
Base Budget		0.00		0.00
Legislative Changes		0.00		0.00
Revised Budget		0.00		0.00

Depar	tment of Transportation									
Budge	et Code 84290 Base Budget			<u>Legislative Changes</u>			Revised Budget			
Fund				Net			Net			Net
Code	Fund Name	Requirements	Receipts	Appropriation	Requirements	Receipts	Appropriation	Requirements	Receipts	Appropriation
6002	Program Administration	35,156,560	-	35,156,560	-	-	-	35,156,560	-	35,156,560
6005	Bond Redemption	51,785,964	-	51,785,964	(8,851,361)		(8,851,361)	42,934,603	-	42,934,603
6006	Bond Interest	9,226,265	-	9,226,265	-	-	-	9,226,265	-	9,226,265
6008	Turnpike Authority	49,000,000	-	49,000,000	-	-	-	49,000,000	-	49,000,000
6012	Transfer to Visitor Center	400,000	-	400,000	-	-	-	400,000	-	400,000
9071	FHWA State Match - Highway Trust Fund	4,640,000	-	4,640,000	-	-	-	4,640,000	-	4,640,000
	North Carolina State Ports Authority	-	-	-	45,000,000	•	45,000,000	45,000,000	-	45,000,000
9075	Strategic Prioritization	1,221,071,211	-	1,221,071,211	140,186,190	-	140,186,190	1,361,257,401	-	1,361,257,401
Total		\$ 1,371,280,000		\$ 1,371,280,000	\$ 176,334,829	\$ -	\$ 176,334,829	\$ 1,547,614,829	\$ -	\$ 1,547,614,829

	tment of Transportation at Code 84290		Base Budget		Le	egislative Change	es		Revised Budget	
Fund Code	Fund Name	Requirements	Receipts	Net Appropriation	Requirements	Receipts	Net Appropriation	Requirements	Receipts	Net Appropriation
6002	Program Administration	35,156,560	-	35,156,560	-	-	-	35,156,560	-	35,156,560
6005	Bond Redemption	51,785,964	-	51,785,964	(10,975,777)		(10,975,777)	40,810,187	-	40,810,187
6006	Bond Interest	9,226,265	-	9,226,265	-	-	-	9,226,265	-	9,226,265
6008	Turnpike Authority	49,000,000	-	49,000,000	-	-	-	49,000,000	-	49,000,000
6012	Transfer to Visitor Center	400,000	-	400,000	-	-	-	400,000	-	400,000
9071	FHWA State Match - Highway Trust Fund	4,640,000	-	4,640,000	-	-	-	4,640,000	-	4,640,000
	North Carolina State Ports Authority	-	-	-	45,000,000	-	45,000,000	45,000,000	-	45,000,000
9075	Strategic Prioritization	1,221,071,211		1,221,071,211	181,016,093	-	181,016,093	1,402,087,304	-	1,402,087,304
Total		\$ 1,371,280,000		\$1,371,280,000	\$ 215,040,316	\$ -	\$ 215,040,316	\$ 1,586,320,316	\$ -	\$ 1,586,320,316

Highway Trust Fund

Tilgilway Trast Falla	HIGI	HIGHWAY TRUST FUND				
Recommended Base Budget	FY 17-18 \$1,371,280,000		FY 18-19 \$1,371,280,000	ĺ		
Legislative Changes						
Construction						
38 Strategic Transportation Investments Fund Code: 9075	\$140,186,190	R	\$181,016,093	R		
Modifies funding to the Strategic Transportation Investments (STI) Program. The revised net appropriation for STI is \$1,356,617,401 in FY 2017-18 and \$1,397,447,304 in FY 2018-19.						
Debt Service						
39 Adjustment for Debt Service Payment Fund Code: 6005	(\$8,851,361)	R	(\$10,975,777)	R		
Adjusts the amount budgeted for debt service payments to accurately reflect the principal and interest due based on the current repayment schedule. The revised net appropriation for debt redemption is \$42,934,603 in FY 2017-18 and \$40,810,187 in FY 2018-19.						
Transfers						
40 State Ports Authority Fund Code: N/A	\$45,000,000	R	\$45,000,000	R		
Total Logislative Changes	\$176,334,829	R	\$215,040,316	R		
Total Legislative Changes						
Total Position Changes						
Revised Budget	\$1,547,614,829		\$1,586,320,316			

Turnpike Authority

	FY 2	017-18	FY 20	18-19
Beginning Unreserved Fund Balance		\$0		
Recommended Budget				
Requirements	\$107,9	13,848	\$107,91	13,848
Receipts	\$107,9	13,848	\$107,91	3,848
Positions		13.00		13.00
Legislative Changes				
Requirements:				
Adjustment to Debt Service	\$3,452,000	R	\$7,375,000	R
Adjusts the amount budgeted for debt service		NR		NR
payments to accurately reflect the principal and interest due based on the current repayment schedule.	0.00		0.00	
Subtotal Legislative Changes	\$3,452,000	R	\$7,375,000	R
		NR		NR
	0.00		0.00	
Receipts:				
Debt Service Adjustment	\$3,452,000	R	\$7,375,000	R
Adjusts the amount budgeted for debt service				
payments to accurately reflect the principal and interest due based on the current repayment schedule.	\$0	NR	\$0	NR
Subtotal Legislative Changes	\$3,452,000	R	\$7,375,000	R
	\$0	NR	\$0	NR

Budget Code: 64208

Turnpike Authority Page K 32

	FY 2017-18	FY 2018-19
Revised Total Requirements		
Revised Total Receipts	\$111,365,848	\$115,288,848
Change in Fund Balance		
Total Positions	13.00	13.00

Unappropriated Balance Remaining

Turnpike Authority Page K 33



Reserves, Debt Service, and Other Adjustments Section L



Statewide Reserves Multiple Budget Codes

	General Fund Budget	
	FY 2017-18	FY 2018-19
Base Budget		
Requirements	\$728,872,213	\$728,872,213
Receipts	\$18,653,595	\$18,653,595
Net Appropriation	\$710,218,618	\$710,218,618
Legislative Changes		
Requirements	\$269,900,855	\$280,805,096
Receipts	\$0	\$0
Net Appropriation	\$269,900,855	\$280,805,096
Revised Budget		
Requirements	\$998,773,068	\$1,009,677,309
Receipts	\$18,653,595	\$18,653,595
Net Appropriation	\$980,119,473	\$991,023,714
	General Fund FTE	
Base Budget	0.00	0.00
Legislative Changes	0.00	0.00
Revised Budget	0.00	0.00

Summary of General Fund Appropriations Fiscal Year 2017-18 2017 Legislative Session

Statewide	e Reserves									
	code Multiple	Base Budget Legislative Changes					Revised Budget			
				NI-4		<u> </u>				Not
Budget				Net			Net			Net
Code	Budget Code Name	Requirements	Receipts	Appropriation	Requirements	Receipts	Appropriation	Requirements	Receipts	Appropriation
19420	General Debt Service	721,755,833	18,653,595	703,102,238	24,064,101	-	24,064,101	745,819,934	18,653,595	727,166,339
19425	Federal Reimbursement - Debt Service	1,616,380	-	1,616,380	-	-	-	1,616,380	-	1,616,380
19001	Contingency and Emergency Reserve	5,000,000		5,000,000	-	-	-	5,000,000	-	5,000,000
19068	GF- Pending Legislation	500,000	-	500,000	-	-	-	500,000	-	500,000
Undesign	nated Items									
N/A	UNC System Growth Reserve	-	-	-	46,571,112	-	46,571,112	46,571,112	-	46,571,112
N/A	Film and Entertainment Grant Fund Reserve	-		-	15,000,000	ī	15,000,000	15,000,000		15,000,000
N/A	NC Promise Tuition Plan Reserve	-		-	-	-	-	-	-	-
N/A	Public Schools ADM Reserve	-	-	-	-	-	-	-	-	-
N/A	Reserve for State Match for Disaster Recovery	-	-	-	80,000,000	-	80,000,000	80,000,000	-	80,000,000
N/A	Supplementary Funding for Disaster Recovery Act	-	-	-	70,000,000	-	70,000,000	70,000,000	-	70,000,000
N/A	Enterprise Resource Planning Project	-			3,000,000	-	3,000,000	3,000,000	-	3,000,000
N/A	Classification and Compensation System	-	-	-	3,900,000	-	3,900,000	3,900,000	-	3,900,000
N/A	Pay Plan Reserve	-	-	-	20,365,642	-	20,365,642	20,365,642	-	20,365,642
N/A	Workers' Compensation Settlement Reserve	-	-	-	2,000,000	-	2,000,000	2,000,000	-	2,000,000
N/A	Salary Adjustment Fund	-	-	-	5,000,000	-	5,000,000	5,000,000	-	5,000,000
									_	
							-			
Total		\$728,872,213	\$18,653,595	\$710,218,618	\$269,900,855	\$0	\$269,900,855	\$998,773,068	\$18,653,595	\$980,119,473

Summary of General Fund Appropriations Fiscal Year 2018-19 2017 Legislative Session

Statewide Reserves										
Budget Code Multiple		Base Budget		Leg	Legislative Changes			Revised Budget		
Budget			Net			Net			Net	
Code Budget Code Name	Requirements	Receipts	Appropriation	Requirements	Receipts	Appropriation	Requirements	Receipts	Appropriation	
19420 General Debt Service	721,755,833	18,653,595	703,102,238	67,356,498	-	67,356,498	789,112,331	18,653,595	770,458,736	
19425 Federal Reimbursement - Debt Service	1,616,380	-	1,616,380	-	-	-	1,616,380	-	1,616,380	
19001 Contingency and Emergency Reserve	5,000,000	-	5,000,000	-	-	-	5,000,000	-	5,000,000	
19068 GF- Pending Legislation	500,000	-	500,000	-	-	-	500,000	-	500,000	
Undesignated Items										
N/A UNC System Growth Reserve	-	-	-	94,734,518	-	94,734,518	94,734,518	-	94,734,518	
N/A Film and Entertainment Grant Fund Reserve	-	-	-	15,000,000	-	15,000,000	15,000,000	-	15,000,000	
N/A NC Promise Tuition Plan Reserve	-	-	-	11,000,000	-	11,000,000	11,000,000	-	11,000,000	
N/A Public Schools ADM Reserve	-	-	-	48,410,289	-	48,410,289	48,410,289	-	48,410,289	
N/A Reserve for State Match for Disaster Recovery	-	-	-		-	-	-	-	-	
N/A Supplementary Funding for Disaster Recovery	Act -	-	-		-	-	-	-	-	
N/A Enterprise Resource Planning Project	-		-	10,000,000		10,000,000	10,000,000	-	10,000,000	
N/A Classification and Compensation System	-	-	-	7,800,000	-	7,800,000	7,800,000	-	7,800,000	
N/A Pay Plan Reserve	-	-	=	21,503,791	-	21,503,791	21,503,791	-	21,503,791	
N/A Workers' Compensation Settlement Reserve	-	-	=	-	-	-	-	-	-	
N/A Salary Adjustment Fund	-	-	-	5,000,000	-	5,000,000	5,000,000	-	5,000,000	
			·		·				·	
						-				
Total	\$728,872,213	\$18,653,595	\$710,218,618	\$280,805,096	\$0	\$280,805,096	\$1,009,677,309	\$18,653,595	\$991,023,714	

Summary of General Fund Total Requirements FTE Fiscal Year 2017-18 2017 Legislative Session

Budget Co	de Multiple	Base	<u>Legislative</u>	Revised	
Budget Code	Budget Code Name	Total Requirements	Net Appropriation	Receipts	Total Requirements
19420	General Debt Service	-	-	-	-
19425	Federal Reimbursement - Debt Service	-	-	-	-
19001	Contingency and Emergency Reserve	-	-	-	-
19068	GF- Pending Legislation	-	-	-	-
N/A	UNC System Growth Reserve	-	-	-	-
N/A	Film and Entertainment Grant Fund Reserve	-	-	-	-
N/A	NC Promise Tuition Plan Reserve	=	-	-	-
N/A	Public Schools ADM Reserve	=	-	-	-
N/A	Reserve for State Match for Disaster Recovery	=	-	-	-
N/A	Supplementary Funding for Disaster Recovery Act	-	-	-	-
N/A	Classification and Compensation System	-	-	-	-
N/A	Pay Plan Reserve	-	-	-	-
N/A	Workers' Compensation Settlement Reserve	-	-	-	-
N/A	Salary Adjustment Fund	-	-	-	-
					-
					-
					-
otal FTE		-	-	-	-

Summary of General Fund Total Requirements FTE Fiscal Year 2018-19 2017 Legislative Session

Budget C	Code Multiple	<u>Base</u>	<u>Legislative</u>	<u>Changes</u>	Revised
Budget Code	Budget Code Name	Total Requirements	Net Appropriation	Receipts	Total Requirements
19420	General Debt Service	-	-	-	-
19425	Federal Reimbursement - Debt Service	-	-	-	-
19001	Contingency and Emergency Reserve	-	-	-	-
19068	GF- Pending Legislation	-	-	-	-
N/A	UNC System Growth Reserve	-	-	-	-
N/A	Film and Entertainment Grant Fund Reserve	-	-	-	-
N/A	NC Promise Tuition Plan Reserve	-	-	-	-
N/A	Public Schools ADM Reserve	-	-	-	-
N/A	Reserve for State Match for Disaster Recovery	-	-	-	-
N/A	Supplementary Funding for Disaster Recovery Act	-	-	-	-
N/A	Classification and Compensation System	-	-	-	-
N/A	Pay Plan Reserve	-	-	-	-
N/A	Workers' Compensation Settlement Reserve	-	-	=	-
N/A	Salary Adjustment Fund	-	-	-	-
					-
Total FTE		-	-	-	-

Statewide Reserves

Recommended Base Budget	FY 17-18 \$710,218,618		FY 18-19 \$710,218,618	
Legislative Changes				
A. Salaries and Benefits				
1 Classification and Compensation System Budget Code: N/A	\$3,900,000	R	\$7,800,000	R
Provides funding to be used to implement the new Classification and Compensation system for State employees. These funds are to increase salaries for any net appropriation supported salary to the minimum of their salary range under the new System.				
2 Pay Plan Reserve Budget Code: N/A	\$20,365,642	NR	\$21,503,791	NR
Creates a new Reserve to fill any shortfall in salary and benefits appropriations for positions compensated pursuant to an eligible pay plan. The revised net appropriation to the Reserve in FY 2017-18 is \$20.4 million and \$21.5 million in FY 2018-19.				
3 Workers' Compensation Settlement Reserve Budget Code: N/A	\$2,000,000	NR		
Provides nonrecurring funding to the Office of State Human Resources to close existing workers' compensation claims.				
4 Salary Adjustment Fund Budget Code: N/A	\$5,000,000	R	\$5,000,000	R
Provides \$5 million in recurring funds to provide additional compensation to positions that are difficult to recruit or retain.				
Total revised net appropriations for State and local employee salaries are \$12 billion in FY 2017-18 and \$12.2 billion in FY 2018-19.				

Senate Committee on Appropriations/Base Budget	FY 17-18		FY 18-19	r
B. Debt Service				
5 Debt Service Adjustment Budget Code: 19420	\$24,064,101	R	\$67,356,498	R
Increases the General Fund debt service funding to pay increased costs anticipated for the Connect NC Bond. The revised net appropriation for debt service in FY 2017-18 is \$727,166,339. The revised net appropriation for debt service in FY 2018-19 is \$770,458,736.				
C. Other Reserves				
6 Film and Entertainment Grant Fund Budget Code: N/A	\$15,000,000	R	\$15,000,000	R
Provides a reserve for the Film and Entertainment Grant Fund established in G.S. 143B-437.02A, to encourage the production of motion pictures, television shows, and commercials and to develop the filmmaking industry within the State. Available expenditures for this program in FY 2017-18 are projected to be \$30.0 million, which includes \$15.0 million in net appropriations and a projected unencumbered fund balance of \$15.0 million.				
7 NC Promise Tuition Plan Budget Code: N/A			\$11,000,000	R
Establishes a Reserve for NC Promise, which sets tuition at \$500 per semester for North Carolina residents at three UNC institutions (G.S. 116-143.11). This reserve will be used to support increased enrollment at each institution. After this reserve is distributed in FY 2018-19, the revised net appropriation for NC Promise would be \$51 million.				
8 University of North Carolina System Growth Reserve Budget Code: N/A	\$46,571,112	R	\$94,734,518	R
Provides funds for enrollment increases for the University of North Carolina system to be held in a reserve under the control of the Office of State Budget and Management, and to be distributed to the campuses upon verification of actual enrollment changes.				
9 Public Schools Average Daily Membership (ADM) Budget Code: N/A			\$48,410,289	R
Provides additional funds for projected increases in allotted ADM in FY 2018-19. There is projected to be an additional 8,239 students in FY 2018-19 as compared to FY 2017-18. Total allotted ADM for FY 2018-19 is 1,560,877. Funding for increased ADM in FY 2017-18 is provided in the Department of Public Instruction budget in the Education section of the Committee Report.				

Senate Committee on Appropriations/Base Budget	FY 17-18		FY 18-19	
10 Additional Funding to Supplement Disaster Recovery Act Budget Code: N/A	\$70,000,000	NR		
Provides funds for emergencies and disasters to the State Emergency Response and Disaster Relief Fund as specified in G.S. 166A-19.42. These funds are to be used to address unmet needs related to the disasters covered by the Disaster Recovery Act of 2016 (S.L. 2016-124), as directed by the General Assembly. Overall State funding for disaster recovery as a result of this appropriations act is increased from \$200,928,370 to \$350,928,370.				
11 State Match for Disaster Recovery				
Budget Code: N/A	\$80,000,000	NR		
Provides funds for emergencies and disasters to the State Emergency Response and Disaster Relief Fund as specified in G.S. 166A-19.42. These funds are to be used to provide the State match for federal disaster assistance programs to supplement the \$66,228,370 in State match under the Disaster Recover Act of 2016, S.L. 2016-124. Overall State funding for disaster recovery as a result of this appropriations act is increased from \$200,928,370 to \$350,928,370.				
12 Enterprise Resource Planning				
Budget Code: N/A	\$3,000,000	NR	\$10,000,000	NR
Provides funds for the creation of an Enterprise Resource Planning (ERP) system. The revised net appropriation for the ERP system is \$13 million for the biennium.				
	\$94,535,213	R	\$249,301,305	R
Total Legislative Changes	\$175,365,642	NR	\$31,503,791	NR
Total Position Changes	Ţ., 0,000,04 2		ψο 1,000,101	

\$980,119,473

\$991,023,714

Statewide Reserves Page L 8

Revised Budget

Capital Section M



Capital Fund Budget Budget Code 19600

	General Fund Budget	
	FY 2017-18	FY 2018-19
Base Budget		
Requirements	\$0	\$0
Receipts	\$0	\$0
Net Appropriation	\$0	\$0
Legislative Changes		
Requirements	\$45,651,000	\$0
Receipts	\$24,753,000	\$0
Net Appropriation	\$20,898,000	\$0
Revised Budget		
Requirements	\$45,651,000	\$0
Receipts	\$24,753,000	\$0
Net Appropriation	\$20,898,000	\$0
	General Fund FTE	
Base Budget	0.00	0.00
Legislative Changes	0.00	0.00
Revised Budget	0.00	0.00

Summary of General Fund Appropriations Fiscal Year 2017-18 2017 Legislative Session

Capita	I Fund Budget									
Budge	et Code 19600		Base Budget			gislative Chang	<u>es</u>	Revised Budget		
Fund Code	Fund Name	Requirements	Receipts	Net Appropriation	Requirements	Receipts	Net Appropriation	Requirements	Receipts	Net Appropriation
	Department of Environmental Quality			-	-		-	-	-	-
	Water Resources Development Projects	-	-	-	40,401,000	24,753,000	15,648,000	40,401,000	24,753,000	15,648,000
	Department of Military and Veterans Affairs		-	-	-	-	-	-	-	-
	Veterans Memorial		-	-	250,000	-	250,000	250,000	-	250,000
	Department of Natural and Cultural Resources		-	-	-	-	-		-	-
	Zoo Infrastructure Improvements		-	-	5,000,000	-	5,000,000	5,000,000	-	5,000,000
			-	-	-	-	-	-	-	-
			-	-	-	-	-	-	-	-
			-	-	-	-	-	-	-	-
			-	-	-	-	-	-	-	-
			-	-	-	-	-	-	-	-
			-	-	-	-	-	-	-	-
		-	-	-			-	-	-	-
Undes	ignated Items	-	-	-			-	-	-	-
		-	-	-			-	-	-	-
							-			
Total		\$0	\$0	\$0	\$45,651,000	\$24,753,000	\$20,898,000	\$45,651,000	\$24,753,000	\$20,898,000

Capital

GENERAL FUND

FY 17-18

FY 18-19

Recommended Base Budget

\$0

\$0

Department of Environmental Quality

1 Water Resources Development Projects

Fund Code: 19600

\$15,648,000

NR

Provides the State's share of Water Resources Development Projects. State funds will match \$14.1 million in federal funds and \$8.4 million in local funds. The Department will also utilize \$1.1 million in carry-forward funds. The revised net appropriation for Water Resources Development Projects is \$15.6 million.

Department of Military and Veterans Affairs

2 Veterans Memorial

NR **Fund Code: 19600** \$250,000

Provides \$250,000 to the Department of Military and Veterans Affairs for the construction of public facilities at the North Carolina Veterans Memorial Pavilion in Broadway, North Carolina. The revised net appropriation for this construction is \$250,000.

Department of Natural and Cultural Resources

3 Zoo Infrastructure Improvements

Fund Code: 19600 \$5,000,000 NR

Provides \$5 million to the North Carolina Zoological Park for infrastructure improvements to connect the new exhibit. The revised net appropriation for zoo infrastructure is \$5 million.

Senate Committee on Appropriations/Base Budget	FY 17-18	FY 18-19
Total Appropriation to Capital	\$20,898,000 NR	
Revised Budget	\$20,898,000	\$0

Receipt Supported Capital Improvements Budget Code N/A

	General Fund Budget	
	FY 2017-18	FY 2018-19
Base Budget		
Requirements	\$0	\$0
Receipts	\$0	\$0
Net Appropriation	\$0	\$0
Legislative Changes		
Requirements	\$18,315,300	\$5,200,000
Receipts	\$18,315,300	\$5,200,000
Net Appropriation	\$0	\$0
Revised Budget		
Requirements	\$18,315,300	\$5,200,000
Receipts	\$18,315,300	\$5,200,000
Net Appropriation	\$0	\$0
	General Fund FTE	
Base Budget	0.00	0.00
Legislative Changes	0.00	0.00
Revised Budget	0.00	0.00

Summary of General Fund Appropriations Fiscal Year 2017-18 2017 Legislative Session


Receip	t Supported Capital Improvements									
Budge	t Code N/A		Base Budget		<u>Le</u>	gislative Chang	<u>es</u>		Revised Budget	
Fund				Net			Net			Net
Code	Fund Name	Requirements	Receipts	Appropriation	Requirements	Receipts	Appropriation	Requirements	Receipts	Appropriation
	Department of Natural and Cultural Resources		-	-	-	-	-	-	-	-
	Museum of Art	-	-	-	915,300	915,300	-	915,300	915,300	-
	Wildlife Resources Commission		-	-	-	-	-	-	-	-
	Land Acquisition		-	-	7,000,000	7,000,000	-	7,000,000	7,000,000	-
	Infrastructure Repair/Renovation		-	-	1,500,000	1,500,000	-	1,500,000	1,500,000	-
	Setzer Hatchery Building Replacement		-	-	750,000	750,000	-	750,000	750,000	-
	Boating Access		-	-	900,000	900,000	-	900,000	900,000	-
	Setzer Hatchery Raceways Replacement		-	-	4,500,000	4,500,000	-	4,500,000	4,500,000	-
	Burnsville Depot		-	-	500,000	500,000	-	500,000	500,000	-
	Butner Lab & Storage Building		-	-	500,000	500,000	-	500,000	500,000	-
	Bolivia Depot		-	-	750,000	750,000	-	750,000	750,000	-
	New Shooting Ranges		-	-	1,000,000	1,000,000	-	1,000,000	1,000,000	-
		-	-	-			-	-	-	-
Undes	gnated Items	-	-	-			-	-	-	-
		-	-	-			-	-	-	-
							-			
Total		\$0	\$0	\$0	\$18,315,300	\$18,315,300	\$0	\$18,315,300	\$18,315,300	\$0

Summary of General Fund Appropriations Fiscal Year 2018-19 2017 Legislative Session

Receip	ot Supported Capital Improvements									
Budge	t Code N/A		Base Budget		<u>Lec</u>	islative Chang	<u>es</u>		Revised Budget	
Fund				Net			Net			Net
Code	Fund Name	Requirements	Receipts	Appropriation	Requirements	Receipts	Appropriation	Requirements	Receipts	Appropriation
	Wildlife Resources Commission		-	-	-	-	-	-	-	-
	Land Acquisition		-	-	3,000,000	3,000,000	-	3,000,000	3,000,000	-
	Boating Access		-	-	900,000	900,000	-	900,000	900,000	-
	Outer Banks Education Center Air Handlers		-	-	300,000	300,000	-	300,000	300,000	-
	New Shooting Ranges		-	-	1,000,000	1,000,000	-	1,000,000	1,000,000	-
			-	-	-	-	-	-	-	-
			-	-	-	-	-	•	-	-
			-	-	-	-	-	-	-	-
			-	-	-	-	-	-	-	-
			-	-	-	-	-	-	-	-
			-	-	-	-	-	-	-	-
			-	-	-	-	-	•	-	-
		-	-	-			-	-	-	-
Undes	ignated Items	-	-	-			-	-	-	-
		-	-	-			-	-	-	-
							-			
Total		\$0	\$0	\$0	\$5,200,000	\$5,200,000	\$0	\$5,200,000	\$5,200,000	\$0



Information Technology Section N



Department of Information Technology Budget Code 14660

	General Fund Budget	
	FY 2017-18	FY 2018-19
Base Budget		
Requirements	\$51,279,650	\$51,279,650
Receipts	\$0	\$0
Net Appropriation	\$51,279,650	\$51,279,650
Legislative Changes		
Requirements	\$235,930	\$382,194
Receipts	\$0	\$0
Net Appropriation	\$235,930	\$382,194
Revised Budget		
Requirements	\$51,515,580	\$51,661,844
Receipts	\$0	\$0
Net Appropriation	\$51,515,580	\$51,661,844
	General Fund FTE	
Base Budget	99.75	99.75
Legislative Changes	(5.50)	(5.50)
Revised Budget	94.25	94.25

Summary of General Fund Appropriations Fiscal Year 2017-18 2017 Legislative Session

Depar	tment of Information Technology									
Budge	et Code 14660		Base Budget		<u>Leg</u>	islative Chang	<u>ies</u>		Revised Budget	
Fund				Net			Net			Net
Code	Fund Name	Requirements	Receipts	Appropriation	Requirements	Receipts	Appropriation	Requirements	Receipts	Appropriation
1245	Health Information Exchange Network	8,016,651	-	8,016,651	(166,659)	-	(166,659)	7,849,992	-	7,849,992
1705	Criminal Justice Information Network	191,268	-	191,268	-	-	-	191,268	-	191,268
1715	Center for Geographic Information and Analysis	502,348	-	502,348	-	-	-	502,348	-	502,348
1720	Enterprise Security and Risk Management Office	1,013,619	-	1,013,619	(299,201)	-	(299,201)	714,418	-	714,418
1725	Staffing and Strategic Projects	7,831,272	-	7,831,272	68,595	-	68,595	7,899,867	-	7,899,867
1735	First Net	136,935	-	136,935	50,000	-	50,000	186,935	-	186,935
1740	Enterprise Project Management Office	1,497,734	-	1,497,734	250,000	-	250,000	1,747,734	-	1,747,734
1750	IT Strategy and Standards	873,044	-	873,044	-	-	-	873,044	-	873,044
1760	State Portal	391,759	-	391,759	-	-	-	391,759	-	391,759
1775	Process Management	392,451	-	392,451	-	-	-	392,451	-	392,451
1795	Government Data Analytics Center	9,718,836	-	9,718,836	2,097,265	-	2,097,265	11,816,101	-	11,816,101
1990	IT Fund Reserves and Transfers	20,713,733	-	20,713,733	(2,000,000)	-	(2,000,000)	18,713,733	-	18,713,733
		-	-	-			-	-	-	-
Undes	ignated Items	-	-	-			-	-	-	-
N/A	Compensation Reserve	-	-	-	181,084		181,084	181,084	-	181,084
N/A	State Retirement Contributions				33,688		33,688	33,688		33,688
N/A	State Health Plan			-	21,158		21,158	21,158	-	21,158
Total		\$51,279,650	\$0	\$51,279,650	\$235,930	\$0	\$235,930	\$51,515,580	\$0	\$51,515,580

Summary of General Fund Appropriations Fiscal Year 2018-19 2017 Legislative Session

Depar	tment of Information Technology									
Budge	et Code 14660		Base Budget		<u>Lec</u>	islative Chang	<u>ies</u>		Revised Budget	
Fund				Net			Net			Net
Code	Fund Name	Requirements	Receipts	Appropriation	Requirements	Receipts	Appropriation	Requirements	Receipts	Appropriation
1245	Health Information Exchange Network	8,016,651	-	8,016,651	(166,659)	-	(166,659)	7,849,992	-	7,849,992
1705	Criminal Justice Information Network	191,268	-	191,268	-	-	-	191,268	-	191,268
1715	Center for Geographic Information and Analysis	502,348	-	502,348	-	-	-	502,348	-	502,348
1720	Enterprise Security and Risk Management Office	1,013,619	-	1,013,619	(299,201)	-	(299,201)	714,418	-	714,418
1725	Staffing and Strategic Projects	7,831,272	-	7,831,272	68,595	-	68,595	7,899,867	-	7,899,867
1735	First Net	136,935	-	136,935	300,000	-	300,000	436,935	-	436,935
1740	Enterprise Project Management Office	1,497,734	-	1,497,734	241,941	-	241,941	1,739,675	-	1,739,675
1750	IT Strategy and Standards	873,044	-	873,044	-	-	-	873,044	-	873,044
1760	State Portal	391,759	-	391,759	-	-	-	391,759	-	391,759
1775	Process Management	392,451	-	392,451	-	-	-	392,451		392,451
1795	Government Data Analytics Center	9,718,836	-	9,718,836	1,855,324	-	1,855,324	11,574,160		11,574,160
1990	IT Fund Reserves and Transfers	20,713,733	-	20,713,733	(2,000,000)	-	(2,000,000)	18,713,733	-	18,713,733
		-	-	-			-	-	-	-
Undes	signated Items	-	-	-			-	-		-
N/A	Compensation Reserve	-	-	-	181,084		181,084	181,084	-	181,084
N/A	State Retirement Contributions				156,276		156,276	156,276		156,276
N/A	State Health Plan				44,834		44,834	44,834		44,834
Total		\$51,279,650	\$0	\$51,279,650	\$382,194	\$0	\$382,194	\$51,661,844	\$0	\$51,661,844

Summary of General Fund Total Requirements FTE Fiscal Year 2017-18 2017 Legislative Session

Budge	t Code 14660	Base	<u>Legislative</u>	Revised	
Fund Code	Fund Name	Total Requirements	Net Appropriation	Receipts	Total Requirements
1245	Health Information Exchange Network	8.00	-	-	8.00
1705	Criminal Justice Information Network	2.00	-	-	2.00
1715	Center for Geographic Information and Analysis	3.75	-	-	3.75
1720	Enterprise Security and Risk Management Office	5.00	-	=	5.00
1725	Staffing and Strategic Projects	34.00	1.50	=	35.50
1735	First Net	-	=	-	-
1740	Enterprise Project Management Office	9.00	=	-	9.00
1750	IT Strategy and Standards	6.00	-	=	6.00
1760	State Portal	2.00	=	-	2.00
1775	Process Management	2.00	=	-	2.00
1795	Government Data Analytics Center	28.00	-	=	28.00
1990	IT Fund Reserves and Transfers	-	-	-	-
	Department Wide				
N/A	Vacant Position Eliminations		(7.00)		
Total F	TE	99.75	(5.50)	-	94.25

Summary of General Fund Total Requirements FTE Fiscal Year 2018-19 2017 Legislative Session

Depart	ment of Information Technology					
Budge	t Code 14660	Base	<u>Legislative</u>	Legislative Changes		
Fund Code	Fund Name	Total Requirements	Net Appropriation	Receipts	Total Requirements	
1245	Health Information Exchange Network	8.00	-	=	8.00	
1705	Criminal Justice Information Network	2.00	-	-	2.00	
1715	Center for Geographic Information and Analysis	3.75	-	=	3.75	
1720	Enterprise Security and Risk Management Office	5.00	-	-	5.00	
1725	Staffing and Strategic Projects	34.00	1.50	-	35.50	
1735	First Net	-	-	-	-	
1740	Enterprise Project Management Office	9.00	-	-	9.00	
1750	IT Strategy and Standards	6.00	-	-	6.00	
1760	State Portal	2.00	-	-	2.00	
1775	Process Management	2.00	-	-	2.00	
1795	Government Data Analytics Center	28.00	-	-	28.00	
1990	IT Fund Reserves and Transfers	-	-	-	-	
	Department Wide					
N/A	Vacant Position Eliminations		(7.00)	•		
Total F	TE	99.75	(5.50)	-	94.25	

Information Technology

GENERAL FUND

	FY 17-18 \$51,279,650		FY 18-19 \$51,279,650	
Legislative Changes				
Reserve for Salaries and Benefits				
1 Compensation Increase Reserve Fund Code: N/A	\$181,084	R	\$181,084	R
Provides funding for a salary increase equal to the greater of 1.5% of an employee's base salary or \$750. Total revised net appropriations for State and local employee salaries are \$12 billion in FY 2017-18 and \$12.2 billion in FY 2018-19.				
2 State Retirement Contributions Fund Code: N/A	\$33,688	R	\$156,276	R
Increases the State's contribution for members of the Teachers' and State Employees' Retirement System (TSERS) to fund the actuarially determined contribution and increased retiree medical premiums supported by the General Fund for the 2017-19 fiscal biennium. The revised net General Fund appropriation for TSERS statewide is \$1.7 billion in FY 2017-18 and \$1.8 billion in FY 2018-19, an increase of \$33.5 million for FY 2017-18 and \$169.6 million for FY 2018-19.				
3 State Health Plan Fund Code: N/A	\$21,158	R	\$44,834	R
Provides additional funding to continue health benefit coverage for enrolled active employees supported by the General Fund for the				

2017-19 fiscal biennium. The revised net General Fund

2017-18 and \$110.7 million for FY 2018-19.

appropriation for enrolled active employees statewide is \$1.5 billion in FY 2017-18 and FY 2018-19, an increase of \$52.2 million for FY

Senate Committee on Appropriations/Base Budget	FY 17-18		FY 18-19	
Department wide				
4 Vacant Positions	(\$791,941)	R	(\$791,941)	R
Fund Code: Department wide	-7.00		-7.00	
Eliminates the following 7 positions that have been vacant for more than 260 days:	-1.00		-7.00	
60090522 IT Executive I (1 FTE) 65011709 Applications Systems Analyst (1 FTE) 60087391 IT Enterprise Planning Analyst (1 FTE) 65020673 IT Enterprise Planning Analyst (1 FTE) 65011710 IT Business Systems Analyst (1 FTE) 65025075 Privacy and Security Officer (1 FTE) 65019452 IT Architect (1 FTE)				
Enterprise Project Management Office				
5 Operations and Maintenance Fund Code: 1740	\$241,941 \$8,059	R NR	\$241,941	R
Provides funds for the ongoing operations and maintenance of the project management system Touchdown. The revised net appropriation for this fund is \$1,263,619 for FY 2017-18 and \$1,255,560 for FY 2018-19.				
First Net				
6 First Net Federal Grant Replacement Fund Code: 1735	\$50,000	R	\$300,000	R
Provides funds to replace the expiring federal grant for First Net. The funds will continue the work to provide a wireless broadband network for public safety officials. The revised net appropriation for this fund code is \$186,935 for FY 2017-18 and \$436,935 for FY 2018-19.				
Government Data Analytics Center				
7 Enterprise Data Management Fund Code: 1795	\$241,941	NR		
Provides support for additional consulting services for developing a comprehensive strategy and implementation plan for Enterprise Data Management (EDM) within the Government Data Analytics Center (GDAC). The revised net appropriation for GDAC is \$11,960,777 for FY 2017-18 and \$11,718,836 for FY 2018-19.				

Senate Committee on Appropriations/Base Budget	FY 17-18		FY 18-19	
8 Budget Transfer Fund Code: 1795	\$2,000,000	R	\$2,000,000	R
Transfers \$2 million from fund code 1990 IT Fund Reserves and Transfers to fund code 1795 Government Data Analytics Center. The revised net appropriation for GDAC is \$11,960,777 for FY 2017-18 and \$11,718,836 for FY 2018-19.				
Reserves and Transfers				
9 Budget Transfer Fund Code: 1990	(\$2,000,000)	R	(\$2,000,000)	R
Transfers \$2 million to fund code 1795 Government Data Analytics Center. The revised net appropriation for this fund code is \$18,713,733 in both years of the biennium.				
Staffing and Strategic Projects				
10 Broadband Infrastructure Office Fund Code: 1725	\$250,000	R	\$250,000	R
Provides funds to support the Broadband Infrastructure Office. The Department of Information Technology will use a portion of the funds to restore a 0.5 FTE IT Manager position to the office and hire 1 FTE as an Industrial Development Representative. The revised net appropriation for this fund code is \$8,081,727 in both years of the biennium.	1.50		1.50	
	(\$14,070)	R	\$382,194	R
Total Legislative Changes	\$250,000	NR	Ψ302,134	
Total Position Changes	-5.50		-5.50	
Total Budget Adjustments	\$51,515,580	ı	\$51,661,844	

Information Technology Reserve Fund

	FY 2	017-18	FY 20	18-19		
Beginning Unreserved Fund Balance	\$23,4	14,388	\$18,95	6,329		
Recommended Budget						
Requirements	\$20,7	24,463	\$20,72	\$20,724,463		
Receipts	\$20,7	24,463	\$20,72	\$20,724,463		
Positions		25.50	2	25.50		
Legislative Changes						
Requirements:						
Background Checks	\$0	R	\$0	R		
Provides \$200,000 to perform background checks on	\$200,000	NR	\$0	NR		
employees transitioned into DIT and other employees.	0.00		0.00			
Consulting Services	\$0	R	\$0	R		
Provides \$258,059 to fund additional consulting services support for developing a comprehensive strategy and implementation plan for Enterprise Data Management (EDM) within GDAC.	\$258,059	NR	\$0	NR		
	0.00		0.00			
Government Transparency Initiative	\$0	R	\$0	R		
Provides \$2,000,000 of the fund balance to support	\$2,000,000	NR	\$0	NR		
the full implementation of the government transparency initiative created by Section 7.17 of S.L. 2015-241.	0.00		0.00			
Subtotal Legislative Changes	\$0	R	\$0	R		
	\$2,458,059	NR	\$0	NR		
	0.00		0.00			
Receipts:						
Budget Transfer	(\$2,000,000)	R	(\$2,000,000)	R		
Adjusts receipts to accurately reflect changes made to fund code 1990 IT Fund Reserves and Transfers.	\$0	NR	\$0	NR		

Budget Code:

24667

	FY 2017-18	FY 2018-19
Subtotal Legislative Changes	(\$2,000,000) R	(\$2,000,000) R
	\$0 NR	\$0 NR
Revised Total Requirements	\$23,182,522	\$20,724,463
Revised Total Receipts	\$18,724,463	\$18,724,463
Change in Fund Balance	(\$4,458,059)	(\$2,000,000)
Total Positions	25.50	25.50
Ending Unreserved Fund Balance	\$18,956,329	\$16,956,329